Note: This document has been translated from the Japanese original for reference purposes only. In the event of any discrepancy between this translated document and the Japanese original, the original shall prevail.

[Cover]

[Document title]	Annual Securities Report
[Clause of stipulation]	Article 24, paragraph 1 of the Financial Instruments and Exchange Act
[Place of filing]	Director-General of the Kanto Local Finance Bureau
[Filing date]	June 29, 2023
[Fiscal year]	21st term (from April 1, 2022 to March 31, 2023)
[Company name]	Takara Bio Inc.
[Company name in English]	Takara Bio Inc.
[Title and name of representative]	Koichi Nakao, President and CEO
[Address of registered headquarters]	7-4-38, Nojihigashi, Kusatsu-shi, Shiga
[Telephone number]	+81-77-565-6978
[Name of contact person]	Takuya Kakemi, Executive Officer, in charge of PR & IR Department
[Nearest place of contact]	7-4-38, Nojihigashi, Kusatsu-shi, Shiga
[Telephone number]	+81-77-565-6978
[Name of contact person]	Takuya Kakemi, Executive Officer, in charge of PR & IR Department
[Place for public inspection]	Tokyo Stock Exchange, Inc. (2-1 Nihombashi Kabutocho, Chuo-ku, Tokyo)

Part I. Company information

I. Overview of the Company

1. Trends in selected financial data

(1) Summary of consolidated financial data

Term Fiscal year-end		17th term	18th term	19th term	20th term	21st term
		March 2019	March 2020	March 2021	March 2022	March 2023
Net sales	(Millions of yen)	35,841	34,565	46,086	67,699	78,142
Ordinary profit	(Millions of yen)	5,665	6,347	14,159	28,459	20,682
Profit attributable to owners of parent	(Millions of yen)	3,657	3,819	9,547	19,849	16,012
Comprehensive income	(Millions of yen)	2,705	3,216	8,674	23,689	20,363
Net assets	(Millions of yen)	64,095	66,591	74,302	96,064	112,454
Total assets	(Millions of yen)	71,040	75,009	89,750	115,712	129,202
Net assets per share	(Yen)	531.57	552.23	616.05	796.18	931.93
Earnings per share	(Yen)	30.38	31.72	79.29	164.84	132.97
Diluted earnings per share	(Yen)	_	_	_	_	_
Shareholders' equity ratio	(%)	90.1	88.7	82.7	82.9	86.9
Return on equity (ROE)	(%)	5.81	5.85	13.57	23.35	15.39
Price-earnings ratio (PER)	(Multiple)	84.51	70.33	37.43	13.59	13.03
Net cash from (used in) operating activities	(Millions of yen)	5,783	6,339	13,943	6,985	36,897
Net cash from (used in) investing activities	(Millions of yen)	(5,576)	(212)	(3,778)	(7,071)	(6,693)
Net cash from (used in) financing activities	(Millions of yen)	(541)	(946)	(1,103)	(2,070)	(4,119)
Cash and cash equivalents at end of period	(Millions of yen)	9,464	14,462	23,308	22,160	49,058
Number of employees	(Persons)	1,435	1,485	1,539	1,666	1,793

Notes: 1. The Group aims to secure a competitive advantage by focusing on the Reagents and Instruments business and the CDMO (Contract Development and Manufacturing Organization) business to support the development and manufacture of regenerative medicine/gene and cell therapy, etc. For this reason, a large amount of research and development investment has been made in relation to net sales. The percentages of research and development expenses in relation to net sales for the 17th through 21st terms are 12.1%, 11.2%, 12.0%, 9.0%, and 11.0%.

2. Information on diluted earnings per share is omitted owing to an absence of dilutive shares.

	(2)	Financial	data	on	the	reporting	company
--	-----	-----------	------	----	-----	-----------	---------

Term		17th term	18th term	19th term	20th term	21st term
Fiscal year-end		March 2019	March 2020	March 2021	March 2022	March 2023
Net sales	(Millions of yen)	21,740	21,984	33,885	50,398	57,280
Ordinary profit	(Millions of yen)	3,690	4,008	11,495	25,063	17,444
Profit	(Millions of yen)	2,756	2,623	8,681	18,485	14,313
Share capital	(Millions of yen)	14,965	14,965	14,965	14,965	14,965
Total number of shares issued	(Shares)	120,415,600	120,415,600	120,415,600	120,415,600	120,415,600
Net assets	(Millions of yen)	60,146	61,927	69,645	86,204	96,544
Total assets	(Millions of yen)	64,693	68,045	81,124	101,386	108,607
Net assets per share	(Yen)	499.49	514.28	578.38	715.89	801.76
Dividends per share (Interim dividends per share)	(Yen)	7.00 [–]	8.00 [-]	16.00 [-]	33.00 [-]	42.00 [-]
Earnings per share	(Yen)	22.89	21.79	72.10	153.51	118.87
Diluted earnings per share	(Yen)	_	_	_	_	
Shareholders' equity ratio	(%)	93.0	91.0	85.9	85.0	88.9
Return on equity (ROE)	(%)	4.67	4.30	13.20	23.72	15.66
Price-earnings ratio (PER)	(Multiple)	112.15	102.40	41.17	14.60	14.58
Dividend payout ratio	(%)	30.6	36.7	22.2	21.5	35.3
Number of employees	(Persons)	480	517	570	669	769
Total shareholder return	(%)	126.7	110.5	147.6	113.4	90.5
(Comparative indicator: Dividend-included TOPIX)	(%)	[95.0]	[85.9]	[122.1]	[124.6]	[131.8]
Highest share price	(Yen)	3,210	2,826	3,535	3,350	2,336
Lowest share price	(Yen)	2,006	1,481	2,070	2,146	1,651

Notes: 1. The Company aims to secure a competitive advantage by focusing on the Reagents and Instruments business and the CDMO business to support the development and manufacture of regenerative medicine/gene and cell therapy etc. For this reason, a large amount of research and development investment has been made in relation to net sales. The percentages of research and development expenses in relation to net sales for the 17th through 21st terms are 12.2%, 10.8%, 11.1%, 9.0% and 10.8%.

2. Information on diluted earnings per share is omitted owing to an absence of dilutive shares.

3. The highest share price and lowest share price have been those on the Tokyo Stock Exchange (Prime Market) since April 4, 2022 and were those on the Tokyo Stock Exchange (First Section) previously.

2. Company history

Based on a resolution to approve a plan to split off the business of the biotechnology division in an extraordinary general meeting of shareholders of Takara Shuzo, Co., Ltd. (currently Takara Holdings Inc.; hereinafter referred to as "Takara Holdings") held on February 15, 2002, the Company was established on April 1, 2002, as a wholly-owned subsidiary of Takara Holdings, assuming its biotechnology business by means of a company split (*butteki-bunkatsu*) in order to fully take advantage of the characteristics of the biotechnology business and provide a business environment for increasing growth ability and competitiveness.

Therefore, matters related to before the establishment of the Company contained within this document are related to the sales of the biotechnology division of Takara Shuzo, Co., Ltd.

(1) History of the biotechnology division of Takara Shuzo, Co., Ltd.

Date	Event					
Jan. 1970	Completed construction of the Central Research Laboratories in Otsu City, Shiga.					
Oct. 1973	Commenced the AgriBio business. Out-licensed and commercialized technology for artificial cultivation of bunashimeji mushrooms.					
Oct. 1979	Launched the first domestically produced restriction enzymes and commenced the Genetic Engineering Research Reagents business (the present Reagents business).					
June 1988	Acquired exclusive distribution rights in Japan for a gene amplification system using PCR technology.					
Jan. 1990	Commenced operation of the research reagent manufacturing and contracted research facility in Kusatsu City, Shiga (currently Kusatsu Office of the Company).					
Aug. 1993	Established Takara Biotechnology (Dalian) Co., Ltd. in China to manufacture biotechnology products in Dalian, China.					
Mar. 1995	Established Takara Biomedical Europe S.A. (currently Takara Bio Europe S.A.S.) as a subsidiary for selling biotechnology research reagents in Gennevilliers, France.					
May 1995	Developed the RetroNectin Method. Commenced Gene Therapy business.					
Oct. 1995	Established Bohan Biomedical Inc. (currently Takara Korea Biomedical Inc.) as a subsidiary selling biotechnology research reagents in Seoul, Korea.					
July 2000	Established DRAGON GENOMICS Co., LTD. as a subsidiary conducting genome sequence analysis in Yokkaichi City, Mie.					
July 2001	Established Mizuho Norin Co., Ltd. as a subsidiary producing and selling mushrooms in Mizuho Town (currently Kyotamba Town), Kyoto.					

(2) History of Takara Bio

Date	Event
Apr. 2002	Established the Company in Otsu City, Shiga, to assume the biotechnology business from Takara Shuzo Co., Ltd. by a company split (<i>butteki-bunkatsu</i>) for the purpose of the manufacture and sale of biotechnology research products, contracted research services, the manufacture and sale of the AgriBio products and the development of gene therapy and cell therapy.
Oct. 2002	Executed an absorption-type merger with a wholly-owned subsidiary, DRAGON GENOMICS Co., LTD.
Jan. 2004	Established Takara Mirus Bio, Inc. (changed trade name to Takara Bio USA, Inc.) as a subsidiary selling research reagents, etc. in Madison, U.S.
Jan. 2004	Established Takara Biomedical Technology (Beijing) Co., Ltd. as a subsidiary conducting R&D and the commercialization of gene therapy and cell therapy in Beijing, China.
Dec. 2004	Listed on the TSE Mothers Index.
July 2005	Established Takara Bio USA Holdings Inc. as a subsidiary performing subsidiary management in the U.S. at Mountain View, U.S.
Sept. 2005	Acquired all shares of Clontech Laboratories, Inc., which manufactures and sells research reagents in Mountain View, U.S., through Takara Bio USA Holdings Inc., making it a wholly-owned subsidiary.
Jan. 2007	Established KINOKO CENTER KIN INC. in Okinawa for the production and sale of mushrooms in Kin Town, Okinawa.
Dec. 2007	Executed an absorption-type merger of Takara Bio USA, Inc. with Clontech Laboratories, Inc. as the surviving company.
May 2011	Established DSS Takara Bio India Private Limited as a subsidiary selling research reagents in New Delhi, India.

Date	Event
Aug. 2014	Acquired all shares of Cellectis AB manufacturing and selling stem cell products in Gothenburg, Sweden, making it a subsidiary.
Sept. 2014	Cellectis AB changed trade name to Takara Bio Europe AB.
Oct. 2014	Began operation of the Center for Gene and Cell Processing (Kusatsu City, Shiga), and commenced full- scale operation of the CDMO (Contract Development and Manufacturing Organization) business developing and manufacturing regenerative medicine products, etc.
Aug. 2015	New head office completed in Kusatsu City, Shiga, and head office functions relocated.
Nov. 2015	All shares of Takara Bio Europe AB used as contribution in kind for Takara Bio Europe S.A.S. to change to indirect ownership.
Mar. 2016	Changed listing from Tokyo Stock Exchange Mothers to the First Section of the Tokyo Stock Exchange.
Apr. 2016	Relocated registered head office location from Otsu City, Shiga to Kusatsu City, Shiga.
Apr. 2016	Clontech Laboratories, Inc. changed trade name to Takara Bio USA, Inc.
Jan. 2017	Acquired all shares of Rubicon Genomics, Inc., which develops, manufactures and sells research reagents in Ann Arbor, U.S., through Takara Bio USA Holdings, Inc., making it a subsidiary.
Feb. 2017	Acquired all shares of WaferGen Bio-systems, Inc., which manufactures and sells research reagents and instruments in Fremont, U.S., through Takara Bio USA Holdings, Inc., making it a subsidiary.
Mar. 2017	Executed an absorption-type merger of Rubicon Genomics, Inc. with Takara Bio USA, Inc. as the surviving company.
May 2017	Executed an absorption-type merger of WaferGen Bio-systems, Inc. with Takara Bio USA, Inc. as the surviving company.
Jan. 2019	Transferred the business related to functional foods to SHIONOGI HEALTHCARE CO., LTD. by means of a company split (absorption-type split).
Mar. 2019	Transferred the business related to mushrooms to Yukiguni Maitake Co., Ltd. As a result, Mizuho Norin Co., Ltd. and KINOKO CENTER KIN INC. fell outside the scope of consolidation. Ended the AgriBio business.
Jan. 2020	Constructed Center for Gene and Cell Processing II and began full-scale operation in responding to the expansion of CDMO business, preparation for the launch of in-house gene therapy project and the expansion of research and development.
Oct. 2020	Obtained approval to manufacture and sell Takara SARS-CoV-2 Direct PCR kit, an in vitro diagnostic, and launched it in November in Japan.
Jan. 2021	Established Takara Bio UK Ltd. as a subsidiary selling research reagents and instruments in London, UK.
Aug. 2021	Relocated the head office of Takara Bio USA, Inc. from Mountain View, U.S. to San Jose, U.S.
Apr. 2022	Transferred from the First Section to the Prime Market of the Tokyo Stock Exchange owing to the revision of the market segments of the exchange.
Dec. 2022	Executed an absorption-type merger of Takara Bio Europe AB with Takara Bio Europe S.A.S. as the surviving company.

3. Description of business

The Group is made up of the Company's parent company, the Company and the Company's eight group companies (subsidiaries) (hereinafter referred to as the "Group" including the Company), and conducts businesses in Reagents, Instruments, CDMO and Gene Therapy. The businesses of the Group and the positioning of each company within the relevant businesses are as follows.

Information is shown by business owing to segment information not being shown.

- (1) Current business details
 - (i) Reagents, Instruments and CDMO

The Group's main customers are universities, public research institutes, enterprises and testing companies using biotechnology to conduct research, product development and testing businesses. The Group provides finished goods, merchandise and services to such customers via distributors or directly to customers. When doing so, it conducts sales promotions such as distributing technical documents as printed material or publishing them on the Company's website, increasing added value and differentiating from competitors.

1) The Group's business areas

The Group uses genetic engineering and cell engineering as fundamental technologies to focus on providing a wide range of products, merchandise, and services spanning from the areas of research support that supports fundamental research of universities, public research institutes and enterprises to industrial application support that supports the industrial activities of enterprises, etc.

Research and development using biotechnology is based on clarifying life phenomena on a genetic and cellular level. The Group has cultivated genetic engineering and cell engineering technologies, such as PCR/real-time PCR, cloning, gene/protein expression, gene delivery, vector systems, next-generation sequencing, genome editing and stem cells as technologies for analyzing genes and cells. Using these technologies as a foundation, the Group is expanding its products and services to include DNA/RNA analysis products and bulk/custom production of enzymes, etc. in the area of molecular biology, and products related to stem cells (ES/iPS cells, etc.) and single cell analysis in the area of cellular biology. Furthermore, the Group is operating a CDMO (Contract Development and Manufacturing Organization) business conducting contract manufacturing of regenerative medicine products, etc., compliant with GCTP/GMP^(Note) and contract services as a research and development partner in order to expand business, we are utilizing technology and knowhow cultivated in development of research reagents, in clinical development of gene therapy and cell therapy to be contracted for genetic analysis and testing and contracted for services related to regenerative medicine products.

- Note: GCTP (Good Gene, Cellular and Tissue-based Products Manufacturing Practice) is a standard for manufacturing management and quality management of regenerative medicine products, and GMP (Good Manufacturing Practice) is a standard for manufacturing management and quality management of pharmaceuticals and quasi-pharmaceutical products.
- 2) Reagents

In research using biotechnology, it is necessary to use many types of reagents according to the objective, stage and target substance. The Company has proceeded to develop new technologies and new products closely following the advancements in genetic engineering as a major manufacturer of genetic engineering research reagents since the launch of the first domestically produced restriction enzymes in 1979.

The Company acquired US-based Clontech Laboratories, Inc. (currently Takara Bio USA, Inc.) in September 2005, which added Clontech® products centered on the area of cellular and molecular biology to the Group's product lineup of research reagents. Furthermore, the Company acquired Sweden-based Cellectis AB (currently Takara Bio Europe S.A.S) in August 2014, adding Cellartis® products centered on the area of stem cells, and acquired US-based Rubicon Genomics, Inc. (later merged into Takara Bio USA, Inc.) in January 2017, strengthening the lineup of products in the area of ultra-low input nucleic acid sample analysis.

In addition, the Company began sales of in vitro diagnostics using PCR technology from November 2020.

3) Instruments

Scientific instruments also require knowledge of biotechnology, and are often developed and sold as systems in combination with reagents as consumables for the instruments, and are an area where the Group can obtain synergies.

The Group's business in this area began with the commencement of import and sale of a gene amplifier called a thermal cycler, which is essential for the PCR method, from the United States in 1988. Since then, the Company has endeavored to expand business by developing PCR instruments and real-time PCR instruments incorporating the Company's unique experimentation know-how.

Furthermore, the Company acquired US-based WaferGen Bio-systems, Inc. (later merged into Takara Bio USA, Inc.) in 2017, which has proprietary technology in the area of single-cell analysis, strengthening the ability to manufacture and sell scientific instruments.

4) CDMO

The Company provides paid services for universities, public research institutes and pharmaceutical companies, etc. based on contracts for research and development and manufacture. In particular, the Company is focusing on CDMO contract services for processes from manufacturing method development to manufacture for products for regenerative medicine/gene and cell therapy, etc. with which pharmaceutical companies and others proceed.

a) Contract services related to genetic analysis and testing

In this business, rather than being limited to simple gene sequencing analysis, the Company is participating in large-scale genome analysis projects utilizing next-generation sequence analysis and providing genetic functional analysis services. Furthermore, the Company provides advanced genetic testing services by applying gene analysis technology cultivated through fundamental research support. In addition, under a reliability assurance system, the Company conducts numerous types of nucleotide sequence analysis used in pharmaceutical applications, etc. by pharmaceutical companies, etc. and genome tests of cancer patient's specimens based on requests from medical institutions.

b) Contract services related to regenerative medicine products

Utilizing the technology and know-how cultivated in clinical development of gene therapy, the Company holds the facilities and system necessary for development and manufacture support contract services related to regenerative medicine/gene and cell therapy, etc. by pharmaceutical companies and others. In this business, the Company performs contract manufacturing, development of manufacturing processes, pilot manufacturing, development of quality control testing methods, and bioassay services in compliance with GCTP/GMP such as for gene delivery vectors, vaccines, and cells, etc. used in regenerative medicine/gene and cell therapy.

(ii) Gene Therapy business

The Company is engaged in maximizing the value of fundamental biologics development technologies developed by the Company in an applied area of its core technologies of gene engineering technology and cell engineering technology.

1) The current state of gene therapy

In the past, pharmaceuticals were centered on low-molecular compounds manufactured using chemical synthesis, but with the advancements in biotechnology in recent years, biopharmaceuticals with a main component of antibodies or recombinant protein, etc., have emerged. Furthermore, owing to advances in new technologies such as stem cells and virus vectors, regenerative medicine/gene and cell therapy, etc. using cells and genes as products have been gaining attention as new modalities (means of therapy). Gene therapy is a method for treating patients by administering therapeutic genes or cells embedded with these genes to the human body. As a result of progress in development centered on U.S. and European pharmaceutical companies, there has recently been a succession of launches to market, and competition between bio-ventures and pharmaceutical companies, etc. is intensifying.

2) Commercialization of fundamental biologics development technologies

In addition to the development, manufacture and sale of RetroNectin[®] used to manufacture genetically engineered T-cells (a sort of gene therapy product) and ancillary materials used to manufacture mRNA vaccine, such as RNA polymerase, the Company is working on developing next-generation CAR gene

therapy technology (JAK/STAT technology) with a longtime antitumor effect and viral vector CereAAVTM for brain-tropic in vivo gene therapy and is proceeding with commercializing those technologies.

3) Clinical development projects

We are progressing with the clinical development of NY-ESO-1 \cdot siTCR[®] gene therapy product (code: TBI-1301), which is a genetically engineered T-cell therapy utilizing the siTCR technology developed by the Company.

(iii) Other

The Company is proceeding with the out-licensing of the patents and know-how it possesses.

- (2) Positioning of each company in the Group
 - (i) Reagents, Instruments and CDMO

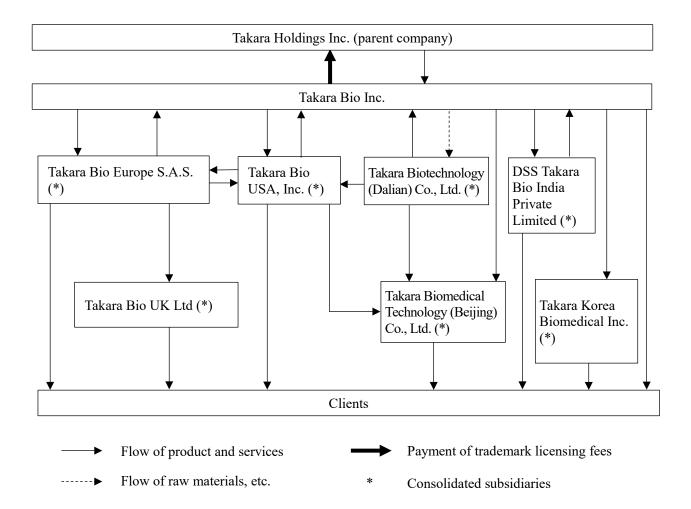
The Company performs development, manufacturing and sale of reagents and instruments as well as CDMO contract services. In China, Takara Biotechnology (Dalian) Co., Ltd. performs development and manufacturing of reagents along with contracted services, and Takara Biomedical Technology (Beijing) Co., Ltd. performs sales of reagents and instruments. In Europe, Takara Bio Europe S.A.S. performs the manufacture and sale of reagents and the sale of instrument and contract services for CDMO, and Takara Bio UK Ltd. performs the sale of reagents and instruments. Takara Korea Biomedical Inc. performs sales of reagents and instruments in South Korea. Takara Bio USA, Inc. performs development and manufacturing of reagents and instruments in the United States as well as sales worldwide. DSS Takara Bio India Private Limited performs manufacturing and sales of reagents in India.

(ii) Gene Therapy business

The Company is proceeding with the development of fundamental biologics development technologies related to regenerative medicine/gene and cell therapy, etc. and with the clinical development of NY-ESO-1 • siTCR[®] gene therapy product developed by the Company. In addition it is working on the development, manufacture and sale of ancillary materials.

(3) Group business structure chart

The status of the above Group is outlined in the following group business structure chart indicating the relationships between the Company and major subsidiaries.



Takara Holdings Inc. (Prime Market, TSE) is the parent company, which holds 60.93% of voting rights in the Company as of March 31, 2023. There are transactions between the Company, Takara Holdings, and Takara Holdings' group companies (Takara Holdings' subsidiaries and affiliates). The position of the Company in the Takara Holdings Group and the principal transactions between the companies in the Takara Holdings Group and the Company are as follows.

(i) Positioning of the Company within the Takara Holdings Group

The Takara Holdings Group consists of Takara Holdings, which is a pure holding company, and its 63 group companies (61 subsidiaries and two affiliates). Within the Takara Holdings Group, the Company is positioned as an operating subsidiary specializing in biotechnology, and conducts biotechnology business along with the Company's eight group companies (subsidiaries).

(ii) Transactions with the Takara Holdings Group

The Company has real estate lease transactions primarily related to sales sites, transactions related to use of trademark rights, and transactions related to the outsourcing of computer-related services, etc., with the Takara Holdings Group. Details are stated in "II. Overview of business, 3. Business risks, (5) The Company's parent company."

4. Overview of subsidiaries and other affiliates

Name	Address	Share capital or investments in capital	Principal contents of business	Ratio of voting rights holding (%)	Relationship
Parent company Takara Holdings Inc. (Note 2)	Shimogyo-ku, Kyoto		Pure holding company	60.93 held	Two officers concurrently serving (two officers of the Company) The Company pays trademark licensing fees The Company entrusts computer- related operations and leases information-related equipment
Consolidated subsidiaries					
Takara Bio Europe S.A.S. (Note 5)	Saint-Germain- en-Laye, France	EUR 891,000	Manufacture and sale of reagents, sale of instruments, and contract services	100.00	Four officers concurrently serving (one officer and three employees of the Company) Purchase of products from the Company Delivery of products to the Company
Takara Bio UK Ltd. (Note 4)	London, United Kingdom	GBP 100,000	Sale of reagents and instruments	100.00 [100.00]	
Takara Biotechnology (Dalian) Co., Ltd. (Note 3)	Dalian, Liaoning Province, China	JPY 2,350 million	Development, manufacture and sale of reagents, contract business	100.00	Ten officers concurrently serving (three officers, two executive officers, and five employees of the Company) Delivery of products to the Company Purchase of raw materials, etc. from the Company
Takara Biomedical Technology (Beijing) Co., Ltd. (Notes 3 and 6)	Beijing, China		Sale of reagents and instruments	100.00	Ten officers concurrently serving (two officers, one executive officer, and seven employees of the Company) Purchase of products from the Company
Takara Korea Biomedical Inc.	Seoul, South Korea		Sale of reagents and instruments	100.00	Five officers concurrently serving (one officer, two executive officers, and two employees of the Company) Purchase of products from the Company
DSS Takara Bio India Private Limited (Note 4)	New Delhi, India	INR 110 million	Manufacture and sale of reagents	51.00 [1.00]	Three officers concurrently serving (one officer and two employees of the Company) Delivery of products to the Company Purchase of products from the Company
Takara Bio USA Holdings Inc. (Note 3)	San Jose, U.S.	USD 70,857,000	Management of subsidiaries	100.00	Five officers concurrently serving (three officers, one executive officer, and one employee of the Company)
Takara Bio USA, Inc. (Notes 3, 4 and 6)	San Jose, U.S.	USD 83,000	Development, manufacture, and sale of reagents and instruments	100.00 [100.00]	Five officers concurrently serving (three officers, one executive officer, and one employee of the Company) Delivery of products to the Company Purchase of products from the Company

- Notes: 1. The principal businesses of each group company are shown in the "Principal contents of business" column because the Group has a single segment.
 - 2. This company files its Annual Securities Report.
 - 3. These companies are classified as "Specified Subsidiaries" under the Financial Instruments and Exchange Act of Japan.
 - 4. The figures in brackets in the "Ratio of voting rights holding" column are the indirect holding ratio included in the figures outside the brackets.
 - 5. This company executed an absorption-type merger of Takara Bio Europe AB with Takara Bio Europe S.A.S. as the surviving company, in December 2022.
 - 6. The percentage of net sales (excluding internal sales between consolidated companies) exceeds 10% of consolidated net sales.

		(Millions of yen)
	Takara Biomedical Technology (Beijing) Co., Ltd.	Takara Bio USA, Inc.
(1) Net sales	10,797	17,462
(2) Ordinary profit	1,751	2,968
(3) Profit	1,312	2,444
(4) Net assets	3,800	32,625
(5) Total assets	5,439	34,634

Key profit and loss information

5. Information about employees

(1) Consolidated companies

As of March 31, 2023

Number of employees	1,793	
, _,		

Notes: 1. The number of employees is the number of working employees excluding temporary employees and dispatched employees.

2. Information by segment has been omitted because the Group is a single segment.

(2) Information about reporting company

As of March 31, 2023

			118 01 101 0 1, 202 0
Number of employees	Average age	Average years of service	Average annual salary (thousands of yen)
769	40.8	11.1	7,098

Notes: 1. The number of employees is the number of working employees excluding temporary employees and dispatched employees.

2. Average annual salary includes bonuses and surplus wages.

- 3. The average years of service state the total number of years from Takara Shuzo Co., Ltd. (currently Takara Holdings) prior to the company split.
- 4. Information by segment has been omitted because the Company is a single segment.
- 5. The number of employees increased by 100 compared to the end of the previous fiscal year owing to hiring associated with business expansion.

(3) Status of labor union

Employees are members of the TaKaRa Labor Union, and there were 539 members as of March 31, 2023.

There are no notable matters with the labor union.

- (4) Proportion of female employees in managerial positions, rate of taking childcare leave by male employees and differences between female and male employees in wages
 - (i) Reporting company

	Fiscal y					
Proportion of female	Rate of taking childcare leave					
employees in managerial positions (%) (Note 1)	by male employees (%) (Note 2)	y male oyees (%)		Part-timers and fixed-term employees of all employees (Note 5)	Supplementary explanation	
23.0	58.8	78.1	80.5	59.5	The reason for differences between female and male employees in wages is that the proportion of female employees is high in the young-age group.	

Notes: 1. It is a figure calculated pursuant to the provisions of the Act on the Promotion of Women's Active Engagement in Professional Life (Act No. 64 of 2015).

- 2. It is a figure for the rate of taken childcare leave, etc. under Article 71-4, item (i) of the Ordinance for Enforcement of the Act on Childcare Leave, Caregiver Leave, and Other Measures for the Welfare of Workers Caring for Children or Other Family Members (Ordinance of the Ministry of Labor No. 25 of 1991) that is calculated pursuant to the provisions of the Act on Childcare Leave, Caregiver Leave, and Other Measures for the Welfare of Workers Caring for Children or Childcare Icave, Caregiver Leave, and Other Measures for the Welfare of Workers Caring for Children or Other Family Members (Act No. 76 of 1991).
- 3. Wages include basic pay, overtime pay, bonuses, and support for rents and other pay and exclude retirement allowances and commutation allowances, etc.
- 4. Regular employees exclude employees loaned to outside the Company
- 5. Fixed-term employees include contract workers and non-regular employees and exclude dispatched employees.

II. Overview of business

1. Management policy, management environment, issues to address, etc.

The Group's management policy, management environment, issues to address, etc. are as follows.

Please note that matters concerning the future in this article were determined by the Group as of the end of the fiscal year under review.

(1) Management policy

Under the corporate philosophy of "contributing to the health of humankind through the development of revolutionary biotechnologies such as gene therapy," the Group aims to contribute to society and enhance corporate value through the Reagents and Instruments businesses and CDMO business by utilizing the technological foundation of biotechnology.

(2) Management strategy, etc.

In 2020, the Group formulated the "Long-Term Management Plan 2026" and has conducted business according to the Plan. In May 2023, the Group formulated the "Medium-Term Management Plan 2026," which is a specific execution plan for the last three years of the "Long-Term Management Plan 2026."

Overview of Long-Term Management Plan 2026

(1) Positioning and objectives

Under our corporate philosophy of "contributing to the health of humankind through the development of revolutionary biotechnologies such as gene therapy," the Group has a figure aimed in fiscal 2026 to achieve sustainable growth.

(2) Term

Fiscal 2021 to fiscal 2026 (six years)

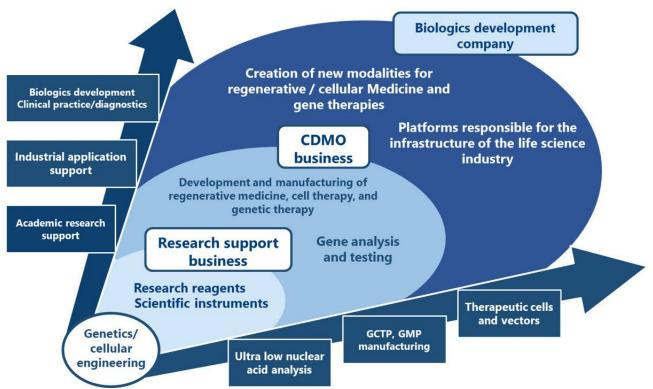
(3) Vision (ideal)

Through the Reagents and Instruments business and the CDMO business, the Group promotes the building of fundamental biologics development technologies and aims to be a biologics development company¹ that continuously creates new modalities.

(4) Quantitative targets for the final year of the plan

Operating profit: ¥10 billion, ROE: 8% or more²

(Reference) Vision of Long-Term Management Plan 2026



- Notes: 1. A company that earns profits by licensing-out newly developed modalities, not a pharmaceutical company which has fully integrated all functions of pharmaceutical R&D, manufacturing, and sales within a company.
 - 2. Quantitative targets are those formulated in fiscal 2021

Overview of Medium-Term Management Plan 2026

(1) Term

Fiscal 2024 to fiscal 2026 (three years)

(2) General policy

Achieve dramatic growth ahead of the quantitative targets of the "Long-Term Management Plan 2026"

(3) Quantitative targets for the final year of the plan

Operating profit: ¥15 billion, ROE: 8% or more

- (4) Business strategy
 - Establish our status as a global platformer responsible for the infrastructure in the life sciences industry
 - Improve the glocal manufacture and marketing system
 - Make the quality control processes more solid and efficient, and strengthen technological capabilities for manufacture
 - · Maximize the value of fundamental biologics development technologies
 - Accelerate the development of new products and services by selecting and concentrating on research and development projects
- (5) Strengthening our management base
 - Realize a rise in ROE through aggressive investment in growing and strengthened areas and appropriate return to shareholders (finance)

- Build a firm basis for growth by deepening connection between the Company and its employees (human resources and organization)
- Balance "realizing a sustainable society" and "sustained growth of the Group" (social value)
- (3) Objective indicators, etc., for determining the state of achievement of management targets

Quantitative targets: Operating profit of ¥15 billion and ROE of 8% or more by fiscal 2026, which is the final year of the plan.

KPI: Net sales of ¥68.1 billion and research and development expenses of ¥9.0 billion in fiscal 2026, which is the final year of the plan.

(4) Management environment

In the environment surrounding the Group, a strong fair wind is blowing towards the life sciences industry in such ways as the importance of biotechnologies having been recognized with the pandemic of COVID-19 as a start and as regenerative medicine/gene and cell therapy being held up as a concentrated investment area in the government basic strategy to result in large-scale budgetary provision.

On the other hand, the number of big enterprises entering the CDMO business, which the Company is actively pursuing, is increasing. Global competition has been intense in the CDMO business. Moreover, society's interest in companies' initiatives to address sustainability such as environmental and social issues are gaining attention, companies need to actively engage in the resolution of not only performance and finance, but also initiatives to resolve social issues.

(5) Priority business and financial issues

Business growth strategy

(1) Reagents business

In the COVID-19 crisis, sales of test-related reagents for the new coronavirus recorded substantial growth. However, in the Medium-Term Management Plan 2026 (hereinafter "New Medium-Term Management Plan"), we do not count sales of the reagents and aim at the growth of the Reagents business from the global and multipolar (glocal) development of reagents for general research.

- Build a glocal marketing/sales strategy that takes regional characteristics into account, in such a way as increasing sales of BtoB custom-made products to aim at an annual growth rate of 7% (on a local currency basis)
- Aim at improving development efficiency by optimizing development themes at our R&D sites in Japan, the U.S. and China that will strengthen development of new products in the application and clinical application areas
- · Create optimization and a synergy effect of the R&D system in Japan, the U.S., and China
- In light of balance of efficiency gains and risk reduction, build a glocal (global and multi-polar) manufacturing system

(2) Instruments business

In addition to accelerating the development of new models of PCR-related systems ready for various tests and single-cell analysis systems, we aim at systematization through the development of dedicated reagents.

- Accelerate the development of new models of single-cell analysis system (ICELL8) (the year 2024)
- Realize systematization through the development of new models of qPCR systems for the test market and that of panel reagents
- Develop qPCR medical instruments for human infection testing and reagents exclusively for them
- Develop single-use devices for on-site testing
- Develop isothermal gene amplification systems

(3) CDMO business

Actively proceed with technological development, human resources training, and capital investment to aim at rapid growth

- (i) Contract services related to regenerative medicine products
- Enhance various modalities and a contract services menu for mass production
- Reduce costs through automation and development of more solid manufacture and quality control processes
- Prepare for construction of the Center for Gene and Cell Processing III (scheduled to start in fiscal 2025 and to be completed in fiscal 2028)
- (ii) Contract services related to genetic analysis and testing
- · Develop techniques for analysis and testing pretreatment by utilizing the liquid biopsy technology
- Develop NGS-related services for clinical application
- · Develop biologics development support services through advanced multiomics analysis

(4) Gene Therapy business

We aim at placing NY-ESO-1 • siTCR[®] gene therapy product (code: TBI-1301) on the market and at increasing added value to our own fundamental biologics development technologies relating to regenerative medicine/gene and cell therapy, etc.

- Push on with preparations to place NY-ESO-1 siTCR[®] gene therapy product on the market
- CD19-JAK/STAT-CAR gene therapy product (code: TBI-2001): acquire data about supremacy over conventional CAR-T
- Acquire data about CereAAVTM on its supremacy over conventional AAV
- Develop the capability to manufacture RetroNectin[®]
- Develop and productize enzymes for mRNA composition, etc. (ancillary materials: raw materials for manufacturing medicine and other products)

Strategy for strengthening the management base

(1) Finance

We will actively make continuous investments in growing and strengthened areas while maintaining financial soundness. Moreover, we will push on with management being conscious of capital costs and market valuation by raising ROE through maintaining appropriate returns to shareholders.

- (i) Research and development, capital investment and return to shareholders
 - Actively utilize sound financial basis and cash on hand (cash and deposits of ¥51.8 billion in the equity ratio of 86.9% at the end of fiscal 2023) as well as operating cash flow of ¥62.0 billion (before deducting research and development expenses) for three years
 - Invest ¥27.0 billion in three years in research and development expenses, which are the motive power of sustained and rapid growth, to carry on with the optimization and strengthening of cooperation among development themes at our sites in Japan, the U.S., and China
 - Plan a capital investment of about ¥46.0 billion, including that in the Center for Gene and Cell Processing III
 - Plan return to shareholders of ¥10.0 billion in total in three years
- (ii) Capital cost
 - In fiscal 2024, which is the first fiscal year of the New Medium-Term Management Plan, ROE is expected to fall temporarily owing to a profit decline and to be below shareholders' equity costs. However, in fiscal 2026, which is the last fiscal year of the Plan, in our plan, ROE will be above shareholders' equity costs.

(2) Human resources and organization

We will strengthen connection between the Company and its employees as well as create a working environment as the basis of aiming at rapid growth and implement personnel measures.

- Personnel training: Shift from employment to training to nurture capable persons who can cope with changes
- Organization establishing: Realize the establishment of organizations which can adapt to difficulties flexibly
- Working environment creation: Improve a working environment in which various capable persons can show their abilities
- (3) Creating social value

We will address various social issues through business activities and aim at balancing "realizing sustainable society" and "sustained growth of the Group."

- Promotion of CO₂ emissions reduction: In the situation where CO₂ emissions are expected to increase because of expanded business activities, increased equipment and other factors, reduce CO₂ emissions per net sales (intensity) by 50% from fiscal 2019 (base year) through the use of renewable energy, energy-saving activities, etc.
- Strengthen the disclosure level of TCFD (Task Force on Climate-related Financial Disclosures)
- Promotion of human rights due diligence: Aim at reducing risks to human rights through specifying and evaluating risks to human rights in the Takara Bio Group and its value chain

2. Thinking on and efforts at sustainability

The Group's thinking on and efforts at sustainability are as follows.

Please note that matters concerning the future in this article were determined by the Group as of the end of the fiscal year under review.

(1) General policy on sustainability

Under the corporate philosophy of "contributing to the health of humankind through the development of revolutionary biotechnologies such as gene therapy," the Group aims at balancing "realizing sustainable society" and "sustained growth of the Group" by addressing various social problems over sustainability, including health, through business activities from the point of view of increasing our corporate value in the medium and long term.

(i) Governance

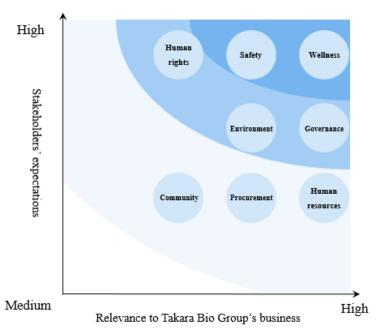
As a system of promoting sustainability activities, we have established the Takara Bio Group Sustainability Promotion Committee chaired by the Company's President & CEO, which plays a central role in promoting sustainability activities. Under the supervision of the Board of Directors, the Sustainability Promotion Committee plans, carries out, evaluates and improves activities relating to sustainability as well as making reports to the Board of Directors and giving instructions to Group companies and the office.

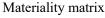
(ii) Risk management

In promoting sustainability activities, we have specified eight materialities (important issues), in consideration of relevance to the Group and stakeholders' expectations. Moreover, the Company has set themes to address materialities and further set specific goals to achieve.

The degree of achieving set targets is monitored by the Sustainability Promotion Meeting (Office) and regularly reported to the Sustainability Promotion Committee and the Board of Directors, thereby risks are managed.

Moreover, the Group considers climate change as a major risk and carries out scenario analysis based on the TCFD framework to identify risks and opportunities. In the identifying process, regarding transition risks and physical ones, we extract potential risks and opportunities by referring to experts' opinions and published reports, etc. and choose risks and opportunities that are expected to have a great influence in the short, medium and long terms in consideration of the possibility and a degree of being affected. The details of and measures for the identified risks and opportunities are managed in the same process as the degree of achieving sustainability addressing targets is monitored, as mentioned above.





(2) Human capital and diversity

The Group aims at creating a "lively and cheerful workplace and a culture to foster persons" from a standpoint of respect for human life and dignity and at fostering "balanced capable persons as a business person, member of society, and individual" in the workplace and culture.

- (i) Strategy
 - (1) Human resources training

Aiming at a corporate culture in which each employee's skills and challenges can be reflected in management and business, we will improve the personnel system and the training program. In the training program, we provide "stratified training" by job level and years of service, as well as "objective-based training."

(2) Promote the active involvement of diverse human resources

Existence in a company of various points of view and values in which different experiences, skills and attributes are reflected not being swayed by sex and nationality, etc. constitutes a strength in the company's sustained growth. The Group considers that various capable persons' activities are important to its achieving sustained growth in the future.

(3) Achieve a comfortable workplace environment and a work-life balance

We endeavor to improve the office environment and working environment in which employees can work pleasantly, and we are proceeding with improving a system under which all employees can work positively while balancing their work and personal life according to their individual lifestyle.

(ii) Indicators and targets

Initiative themes	Specific measures	Indicators and targets
	Implement measures to foster human resources who will be responsible for the next generation	 Nurture capable persons who can assume global business growth and the next generation of the Group by
Human resources training	Foster human resources who will achieve global business growth (global human resources)	providing stratified training, such as new employee training and management training, and continuously
	Foster human resources using Takara Holdings Corporate History Museum, our training facility	holding study meetings, etc. for the purpose of nurturing the next generation of leaders
	Promote the active involvement of female employees	 Increase the number of women in management positions Create job opportunities for people up to 70 years old
Promote the active involvement of diverse	Promote the active involvement of senior human resources	 to 70 years old Maintain a percentage of employees with disabilities at not less than the statutory employment rate in Japan
human resources	Promote the hiring of people with disabilities	 Utilize more mid-career hiring to acquire a more diverse workforce Realize fair employment regardless of nationality, human rights, sex, disabilities, etc. to build an environment in which employees can work while respecting each other

Initiative themes	Specific measures	Indicators and targets
Achieve a comfortable workplace environment and a work-life balance	Ensure workplace safety and sanitation	 Reduce total working hours compared with previous fiscal year results Maintain a 100% reinstatement rate for employees who take childcare leave Set up consulting services for female employees, etc. during pregnancy and after return from maternity leave and childcare leave by the end of March 2025 Launch an in-house childcare circle Expand nurseries in cooperation with companies Build a systematic mental healthcare system

3. Business risks

With respect to the matters stated in the Annual Securities Report concerning the status of operations and financial accounting, etc., management is aware of the following principal risks that may materially affect the financial status, business results, and cash flows of the consolidated companies.

Please note that matters concerning the future in this article were determined by the Group as of the end of the fiscal year under review.

The text contains explanations on terms as needed, but the explanations of the terms were prepared by the Company based on the Company's judgment and understanding to provide a reference for investors to understand this section.

(1) Markets and operations

(i) R&D activities

Biotechnology-related industries cover a wide range of product fields such as the fields of regenerative medicine/gene and cell therapy, etc. as well as research support fields for the purpose of basic research and biologics development whose direct target customers are universities, public research institutions, companies, and commercial labs, plus an array of other fields covering the environment, energy, food, and information.

Under these circumstances, the Group conducts extensive R&D, which it considers important in maintaining its competitive edge. However, there is no guarantee that R&D will make progress as planned. Clinical development, especially in the field of gene therapy, requires long periods of time, and any delays in R&D may affect the Group's business strategy and performance.

In addition, the business environment surrounding the biotechnology industry has been changing dramatically. Since the business environment of the Group may be significantly affected by new technological innovations, new entrants and other matters, there is no guarantee that the R&D currently underway will produce the anticipated results. As a result, the Group could fail to meet its revenue projections.

(ii) Overseas business

The Group conducts business operations such as R&D, manufacturing, and sales in regions that include North America, Europe, and Asia (mainly China). Significant changes concerning the economic, political, or social climate in these countries and regions, the occurrence of problems concerning international taxation, such as transfer price taxation systems, may affect the Group's business strategies and performance.

In addition, most of the reagents that form the product mainstay of the Group are manufactured by the China-based subsidiary Takara Biotechnology (Dalian) Co., Ltd. Changes in the earnings trends of this subsidiary, a suspension of business activities for any reason, or other factors may affect the Group's business strategies and performance. In light of this risk, while giving consideration to balancing efficiency gains and risk reduction, the Group will establish a global, multi-polar manufacturing and R&D system.

(iii) Competition

The Group holds a unique position in the industry with a stable revenue base, a solid presence in the Asian market, and an extensive line-up of proprietary technologies.

However, the manufacture, sale and provision of reagents, instruments and contract services for research do not require the licensing and approvals needed for pharmaceuticals and medical instruments, and in the absence of barriers such as patents, entry into the field is relatively easy. Accordingly, a large number of competitors exist in the market, both in Japan and overseas.

In the field of gene therapy, advances in technology have resulted in the development of therapies that excel in safety and performance, and acquisitions for manufacturing and sales approval have begun overseas. In this burgeoning market, many enterprises are conducting R&D for gene therapy, including biotechnology ventures and pharmaceutical companies in the U.S. and Europe.

Under such circumstances, the Group is developing technologies and products on a proprietary basis or in cooperation with universities and other outside organizations and enterprises. If competitors commercialize similar products and advance in the fields of technology first, the product development and performance of the Group may be affected. In light of this risk, the Group protects its technology

and product developments through intellectual property rights in order to achieve exclusivity or differentiation, and will strive to maintain price competitiveness by promoting cost reductions and strengthening its manufacturing systems.

(iv) Securing human resources

While the Group's business is based on R&D, new technological innovation and the emergence of new market players are having a significant influence on the biotechnology industry. Therefore, to maintain its competitive edge, the Group considers it essential to secure outstanding human resources with specialist knowledge and skills. Nevertheless, in the event that the Group is not able to secure human resources as planned or its personnel leave the Group, its business strategy and performance could be affected. In light of these risks, the Group is making efforts to promote diversity and a healthy work-life balance while also creating safe and comfortable worksites and working environments.

(v) Initial payments related to license agreements and sales related to milestone payments

Based on contracts with customers, the Group recognizes upfront payments as revenue at the time when licensing rights are granted to customers, and recognizes milestone payments as revenue at the time the conditions prescribed by the agreement are satisfied, which are when performance obligations are determined to be satisfied. However, owing to the complexity of contracts, etc., there is a risk of error in the timing of revenue recognition, which may affect the Group's business performance. In light of this risk, the Group is working to enhance its internal controls and is conducting checks through its internal auditing department and finance department.

(vi) Sales related to CDMO

The Group recognizes sales of CDMO as revenue when control over deliverables is transferred to the customer, such as acceptance, receipt or shipment according to the contract, which is when performance obligations are determined to be satisfied. However, owing to the complexity of contracts, etc., there is a risk of error in the timing of revenue recognition, which may affect the Group's business performance. In light of this risk, the Group is working to enhance its internal controls and is conducting checks through its internal auditing department and finance department.

- (2) Finance and economy
 - (i) Financing

The Group may raise funds to cover rising financing demand for R&D expenditure, capital expenditure, working funds, etc., to accommodate the Group's new business launches and expanding business scale. However, if financing does not proceed as planned, it may affect the Group's business strategies and performance. In light of this risk, the Group works to maintain and strengthen its sound financial position and obtains its rating as well as conducts timely reviews of its financial planning based on the latest information.

(ii) Exchange rate fluctuation

Expenses, revenue, and trade receivables and payables arising from foreign currency transactions undertaken by the Group are exposed to currency exchange rate fluctuation risk. In light of this risk, the Group enters into exchange contracts, carrying out other hedging transactions in order to reduce the risk of exchange rate fluctuations.

Furthermore, items such as the revenue, expenses and assets of overseas consolidated subsidiaries are calculated in yen for the preparation of the consolidated financial statements, but fluctuations in the exchange rate at the end of the fiscal year may affect the Group's management performance.

- (3) Finance
- (i) Impairment

The Group possesses a variety of property, plant and equipment that serve the purposes of its businesses, and intangible assets such as goodwill associated with corporate acquisitions and technology assets. In the event that production equipment is left idle by a sudden change in the business environment, or owing to a decline in utilization rates, the failure of an acquired business to meet initial projections, or other factors, an impairment loss arises, it may affect the business performance of the Group. In light of this risk, the Group follows up on acquired businesses in order to realize post-acquisition synergies and regularly monitors the macroeconomic environment.

- (4) Regulatory and legal procedures, natural disasters and accidents
 - (i) Critical contracts for operation

If any important contracts for the business development of the Group ends owing to the expiry of the contract term or cancellation or for some other reason or if revisions to the agreements are disadvantageous to the Group, it may affect the business strategy and performance of the Group.

(ii) Intellectual property rights

In the biotechnology-related industry, where the success or failure of R&D is directly linked to the success or failure of business development, the Group protects its technologies with patents in order to exclude competitors. The Group will continue to place the highest priority on applications for patents and acquisition of rights when proceeding with R&D activities. However, not all applications may be successfully registered, and if a registered patent right becomes invalid or expires, for example, the Group's business strategies and performance may be affected.

Moreover, the Group intends to acquire promising patent rights held by others, or acquire licenses for the patent rights, to enable future expansion of its business. However, these strategies may incur large expenses. In addition, there is a possibility that the Group may not be able to acquire licenses for necessary patent rights held by others, and this could affect the Group's business strategy and performance.

(iii) Product liability risks

All of the products and merchandise that the Group handles pose an inherent product liability risk. The Company has bought product liability insurance in preparation for this. If any defect is found in a product during its manufacture or sale, or during the clinical trial process, or if a health impairment is caused by any pharmaceutical product, medical devices, in vitro diagnostics, regenerative medicine products, or research reagents, investigational products used in clinical trials, or specific cell-processed product, when the Company assumes large-scale product liability whose amount of compensation is over the coverage of the insurance, then the Group may be subject to product liability claims, and this may affect the promotion of the Group's business strategies and performance.

In addition, it is usual practice to conduct a voluntary recall when any problem arises with these products in view of the possible physical effects and damages, and any such recall may require significant time and entail expense.

(iv) Legal regulations

In advancing research and development, the Group is subject to related laws and regulations such as the Act on the Prevention of Radiation Hazards due to Radioisotopes, etc., and the Act on the Conservation and Sustainable Use of Biological Diversity through Regulations on the Use of Living Modified Organisms ("Cartagena Act"), and the Group is committed to observing these laws and regulations. In addition, in the production, sale, and trade of reagents, etc., the Group is required to follow relevant legislation, such as the Poisonous and Deleterious Substances Control Act and the Quarantine Act. However, since reagents are neither pharmaceutical products nor regenerative medicine products as defined by the Act on Securing Quality, Efficacy and Safety of Products Including Pharmaceuticals and Medical Devices (hereinafter "Pharmaceuticals and Medical Devices Act"), said laws and regulations are not applicable. However, if these regulations are tightened or new regulations are introduced following expansion, etc., of the supporting research industry, it may affect the Group's business strategies and performance.

Moreover, in vitro diagnostics being developed and sold, and gene therapy products being developed by the Company are subject to related laws and regulations, including the Pharmaceuticals and Medical Devices Act, and approvals or permits from the relevant authorities are required for commercial activities. Failure to obtain such approvals or permits for individual projects being researched or under development by the Group may affect the Group's business strategies.

(v) Risks of litigation, etc.

The Group is not a party to any serious litigation or claim with third parties related to the Group's business. However, litigation may be brought against individual Group companies, and the Group's business strategies and performance may be affected by the litigation itself as well as by its outcome. In light of this risk, the Group is endeavoring to enhance internal controls and compliance in the pursuit of its business activities in Japan and overseas.

In addition, the Group conducts examinations relating to intellectual property rights at its discretion in its business development. The Group is aware of no fact of a product, etc. of the Group infringing another person's intellectual property right. However, it is difficult for R&D companies such as the Group to entirely avoid patent right infringement problems, in particular. If a pertinent infringement issue arises, the Group may be subject to claims to damages, injunctions, or royalty payments, which may affect the Group's business strategies and performance.

Furthermore, if the Group's business partners or licensors are involved in disputes, the Group may no longer be able to sell the relevant products or may itself become involved in litigation. Resolving such a case can be time consuming and costly, which may affect the Group's business strategies and performance.

(vi) Natural disasters and accidents

The Group's business activities may be impeded owing to physical and human damages caused by natural disasters such as storms, earthquakes, lightning strikes, floods and droughts, by fires or other accidents, or by worldwide pandemics of infectious disease. In light of such risks, the Group conducts inspections and training, and creates communication systems and business continuity plans (BCP) to minimize damage suffered in such cases.

(vii) Environmental issues such as climate change

In order to comprehensively resolve environmental issues such as climate change, resources and energy, it is necessary to take corporate action such as the reduction of greenhouse gases (GHGs) and the promotion of energy-saving activities. The Group has established the "Takara Bio Group Sustainability Management Promotion Policy" and is engaged in resolving issues. Meanwhile, if regulations on greenhouse gas emissions such as a carbon tax and emissions trading systems are introduced in regions where the Group conducts business in future, these may affect the Group's business strategies and performance.

(viii) Information security

The Group endeavors to stringently manage confidential information and personal information it possesses. However, if a problem arises owing to a leak of such information, this may affect performance such as reducing competitiveness or social credibility. Furthermore, the Company takes a variety of defensive measures against cyberattacks and has bought cyber insurance, but in the event a problem arises in research and development, manufacturing or information systems, this may affect the Group's performance.

(5) The Company's parent company

As of March 31, 2023, Takara Holdings is the parent company of the Company, owing 60.93% of the voting rights in the Company. The relationship between the Company and Takara Holdings is as follows.

(i) Position of the Company within the Takara Holdings Group (Takara Holdings and its group companies)

The extraordinary general meeting of shareholders of Takara Shuzo Co., Ltd. (hereafter referred to as "Takara Shuzo," now Takara Holdings), held on February 15, 2002, approved the establishment of Takara Shuzo and the Company on April 1, 2002 through a corporate split, with each company becoming a wholly owned subsidiary of Takara Holdings. (Since then, Takara Holdings decreased the ownership of voting shares in Takara Bio to 60.93% through a third-party allotment of new shares by private and public offering.)

The Takara Holdings Group consists of Takara Holdings, which is a pure holding company, and its 63 group companies (61 subsidiaries and two affiliates). Within the Group, the Company is positioned as an operating subsidiary specializing in biotechnology, and conducts biotechnology business along with the Company's eight group companies (subsidiaries).

(ii) Management of group companies by Takara Holdings

Takara Holdings has established and operates the Takara Holdings Group Company Management Rules from the standpoint of consolidated business management. Its objective is to maintain the independence and autonomy of the Takara Holdings Group companies while seeking to maximize the corporate value of the entire Takara Holding Group. The Company is also subject to these regulations and reports to Takara Holdings on matters resolved by its Board of Directors. However, since prior approval for its Board of Director's resolutions is not required, the Company is left to operate as an independent business.

Furthermore, Takara Holdings has established various meeting bodies within the Takara Holdings Group, and those related to the Company are as follows.

Name of meeting body	Main attendees	Details	Frequency of meetings
Group Strategy Committee	Officers and Executive Officers of Takara Holdings Inc. Directors and Executive Officers of the Company Directors and Executive Officers of Takara Shuzo Co., Ltd. Directors and Executive Officers of Takara Shuzo International Co., Ltd.	Confirmation of matters related to the entire Group	Once every two months, in principle
Takara Bio Coordination Committee	Officers of Takara Holdings Inc. Officers and Executive Officers of the Company	Reporting on the state of the Company's activities	Once every month, in principle

The purpose of the above meeting bodies is for reporting among the Takara Holdings Group companies, and they do not impede the autonomy or independence of the Company.

The following officers held concurrent positions in Takara Holdings and the Company as of the date of filing of this Annual Securities Report.

Name	Position in the Company	Position in Takara Holdings
Koichi Nakao	President & CEO	Director
Mutsumi Kimura	Director	Representative Director and President

The above concurrent positions each arose because Koichi Nakao was appointed by Takara Holdings owing to a consolidated management approach in that company's holding company system, and Mutsumi Kimura was appointed by the Company based on the determination that he would be able to strengthen the Company's corporate functions and realize sustained growth of the Company and enhancement of medium-term corporate value because he had extensive experience in areas such as the Company's corporate planning, finance, accounting, public relations, general affairs and personnel in the past, and had exhibited leadership as the Company's Representative Director and Vice President. Takara Holdings does not intend to control the Company through such concurrent positions.

A change in the group management strategy of Takara Holdings could affect the business and performance of the Group.

(iii) Transactions with the Takara Holdings Group

1) Real estate lease transactions related to sales sites

Real estate lease transactions exist with Takara Shuzo in Takara Holdings Group. The sales sites leased by the Company among the relevant lease transactions are as follows, and in the event of difficulties in the renewal of these transactions, Group revenue could be temporarily affected and relocation expenses incurred until the Company is able to secure an alternative site.

Property	Purpose of use	Lessor	Transaction amount Fiscal year ended March 31, 2023 (Millions of yen)	Transaction conditions, etc.
6th floor and ground floor of Takara Meiji Yasuda Building (Chuo-ku, Tokyo)	The Company's Tokyo Branch	Takara Shuzo Co., Ltd.	13	Area: 140.85 m ² Agreement format: Lease agreement Basis for calculation of rent: Market price of land and buildings, etc.

Note: Transaction conditions and policy, etc. for determination of transaction conditions Determined after discussion based on an appraisal by a real estate appraiser.

2) Transactions related to use of trademark rights

The Group has concluded trademark licensing agreements with Takara Holdings with regard to the trademarks it uses, which are owned and controlled by Takara Holdings, and makes trademark usage

payments per trademark. As of March 31, 2023, the Group has licenses for the use of 64 registered trademarks and a pending trademark in Japan and overseas.

In the event that the Group is unable to obtain licenses for the use of trademarks from Takara Holdings, it might affect the Group's business strategies and performance.

Company name (Location)	Transaction details	Transaction amount Fiscal year ended March 31, 2023 (Millions of yen)	Transaction conditions, etc.
Takara Holdings Inc. (Shimogyo-ku, Kyoto)	Licensing of trademark rights	6	Agreement format: Trademark licensing agreement (concluded on March 29, 2004) Basis for calculation of licensing fee: Cost of application, registration, and maintenance and management of trademark rights, including the future Monthly license fee for one category of one trademark in one country: Registered trademark: ¥8,500; Unregistered trademark: ¥1,700

3) Transactions related to outsourcing of computer-related services

The Company has concluded agreements with Takara Holdings on the outsourcing of computerrelated services and the lease of equipment.

In the event of difficulties in the renewal of these transactions, it might affect the Group's business strategies and performance.

Company name (Location)	Transaction details	Transaction amount Fiscal year ended March 31, 2023 (Millions of yen)	Transaction conditions, etc.
Takara Holdings Inc. (Shimogyo-ku, Kyoto)	Outsourcing of computer-related services, leasing of equipment, etc.	455	Agreement format: Basic agreement on outsourcing of services and leasing of equipment Details of services: Accounting system operational support, client-server system operational support, leasing of personal computers, purchasing of consumables, other

4) Other

The Group purchases packaging materials from Takara Holdings Group companies (excluding Takara Bio Group companies).

In the event of difficulties in the renewal of these transactions, it might affect the Group's business strategies and performance.

4. Management analysis of financial position, operating results and cash flows

(1) Overview of operating results, etc.

The Group's financial position, operating results and cash flows (hereinafter "operating results, etc.") for the fiscal year ended March 31, 2023 were as follows.

(i) General condition of operating results for current fiscal year

The outlook for the global economy in the fiscal year under review is uncertain owing to the impact of a pandemic of the COVID-19, the prolonged trade friction between the U.S. and China, and Russia's invasion of Ukraine.

Under these circumstances, the Group has promoted initiatives to advance the building of fundamental biologics development technologies and become a biologics development company that continuously creates new modalities through the Reagents and Instruments business and the CDMO business under the six-year "Long-Term Management Plan 2026," which ends in fiscal 2026, and the three-year "Medium-Term Management Plan 2023," which ends in fiscal 2023. In addition, the Group worked aggressively to ensure a stable supply of test-related products for the COVID-19 and to establish a manufacturing system for regenerative medicine/gene and cell therapy products, including vaccines.

In the fiscal year under review, although net sales of Instruments and CDMO decreased year on year, net sales of Reagents and Gene therapy increased year on year. In particular, net sales of the COVID-19 test-related reagents, including antigen test reagents, recorded substantial growth. As a result, net sales increased to ¥78,142 million (up 15.4% year on year), and the cost of sales increased to ¥33,377 million (up 80.5% year on year) owing to increased cost percentage due to a changed composition of sales and other factors. Consequently, gross profit decreased to ¥44,765 million (up 19.3% year on year). Selling, general and administrative (SG&A) expenses were ¥24,224 million (up 19.3% year on year), mainly owing to an increase in personnel expenses and research and development expenses. Operating profit was ¥20,541 million (down 28.9% year on year).

As a result of a decrease in operating profit, ordinary profit decreased to $\pm 20,682$ million (down 27.3% year on year), profit before income taxes decreased to $\pm 21,224$ million (down 22.9% year on year), and profit attributable to owners of parent decreased to $\pm 16,012$ million (down 19.3% year on year).

Moreover, as a result of a review of management segments, from the fiscal year under review, net sales of reagents and the like at the GMP grade (for manufacturing regenerative medicine products), which were included in "Reagents" previously, are included in "Gene therapy." As a result, net sales for the previous fiscal year were revised based on the changed segments. The amount of ¥2,126 million, which was included in "Reagents," has been moved to "Gene therapy."

Information by segment has been omitted because the Group is a single segment.

(ii) Overview of financial position in current fiscal year

Total assets at the end of the fiscal year under review were \$129,202 million, an increase of \$13,489 million from the end of the previous fiscal year. This was mainly due to increases of \$28,214 million in cash and deposits and of \$4,560 million in property, plant and equipment due mostly to our production facilities acquisitions, despite decreases of \$12,717 million in merchandise and finished goods and of \$5,277 million in trade receivables.

Total liabilities at the end of the fiscal year under review were $\pm 16,747$ million, a decrease of $\pm 2,900$ million from the end of the previous fiscal year. This was mainly due to a decrease of $\pm 4,826$ million in income taxes payable despite increases of $\pm 1,338$ million in other of current liabilities and of ± 364 million in notes and accounts payable - trade.

Total net assets at the end of the fiscal year under review were \$112,454 million, an increase of \$16,389 million from the end of the previous fiscal year. This was mainly due to increases of \$12,038 million in retained earnings and of \$4,471 million in foreign currency translation adjustment owing to the yen's depreciation.

(iii) Current cash flows in the current fiscal year

Net cash provided by operating activities amounted to \$36,897 million, an increase of \$29,911 million from the previous fiscal year. This was mainly due to cash inflow from profit before income taxes of \$21,224 million, decreases of \$13,510 million in inventories and of \$5,718 million in trade receivables, and depreciation of \$4,050 million, and cash outflow of \$9,902 million from income taxes paid.

Net cash used in investing activities was $\pm 6,693$ million, a decrease of ± 377 million from the previous fiscal year. This was mainly due to proceeds from withdrawal of time deposits of $\pm 16,554$ million, payments into time deposits of $\pm 17,769$ million, and purchase of property, plant and equipment and intangible assets of $\pm 5,747$ million.

Net cash used in financing activities amounted to ¥4,119 million, an increase of ¥2,048 million from the previous fiscal year, mainly due to dividends paid of ¥3,968 million.

As a result of the above, the balance of cash and cash equivalents at the end of the fiscal year under review, including the effect of exchange rate changes on cash and cash equivalents, increased by $\frac{1}{26,897}$ million from the end of the previous fiscal year to $\frac{1}{49,058}$ million.

(iv) Status of production, purchasing, orders received and sales

1) Production performance

Production performance by category for the fiscal year under review is as shown below.

Category	Amount (Millions of yen)	Year-on-year change (%)
Reagents	24,517	9.3
Instruments	119	107.9
CDMO	8,499	(28.9)
Gene therapy	1,484	(10.6)
Total	34,620	(4.1)

Notes: 1. Amounts are based on sales prices.

2. Category segments have been changed since the fiscal year under review, and "Year-on-year change (%)" is calculated based on figures counted from changed category segments.

2) Purchasing performance

Purchasing performance by category for the fiscal year under review is as shown below.

Category	Amount (Millions of yen)	Year-on-year change (%)
Reagents	4,821	(74.7)
Instruments	1,494	19.7
Total	6,315	(68.9)

Notes: 1. Amounts are based on purchase prices.

2. In the fiscal year under review, there was significant fluctuation in purchase performance. This was due to a decrease in the import, etc. of antigen test kits in the Reagents category.

3) Performance of orders received

In the CDMO business, the Group performs some made-to-order production. This information has been omitted because the time required for production is short in most cases, and the order backlog is negligible.

4) Sales performance

Sales performance by category for the fiscal year under review is as shown below.

Category	Amount (Millions of yen)	Year-on-year change (%)
Reagents	65,925	25.6
Instruments	1,375	(9.4)
CDMO	8,200	(28.2)
Gene therapy	2,640	16.1
Total	78,142	15.4

Notes: 1. Information excludes internal sales between categories.

2. Category segments have been changed since the fiscal year under review, and "Year-on-year change (%)" is calculated based on figures counted from changed category segments.

3. Major customers are as stated in "V. Financial information, 1. Consolidated financial statements, etc., Segment information, etc., Related information, 3. Information about each major customer."

(2) Details of analysis and considerations regarding the status of operating results etc., from the management's perspective

The details of recognition as well as analysis and considerations regarding the status of operating results, etc. of the Group, from the management's perspective are as follows.

Please note that matters concerning the future in this article were determined as of the end of the fiscal year under review.

(i) Significant accounting estimates and assumptions used in such estimates

Of the accounting estimates used in the preparation of the consolidated financial statements and the assumptions used in such estimates, significant items are described in "V. Financial information, 1. Consolidated financial statements, etc., (1) Consolidated financial statements, Notes to consolidated financial statements, Significant matters for preparing consolidated financial statements" and "V. Financial information, 1. Consolidated financial statements, etc., (1) Consolidated financial statements, Notes to consolidated financial statements, statements, etc., (1) Consolidated financial statements. Notes to consolidated financial statements, Notes to consolidated financial statements, Significant accounting estimates."

- (ii) Awareness and details of analysis and considerations regarding the status of operating results, etc. in the fiscal year under review
 - 1) Operating results, etc. in the fiscal year under review

The Group's operating results, etc. in the fiscal year under review were as follows with sales increasing and profit decreasing. Net sales were \$78,142 million (up 15.4% year on year), operating profit was \$20,541 million (down 28.9% year on year), ordinary profit was \$20,682 million (down 27.3% year on year) and profit attributable to owners of parent was \$16,012 million (down 19.3% year on year).

For an overview of operating results, etc., please refer to "II. Overview of business, 4. Management analysis of financial position, operating results and cash flows, (1) Overview of operating results, etc."

2) Factors that have a significant impact on operating results

Factors that may have a significant impact on the Group's operating results are described in "II. Overview of business, 3. Business risks."

3) Capital resources and liquidity of funds

As an R&D-oriented company, the Group actively invests in R&D and also plans to make strategic investments (capital investment, M&A investment, etc.) for sustainable growth in the future as necessary, and we therefore believe it is necessary to enhance internal reserves and secure sufficient liquidity on hand to meet these capital needs.

The balance of cash and cash equivalents at the end of the current fiscal year was ¥49,058 million, and the Company believes that it has maintained sufficient liquidity on hand.

The Group believes that its current sufficient liquidity on hand and cash flow generation from operating activities will enable it to meet future capital needs while maintaining financial soundness.

4) Objective indicators for judging the achievement of management policies, strategies, and targets

Objective indicators for judging the achievement of management policies, strategies, and targets are as described in "II. Overview of business, 1. Management policy, management environment, issues to address, etc., (3) Objective indicators, etc., for determining the state of achievement of management targets."

5. Important contracts for operation

The following is a summary of contracts that are considered important for the Group's business operation.

(1) Technology licensing agreement, etc.

Not applicable.

(2) Termination of contracts

The following contracts were terminated during the current fiscal year.

NY-ESO-1 • siTCR[®] Joint Development and Marketing Agreement

The Company proceeded with the development of NY-ESO-1 • siTCR[®] gene therapy product (hereinafter "Therapy Product") for synovial sarcoma jointly with Otsuka Pharmaceutical Co., Ltd. and has proceeded with preparation for an application for approval for manufacture and sale of the Therapy Product. However, based on the results of general consideration for a policy and a strategy relating to the Therapy Agent by the two companies, the Company decided to terminate the Agreement at the Board of Directors' meeting held on November 10, 2022 and terminated the Agreement by agreement with Otsuka Pharmaceutical on the same day. Moreover, the Company is continuing with preparations for an application for approval for manufacture and sale of the Therapy Product.

6. Research and development activities

(1) Research activities

Research and development expenses for the entire Group during the current fiscal year totaled ¥8,575 million, and the details of research and other activities in each business segment are as follows.

(i) Reagents and Instruments

In this business, we are proceeding with the development of reagents for research on genetic engineering and on cell engineering, etc. We are also proceeding with development to increase convenience by systematizing reagents and instruments and other developments. In response to the COVID-19 crisis, the Company is also developing PCR-related products for the detection of the COVID-19.

In the current fiscal year, we developed mRNA vaccine-related reagents, PCR reagents for detecting the monkeypox virus, compact PCR systems with excellent operability and other products.

(ii) CDMO

In this business, we are focusing on research and development on the CDMO contract services, which are a business to support the development and manufacture of regenerative medicine/gene and cell therapy, etc.

In the current fiscal year, we proceeded with research on and development of cell processing and production efficiency improvement and mass production of virus vectors and development of new gene analysis and a test-related contract services menu and other things.

(iii) Gene therapy

In this business, we are engaged in the application development of the highly efficient gene transfer technology RetroNectin[®] method and the siTCR[®] technology as well as the development and commercialization of fundamental biologics development technologies.

In the current fiscal year, we proceeded with the development to apply brain-tropic adenoassociated virus vectors and with preparation for the start of clinical trials in Canada for CD19-JAK/STAT-CAR gene therapy (code: TBI-2001) which is a next-generation CAR gene therapy method, as well as with preparation for an application for approval for manufacturing and selling NY-ESO-1 • siTCR[®] gene therapy (code: TBI-1301). Moreover, we worked on the development of ancillary materials, etc. needed to develop and manufacture mRNA vaccine.

In addition, we are also pursuing cross-business R&D that cannot be categorized into the above businesses. The Group aims to perform strategic R&D by taking advantage of the interaction and feedback effects of each R&D project.

(2) Intellectual property rights

In the biotechnology-related industry, where the success or failure of R&D is directly linked to the success or failure of business development, the Group protects its technologies with patents in order to exclude competitors. In addition, in conducting R&D, our first priority is to apply for and obtain patent rights, and we also intend to acquire or license patents from other parties as necessary. The following are patents related to the RetroNectin expansion culture method, siTCR[®], and JAK/STAT, CAR, which are particularly important in each of our businesses.

(i) RetroNectin expansion culture method

Patent holder	Patent No.	Registration date	Country of application
The Company	4406566	November 13, 2009	Japan (Note 2)
The Company	1496109	December 8, 2010	Europe (6 countries) (Notes 1 and 2)
The Company	8728811	May 20, 2014	U.S.
The Company	8975070	March 10, 2015	U.S.
The Company	2479288	February 24, 2015	Canada (Note 2)
The Company	ZL03811464.X	February 24, 2010	China (Note 2)
The Company	786054	December 10, 2007	South Korea (Note 2)
The Company	I334442	December 11, 2010	Taiwan (Note 2)
The Company	1079543	September 17, 2010	Hong Kong (Note 2)

Title of the invention: Method for producing cytotoxic lymphocytes

Notes: 1. The six European countries are Germany, Spain, France, the United Kingdom, Italy, and the Netherlands.

(ii) siTCR®

Title of invention: Method for specific gene expression

Patent holder	Patent No.	Registration date	Country of application
The Company/ Mie University	5271901	May 17, 2013	Japan
The Company/ Mie University	5828861	October 30, 2015	Japan
The Company/ Mie University	2172547	January 6, 2016	Europe (5 countries) (Note)
The Company/ Mie University	3031916	June 7, 2017	Europe (5 countries) (Note)
The Company/ Mie University	9051391	June 9, 2015	U.S.
The Company/ Mie University	9296807	March 29, 2016	U.S.
The Company/ Mie University	ZL200880102998.9	June 19, 2013	China
The Company/ Mie University	1363928	February 11, 2014	South Korea
The Company/ Mie University	1225068	July 13, 2018	Hong Kong

Note: The five European countries are Germany, France, the United Kingdom, Italy, and Sweden.

(iii) JAK/STAT-CAR

Title of invention: Chimeric antigen receptor

Patent holder	Patent No.	Registration date	Country of application
The Company/ University Health Network	6846352	March 3, 2021	Japan
The Company/ University Health Network	3256496	December 30, 2020	Europe (8 countries) (Note)
The Company/ University Health Network	10336810	July 2, 2019	U.S.
The Company/ University Health Network	10822392	November 3, 2020	U.S.
The Company/ University Health Network	2974998	April 26, 2022	Canada

Note: The eight European countries are Germany, France, the United Kingdom, Italy, Sweden, the Netherlands, Switzerland, and Spain.

^{2.} The rights expired in March 2023.

III. Information about facilities

1. Overview of capital investments, etc.

Capital investments during the current fiscal year were made to increase and maintain production capacity and R&D facilities in the businesses of Reagents, Instruments, CDMO and Gene therapy, totaling ¥6,516 million, including those recorded under intangible assets and construction in progress.

Major capital investments included \$1,550 million for management building construction work for a reporting company and \$1,022 million for introduction of a plant for gene therapy vector mass production.

2. Major facilities

(1) Reporting company

As of March 31, 2023

Name of office (Location)			Number of					
	Facilities	Buildings and structures	Machinery, equipment and vehicles	Tools, furniture and fixtures	Land (area (m ²))	Leased assets	Total	employees (Persons)
Head office (Kusatsu, Shiga)	Manufacturing facilities for reagents, etc., analysis facilities for contract research, R&D facilities, and other facilities	11,402	2,023	3,121	3,352 [46,886]	578	20,479	741
Kusatsu Office (Kusatsu, Shiga)	Training facilities and other facilities	513	0	307	2,159 [14,881]	_	2,980	_

(2) Overseas subsidiaries

As of March 31, 2023

			Carrying amount (Millions of yen)						
Company name	Name of office (Location)	Facilities	Buildings and structures	Machinery, equipment and vehicles	Tools, furniture and fixtures	Land (area (m ²))	Other	Total	Number of employees (Persons)
Takara Bio USA, Inc.	Head office, etc. San Jose, U.S., etc.	Manufacturing facilities for reagents, etc., R&D facilities, and other facilities	7,536	280	423	3,101 [30,756]	_	11,341	233
Takara Biotechnology (Dalian) Co., Ltd.	Head office (Dalian, Liaoning, China)	Manufacturing facilities for reagents, etc., R&D facilities, and other facilities	630	980	244	[-] [39,909] 	205	2,060	521

Notes: 1. The figures in [] in the "Land" column indicate the leased area and annual lease amount not included in the given number.

2. "Other" in the carrying amount represents right-of-use assets.

3. The carrying amount is the amount after impairment losses.

3. Planned additions, retirements, etc. of facilities

(1) Planned additions, etc. of important facilities

							As o	f March 31, 2023
Company name Name of office (Location)				Amount to invest (Millions of yen)		Expected month of start and completion		Ability to
		Facilities	Total amount	Amount paid	method	Start	Completion	increase after completion
Reporting company	Head office (Kusatsu, Shiga)	Production facility for dual use for vaccine-relate work and CDMO business, etc.	35,500	100	Own funds Subsidies	June 2023	June 2027	_

Note: The ability to increase after completion is omitted because reasonable calculation is difficult.

(2) Planned retirement, etc. of important facilities

Not applicable.

IV. Information about reporting company

1. Information about shares, etc.

- (1) Total number of shares, etc.
 - (i) Total number of shares

Class	Total number of authorized shares (Shares)
Common shares	400,000,000
Total	400,000,000

(ii) Issued shares

Class	Number issued shares as of the end of the fiscal year (Shares) (March 31, 2023)	Number of shares issued as of the date of submission (Shares) (June 29, 2023)	Name of listed financial instruments exchange or registered and authorized financial instruments business association	Details
Common shares	120,415,600	120,415,600	Tokyo Stock Exchange, Inc. Prime Market	Number of shares per share unit 100 shares
Total	120,415,600	120,415,600	_	—

(2) Status of share acquisition rights

- (i) Details of stock option plan Not applicable.
- (ii) Details of rights plan

Not applicable.

(iii) Status of other share acquisition rights

Not applicable.

(3) Status of exercise of bonds with share acquisition rights with exercise price revision clause, etc.

Not applicable.

(4) Changes in total number of shares issued, issued capital, etc.

Date	Increase (decrease) in total number of shares issued (Shares)	Balance of total number of shares issued (Shares)	Increase (decrease) in issued capital (Millions of yen)	Balance of issued capital (Millions of yen)	Increase (decrease) in legal capital surplus (Millions of yen)	Balance of legal capital surplus (Millions of yen)
April 1, 2013 to March 31, 2014 (Note)	840,000	120,415,600	210	14,965	210	32,893

Note: The above amounts are due to the exercise of share subscription rights.

(5) Shareholding by shareholder category

As of March 31, 2023

		Shareholding status (Number of shares per share unit: 100 shares)							
	Public	Financial	Financial Financial		U	Foreign investors		T (1	- Shares less than one
	sector in	institutions	business operators	corporations	Companies, etc.	Individuals	etc.	Total	unit (Shares)
Number of shareholders	_	22	41	205	212	56	42,390	42,926	-
Number of shares held (Units)	_	125,190	12,652	739,178	105,649	168	220,931	1,203,768	38,800
Shareholding ratio (%)	_	10.40	1.05	61.41	8.78	0.01	18.35	100.00	_

(6) Major shareholders

As of March 31, 2023

			As of March 51, 2025
Name	Address	Number of shares held (Hundreds of shares)	Ratio of shares held to total number of shares issued (excluding treasury shares) (%)
Takara Holdings Inc.	20 Naginataboko-cho, Shijo-dori Karasuma Higashi-iru, Shimogyo- ku, Kyoto	733,500	60.91
The Master Trust Bank of Japan, Ltd. (Trust Account)	2-11-3 Hamamatsu-cho, Minato- ku, Tokyo	71,145	5.91
Custody Bank of Japan, Ltd. (Trust Account)	1-8-12 Harumi, Chuo-ku, Tokyo	24,898	2.07
STATE STREET BANK WEST CLIENT-TREATY 505234 (Standing proxy: Settlement & Clearing Services Department, Mizuho Bank, Ltd.)	1776 HERITAGE DRIVE, NORTH QUINCY, MA 02171, U.S.A. (2-15-1 Konan, Minato-ku, Tokyo)	6,713	0.56
GOVERNMENT OF NORWAY (Standing proxy: Tokyo Branch, Citibank, N.A.)	BANKPLASSEN 2, 0107 OSLO 1 OSLO 0107 NO 6-27-30, Shinjuku, Shinjuku-ku, Tokyo	6,517	0.54
JP MORGAN CHASE BANK 385781 (Standing proxy: Settlement & Clearing Services Department, Mizuho Bank, Ltd.)	25 BANK STREET, CANARY WHARF, LONDON, E14 5JP, UNITED KINGDOM (2-15-1 Konan, Minato-ku, Tokyo)	6,157	0.51
KIA FUND F149 (Standing proxy: Tokyo Branch, Citibank, N.A.)	MINISTRIES COMPLEX, BLK 3, PO BOX 64, SAFAT 13001, KUWAIT 6-27-30, Shinjuku, Shinjuku-ku, Tokyo	5,490	0.46
STATE STREET BANK AND TRUST COMPANY 505001 (Standing proxy: Settlement & Clearing Services Department, Mizuho Bank, Ltd.)	P.O. BOX 351 BOSTON MASSACHUSETTS 02101 U.S.A. (2-15-1 Konan, Minato-ku, Tokyo)	5,431	0.45
The Dai-ichi Life Insurance Company, Limited	1-13-1 Yurakucho, Chiyoda-ku, Tokyo	5,036	0.42
The Bank of Kyoto, Ltd.	700 Yakushimae-cho, Matsubara- agaru, Karasuma-dori, Shimogyo- ku, Kyoto	5,000	0.42
Total	-	869,888	72.24

Note: Ratio of shares held to total number of shares issued (excluding treasury stock) (%) is rounded off to the second decimal place.

(7) Status of voting rights

(i) Issued shares

```
As of March 31, 2023
```

				As of March 31, 2023
Category	Number of	shares	Number of voting rights	Details
Non-voting shares		_	_	-
Shares with restricted voting rights (treasury shares, etc.)		_	_	_
Shares with restricted voting rights (other)		_	_	_
Shares with full voting rights (treasury shares, etc.)		_	_	_
Shares with full voting rights (other)	Common shares	120,376,800	1,203,768	_
Shares less than one unit	Common shares	38,800	_	_
Total number of shares issued		120,415,600	_	_
Voting rights of all shareholders		_	1,203,768	_

(ii) Treasury shares, etc.

					As of March 31, 2023
Name or title of owner	Address of owner	Proprietary ownership number of shares	Number of shares held in the name of others	Total number of shares held	Ratio of shares held to total number of shares issued (%)
-	-	—	—	—	—
Total	_	_	_	_	_

2. Status of acquisition of treasury shares, etc.

Class of shares, etc.: Not applicable.

- Status of acquisition by resolution of the General Meeting of Shareholders Not applicable.
- (2) Status of acquisition by resolution of the Board of Directors

Not applicable.

(3) Acquisition of shares not based on resolutions of the General Meeting of Shareholders or the Board of Directors

Not applicable.

(4) Status of disposal and holding of acquired treasury shares Not applicable.

3. Dividend policy

The Company views profit returns to shareholders as one of its important management issues, and as a basic policy, returns are provided after comprehensive consideration of a range of factors that include business performance, financial position, and enhancement of internal reserve for aggressive research and development activities. Specifically, on May 11, 2023, the Board of Directors resolved to change the policy of paying dividends of surplus that amount to approximately the upper 30% range of estimated profit calculated without taking into account extraordinary income and losses in the consolidated financial statements, to pay approximately 35% of estimated profit calculated without taking into account extraordinary income and losses in the consolidated financial statements, income and losses in the consolidated financial statements, the pay approximately 35% of estimated profit calculated without taking into account extraordinary income and losses in the consolidated financial statements, starting from the next fiscal year.

The Company's policy is to pay dividends of surplus twice a year in the form of interim dividends and yearend dividends. The decision-making bodies for these dividends are the General Meeting of Shareholders for year-end dividends and the Board of Directors for interim dividends. The Company's Articles of Incorporation stipulate that interim dividends may be paid by a resolution of the Board of Directors with a record date of September 30 of each year.

According to the above policy, for the current fiscal year, the Company has decided to pay a dividend of ¥42.00 per share.

Dividends of surplus for the current fiscal year were as follows.

Resolution date	Total amount of dividends (Millions of yen)	Dividends per share (Yen)
Resolution at the Annual General Meeting of Shareholders held on June 23, 2023	5,057	42.00

Internal reserves will be effectively used to strengthen the Company's financial position and to invest in R&D and capital expenditures, etc. of the Group companies for future development.

4. Status of corporate governance, etc.

- (1) Overview of corporate governance
 - (i) Basic policy regarding corporate governance

Guided by our corporate philosophy of "contributing to the health of humankind through the development of revolutionary biotechnologies such as gene therapy," the Group is working to reform its business structure to overcome the Corona cliff (after-COVID-19 crisis performance cliff) and achieve remarkable growth, and to promote the development of fundamental biologics development technologies through the continuous growth of our Reagents and Instruments business and dramatic growth in the CDMO business. We will develop a business strategy to be a global platformer that plays key role in the infrastructure of the life science industry. In addition, through practice of our corporate philosophy, we will create new value and contribute to the realization of a sustainable society.

- (ii) Summary of corporate governance system and reasons for adopting the system
 - 1) Summary of the system of corporate governance

The Company has adopted a corporate auditor system, and in addition to the General Meeting of Shareholders and the Board of Directors, the Company has an Audit & Supervisory Board and an Accounting Auditor as its corporate bodies. In addition, the Company has established the Nomination and Compensation Committee and the Special Committee on a voluntary basis as advisory bodies to the Board of Directors.

· Directors and Board of Directors

As of the date of submission of the Annual Securities Report, the Board of Directors consists of nine members, including three external Directors. In addition to regular monthly Board of Directors meetings, extraordinary Board of Directors meetings are held as necessary to make decisions on basic management policies, matters stipulated by law, and important management matters, as well as to supervise the execution of duties by Directors.

In addition, by introducing an executive officer system, the Company aims to separate the management oversight function of the Board of Directors from the business execution function of the Executive Officers (nine Executive Officers excluding those concurrently serving as Directors as of the date of submission of the Annual Securities Report), and Executive Officers also attend the Board of Directors meetings as observers to report on the status of execution of duties, thereby strengthening the management's ability to make prompt decisions.

[Directors member composition (As of June 29, 2023)]

Representative Director and President	Koichi Nakao
Director and Vice President	Junichi Mineno
Senior Managing Director	Yoh Hamaoka
Senior Managing Director	Tsuyoshi Miyamura
Senior Managing Director	Katsuhiko Kusakabe
Director	Mutsumi Kimura
Director	Nobuko Kawashima (External Director)
Director	Kazuko Kimura (External Director)
Director	Noriomi Matsumura (External Director)

The Company held Board of Directors meeting 12 times during the current fiscal year and the status of attendance of each Board of Directors members are as follows.

- The eight members, Koichi Nakao, Junichi Mineno, Yoh Hamaoka, Tsuyoshi Miyamura, Masanobu Kimura, Nobuko Kawashima, Kazuko Kimura, and Noriomi Matsumura, attended all of the Board of Directors meetings, 12 times during the current fiscal year.
- Hisashi Omiya, who retired at the close of the 20th Annual General Meeting of Shareholders because of the expiration of term of office, attended all of the Board of Directors meetings, held two times during his administration.

 Mutsumi Kimura, who was newly appointed at the 20th Annual General Meeting of Shareholders, attended all of the Board of Directors meetings, held 10 times during his administration.

In the current fiscal year, the Board of Directors meeting reviewed "Long-Term Management Plan 2026" published on May 11, 2023, and major investment issues, etc. from the perspective of sustainable growth and enhancement of medium- and long-term corporate value in addition to the particulars of laws and articles of association and the regular examination agenda needed for operating group management.

· Audit & Supervisory Board Members and Audit & Supervisory Board

The Audit & Supervisory Board consists of five members, including three external Audit & Supervisory Board Members. In accordance with the audit policy and audit plan formulated by the Audit & Supervisory Board, the Audit & Supervisory Board Members attend meetings of the Board of Directors and other important meetings, receive business reports from Directors and others, inspect important documents, and investigate the status of operations and assets in order to audit the execution of duties by Directors.

[Audit & supervisory board members composition (As of June 29, 2023)]

Audit & Supervisory Board Member Audit & Supervisory Board Member	Akihiko Kita Masahide Tamaki
Audit & Supervisory Board Member	Kunihiko Kamada (External Audit & Supervisory Board Member)
Audit & Supervisory Board Member	Yasuo Himeiwa (External Audit & Supervisory Board Member)
Audit & Supervisory Board Member	Masaaki Makikawa (External Audit & Supervisory Board Member)

The status of activities of Audit & Supervisory Board Members and Audit & Supervisory Board is as written at "(3) Status of audits, (i) Status of audits by Audit & Supervisory Board Members"

Nomination and Compensation Committee

The Company has established the Nominations and Compensation Committee consisting of Independent External Directors under the Board of Directors with the aim of securing the independence and objectivity on the functions of the Board of Directors and providing the adequate involvement.

[Nominations and Compensation Committee composition (As of June 29, 2023)]

Chairperson	Nobuko Kawashima (Independent External Director)
Committee Member	Kazuko Kimura (Independent External Director)
Committee Member	Noriomi Matsumura (Independent External Director)
Committee Member	Koichi Nakao (President & CEO)
Committee Member	Yoh Hamaoka (Senior Managing Director)

[Nomination and Compensation Committee examination agenda]

- · Matters regarding candidates for Director proposed for General Meeting of Shareholders
- Matters regarding revision of the remuneration limits for Directors proposed at General Meeting of Shareholders
- Matters regarding remuneration by Director

The Company held the Nomination and Compensation Committee two times during the current fiscal year and the status of attendance by committee member is as below.

• Five members, Nobuko Kawashima, Kazuko Kimura, Noriomi Matsumura, Koichi Nakao, and Yoh Hamaoka, attended all Nomination and Compensation Committee meetings, held two times during the current fiscal year.

In the current fiscal year, the Nomination and Compensation Committee had reviewed the matters regarding the proposal of candidates for Director and remuneration by Director for the General Meeting of Shareholders from the point of view of sustainable growth and enhancement of medium- and long- term corporate value.

Special Committee

The Company has established the Special Committee which is composed of three or more independent members including external officers under the Board of Directors with the aim of protecting the interests of minority shareholders and providing appropriate involvement.

[Special Committee composition (As of June 29, 2023)]

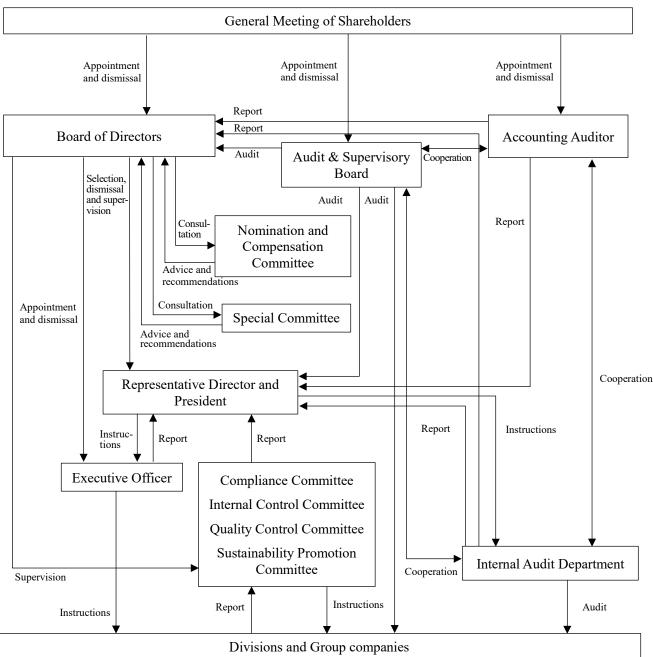
Committee Member	Nobuko Kawashima (Independent External Director)
Committee Member	Kazuko Kimura (Independent External Director)
Committee Member	Noriomi Matsumura (Independent External Director)
Committee Member	Kunihiko Kamada (Independent External Audit & Supervisory Board Member)
Committee Member	Yasuo Himeiwa (Independent External Audit & Supervisory Board Member)
Committee Member	Masaaki Makikawa (Independent External Audit & Supervisory Board Member)

[Special Committee examination agenda]

• Matters regarding important transactions and activities that cause conflicts of interest with the Company's parent company or the subsidiaries and our minority shareholders

The Company did not hold the Special Committee during the current fiscal year, because the Company had no examination agenda.

The Company has entered into an audit contract with Deloitte Touche Tohmatsu LLC and undergoes audits under the Companies Act and the Financial Instruments and Exchange Act. In addition, the Company receives advice from attorneys on corporate management and daily operations as necessary.



2) Reasons for adoption of the corporate governance system

The Company is a company with an Audit & Supervisory Board. As a research and development-oriented company with strong expertise, the Directors who are familiar with our business make decisions flexibly and supervise business execution with a clear sense of ownership and speed, and highly independent external Directors who have experience and knowledge of our business also work with the Audit & Supervisory Board to supervise business execution, and we believe that the current system is optimal for the Company.

- (iii) Other matters regarding corporate governance
 - 1) Status of internal control system, risk management, and systems to ensure appropriateness of operations of subsidiaries

In accordance with Article 362, paragraph 5 of the Companies Act, the Company has adopted a resolution at a meeting of the Board of Directors to establish a system to ensure the appropriateness of business operations, and based on this resolution, the Company has established the following systems.

- a) System to ensure that the execution of duties by Directors and employees complies with laws and regulations and the Articles of Incorporation, and system to ensure the appropriateness of operations of the corporate group consisting of the Company and its parent company and subsidiaries
 - i) The Takara Bio Compliance Committee, chaired by the President & CEO, shall be established and operated as an organization that oversees the compliance activities of the entire Group.
 - ii) The committee ensures that all officers and employees of the Group comply with the Takara Group Compliance Action Guidelines established by the Risk Compliance Committee (to which the Company dispatches members and working members) of Takara Holdings Inc., the parent company of the Company, which is the supervising organization of the committee. The committee shall clearly state the guidelines for legal and social ethics that each and every officer and employee of the Group shall comply with, and shall educate officers and employees of the Group through group training, daily guidance at workplaces, etc.
 - iii) The Company will take a firm stand against antisocial forces by complying with these guidelines, and shall not have any relationship with such forces.
 - iv) The Takara Group Helpline has been established and operated within the General Affairs Department of Takara Holdings, Inc. and by a third-party organization outside Takara Holdings, Inc. to serve as a contact point for reporting when an officer or employee discovers a legal violation or misconduct in the course of Group operations that is impossible or difficult to resolve or prevent through ordinary means and methods in the course of business operations. The Company prohibits the disadvantageous treatment of whistleblowers for the reason of their reporting and makes this known to the entire Group.
 - v) Internal audits are conducted in accordance with the Internal Audit Regulations, and necessary measures shall be taken based on the results of such internal audits in order to ensure the proper execution of duties. The department in charge of internal audits shall be an independent organization to ensure sufficient checks and balances against the audited departments, etc.
 - vi) The Group shall establish, evaluate, and improve company-wide systems to ensure the reliability of financial reporting in compliance with relevant laws and regulations and the listing rules stipulated by the Tokyo Stock Exchange, and will continue to enhance these systems.
 - vii) With respect to the relationship between the Company and its parent company, Takara Holdings, Inc., the Company is subject to the Group Company Management Rules established by Takara Holdings from the perspective of consolidated business management as a holding company and operated for the purpose of maximizing the corporate value of the entire Takara Holdings Group while maintaining the uniqueness and independence of each group company including the Company, and reports regularly to Takara Holdings on matters resolved at the Board of Directors of the Company and the status of business activities of the Company and its subsidiaries.
 - viii) With respect to the relationship between the Company and its subsidiaries, while maintaining the uniqueness and independence of each subsidiary, the Company shall receive regular reports on business activities, and, in principle, hold prior discussions on important matters. In addition, the Company's Audit & Supervisory Board Members and the department in charge of internal audits shall cooperate with each other to conduct regular on-site inspections of subsidiaries and conduct audits from the perspective of ensuring appropriate business execution.
- b) System for storing and managing information on the execution of duties by the Directors

The Company shall establish internal rules concerning guidelines for the preparation, retention period, and management system (including information security system) of records of the execution of duties, such as minutes of General Meetings of Shareholders, minutes of Board of Directors meetings, approval documents (including those approved

by the President), and other approval documents, so that the execution of duties by Directors and employees can be appropriately confirmed after the fact.

- c) Regulations and other systems for managing the risk of loss
 - i) The Takara Bio Compliance Committee oversees the overall risk management of the Group, and under the supervision of the committee, each responsible department shall engage in activities to prevent and mitigate risks in legal and social ethics, product and merchandise safety and quality, health and safety, and other risks surrounding the Group.
 - ii) In the event of an emergency situation, an emergency task force consisting of Executive Officers, headed by the President, shall be established as necessary to deal with the situation in accordance with the business continuity plan.
- d) System to ensure the efficient execution of duties by Directors
 - i) As the basis of the system to ensure the efficient execution of duties by Directors, the Board of Directors shall hold a regular meeting once a month, and extraordinary meetings as necessary.
 - To clarify the internal chain of command and segregation of duties, the Company has established the Rules for Authority and Rules for Dividing Roles and Responsibilities, and establish a system that enables appropriate and prompt decision-making and execution by Directors and employees.
 - Under the supervision and guidance of the Board of Directors or each Director, each responsible department or, if necessary, a cross-divisional project team shall be organized to continuously work on streamlining, speeding up, and computerizing operations to ensure efficient management.
 - iv) Internal audits shall be conducted from the perspective of efficiency, and necessary measures shall be taken based on the results of such internal audits to ensure efficiency in the execution of duties.
 - v) The Company's subsidiaries shall also establish a management system similar to that of the Company.
- e) Matters regarding employees who are requested by Audit & Supervisory Board Members to assist them in the execution of their duties, and matters related to the independence of such employees from Directors

In the event that the Audit & Supervisory Board Members require the establishment of employees to assist them in their duties, the Company shall establish a system to ensure the independence of such employees from Directors with respect to the chain of command, position, treatment of such employees, etc., and assign such employees to assist the Audit & Supervisory Board Members.

- f) System for reporting by Directors and employees to Audit & Supervisory Board Members and other systems to ensure that audits by Audit & Supervisory Board Members are conducted effectively
 - i) In order to gain an understanding of the process of important decision-making and the status of business execution, Audit & Supervisory Board Members have the authority to attend meetings of the Board of Directors and other important meetings, inspect the minutes of Board of Directors meetings, approval documents (including those approved by the President) and other important documents related to business execution, and request explanations from Directors and employees as necessary. In addition, in order to conduct effective and efficient audits, the department in charge of internal audits shall maintain close cooperation with the Audit & Supervisory Board Members.
 - ii) If a Director discovers a fact that may cause significant damage to the Company, he or she shall report it to the Audit & Supervisory Board Members in accordance with laws and regulations. When a Director of a subsidiary of the Company discovers a fact that may cause significant damage to the subsidiary, he or she shall

report it to the Company's Audit & Supervisory Board Members through the department in charge of managing the subsidiary.

- iii) The Directors and Audit & Supervisory Board Members of the Company shall ensure that no person who makes such a report shall be treated disadvantageously by reason of such a report.
- g) Matters regarding the policy for handling expenses or liabilities incurred for executing duties by Audit & Supervisory Board Members

When an Audit & Supervisory Board Member requests advance payment or reimbursement of expenses incurred in the performance of his or her duties, the Company shall promptly dispose of such expenses or liabilities, unless such expenses or liabilities are deemed not necessary for the performance of the Audit & Supervisory Board Member's duties.

2) Overview of limited liability agreements

Pursuant to the provisions of Article 427, paragraph 1 of the Companies Act, the Company stipulates in its Articles of Incorporation that the liability for damages stipulated in Article 423, paragraph 1 of the Companies Act may be limited. Based on these provisions, three external Directors, Nobuko Kawashima, Kazuko Kimura, and Noriomi Matsumura, and three external Audit & Supervisory Board Members, Kunihiko Kamada, Yasuo Himeiwa, and Masaaki Makikawa, have entered into such limited liability agreement with the Company.

Pursuant to this agreement, the defined maximum amount of liability for damages is the minimum liability amount provided for under Article 425, paragraph 1 of the same Act.

3) Overview of a directors and officers liability insurance policy

The Company has entered into a directors and officers liability insurance policy with an insurance company as stipulated in Article 430-3, paragraph 1 of the Companies Act, which covers damages and litigation expenses incurred by the insured due to claims for damages arising from the insured's actions as a Director or officer.

Directors, Audit & Supervisory Board Members, and Executive Officers of the Company are insured under the insurance policy, and the Company bears the total amount of premiums for all insureds.

4) Number of Directors and resolution requirements for election of Directors

The Company's Articles of Incorporation stipulate that the Company shall have no more than 10 Directors. The Company states in it Articles of Incorporation that, pursuant to Article 341 of the Companies Act, resolutions for the election of Directors shall be adopted by a majority of the votes of shareholders present at a General Meeting of Shareholders where shareholders holding one-third or more of the voting rights of shareholders entitled to exercise their voting rights are present. The Company also states in its Articles of Incorporation that cumulative voting shall not be used for the election of Directors.

- 5) Matters normally requiring adoption of a resolution by the General Meeting of Shareholders, which may be decided by the Board of Directors
 - i) Decision-making body for acquisition of treasury shares

The Company's Articles of Incorporation stipulate that the Company may acquire treasury shares through market transactions, etc. by resolution of the Board of Directors pursuant to Article 165, paragraph 2 of the Companies Act. The purpose of this is to enable the execution of flexible capital policies in response to changes in the business environment.

ii) Exemption of Directors and Audit & Supervisory Board Members from liability

Pursuant to Article 426, paragraph 1 of the Companies Act, the Company's Articles of Incorporation stipulate that the Company may, by resolution of the Board of Directors, exempt Directors and Audit & Supervisory Board Members (including former Directors and Audit & Supervisory Board Members) from liability for damages due to negligence of their duties to the extent permitted by law. This is intended to ensure that Directors and Audit & Supervisory Board Members can fully fulfill their expected roles. iii) Organization for determining interim dividends

Pursuant to Article 454, paragraph 5 of the Companies Act, the Company's Articles of Incorporation stipulate that the Company may, by resolution of the Board of Directors, pay dividends from surplus (interim dividends) to shareholders or registered share pledgees whose names appear or are recorded in the final shareholders' register as of September 30 of each year. The purpose of this provision is to return profits to shareholders or registered share pledgees in a timely manner.

6) Requirements for the adoption of special resolutions by the General Meeting of Shareholders

The Company states in its Articles of Incorporation that the adoption of a special resolution based on Article 309, paragraph 2 of the Companies Act shall require that at least one-third of the shareholders entitled to execute voting rights be present, and that an affirmative vote be cast by at least two-thirds of such shareholders present. The purpose of this provision is to better ensure that a quorum is present.

- (2) Information about officers
 - (i) Officers

Men: 12, Women: 2 (Percentage of female officers: 14.3%)

Title and position	Name	Date of birth	Career summary	Term of office	Number of shares held (Hundreds of shares)
Representative Director, President & CEO	Koichi Nakao	June 16, 1962	Apr. 1985Joined Takara Shuzo Co., Ltd.Apr. 2002Director of the CompanyJune 2003Managing DirectorExecutive OfficerExecutive OfficerJune 2004Senior Managing DirectorApr. 2006COO (Chief Operating Officer)June 2007Representative Director and Vice PresidentMay 2009President & CEO (current position)Director and President of Takara Bio USAHoldings Inc. (current position)June 2009Director of Takara Holdings Inc. (current position)June 2015President and Executive Officer (current position)June 2015CEO (Chief Executive Officer) (current position)Apr. 2020CEO (Chief Executive Officer) (current position)Apr. 2021Representative Director of Manufacturing Technology Association of Biologics (current position)	(Note 3)	718
Director and Vice President Executive Vice President	Junichi Mineno	August 13, 1960	 Apr. 1984 Joined Takara Shuzo Co., Ltd. Apr. 2004 General Manager of Center for Cell and Gene Therapy Facility of the Company June 2009 Deputy General Manager of Gene Therapy Business Unit General Manager of Center for Cell and Gene Therapy Facility Apr. 2011 Executive Officer June 2012 Senior Executive Officer June 2015 Senior Executive Officer June 2015 Senior Executive Officer June 2015 Co-Representative Director and Vice Chairman of Takara Korea Biomedical Inc. June 2019 Director Senior Managing Executive Officer Apr. 2020 COO (Chief Operating Officer) Apr. 2022 Executive Vice President (current position) Apr. 2023 Director and Vice President (current position) 	(Note 3)	144

Title and position	Name	Date of birth	Career summary	Term of office	Number of shares held (Hundreds of shares)
Senior Managing Director Senior Managing Executive Officer	Yoh Hamaoka	October 9, 1962	 Apr. 1987 Joined Japan Tobacco Inc. Feb. 2000 Joined Takara Shuzo Co., Ltd. Apr. 2004 Executive Officer of the Company June 2009 Senior Executive Officer Deputy General Manager of Gene Therapy Business Unit Apr. 2017 In charge of Intellectual Property Department General Manager of Business Development Department June 2018 In charge of General Affairs Department Apr. 2019 General Manager of R&D Division Apr. 2020 General Manager of R&D Division Apr. 2021 CFO (Chief Financial Officer) June 2021 Director Senior Managing Executive Officer (current position) 	(Note 3)	169
Senior Managing Director Senior Managing Executive Officer	Tsuyoshi Miyamura	October 20, 1963	 Joned Takara Shuzo Co., Ltd. Jan. 2009 General Manager of Sales Department of the Company June 2009 Executive Officer June 2014 Senior Executive Officer June 2018 Director Dec. 2019 Chairman of Takara Biomedical Technology (Beijing) Co., Ltd. (current position) Mar. 2021 Co-Representative Director and Chairman of Takara Korea Biomedical Inc. (current positic Apr. 2021 CMO (Chief Marketing Officer) Apr. 2022 Chairman of Takara Biotechnology (Dalian) O Ltd. (current position) Senior Managing Executive Officer (current position) Apr. 2023 In charge of CDM Promotion Department, CI Customer Relations Department, Business Development Department, and Manufacturing Departments 1 and 2 (current position) June 2023 Senior Managing Director (current position) 	Co.,	120
Senior Managing Director Senior Managing Executive Officer	Katsuhiko Kusakabe	June 1, 1961	Apr. 1986 Joined Takara Shuzo Co., Ltd. June 2017 Executive Officer of the Company Apr. 2020 Deputy General Manager of Manufacturing Division Apr. 2021 General Manager of Manufacturing Managem Division June 2021 Senior Executive Officer Apr. 2023 Senior Managing Executive Officer (current position) In charge of Manufacturing Control Department (current position) General Manager of Technical Training Center (current position) June 2023 Senior Managing Director (current position)	(Note 3)	30
Director	Mutsumi Kimura	February 3, 1963	Apr. 1985Joined Takara Shuzo Co., Ltd.Apr. 2002Director of the CompanyJune 2004Managing DirectorJune 2007Senior Managing DirectorMay 2009Director and Vice PresidentJune 2009Representative Director and Vice PresidentJune 2014Director of Takara Holdings Inc., Senior Managing Director and Vice President or Takara Holdings Inc.June 2016Representative Director and Vice President or Takara Holdings Inc.June 2017Director of Takara Shuzo Co., Ltd. (current position)July 2017Representative Director and President of Takara Shuzo International Co., Ltd.June 2018Representative Director and President of Takara Holdings Inc. (current position)Apr. 2020Director of Takara Shuzo International Co., L (current position)June 2022Director (current position)	f (Note 3) ara ara	505

Title and position	Name	Date of birth	Career summary	Term of office	Number of shares held (Hundreds of shares)
Director (External Director)	Nobuko Kawashima (Name as shown on the family register: Nobuko Yokoyama)	October 27, 1962	Apr. 1986 Joined The Long-Term Credit Bank of Japan, Limited (currently SBI Shinsei Bank, Limited) Sept. 1987 Joined Dentsu Communication Institute Inc. Sept. 1995 Research fellow at the Centre for Cultural Polio Studies of the University of Warwick Apr. 1999 Full-time lecturer with the Faculty of Economia at Doshisha University Apr. 2004 Professor with the Faculty of Economics at Doshisha University (current position) June 2016 Director of the Company (current position) June 2021 Outside Director of TOKAI Holdings Corporat (current position)	cs (Note 3)	_
Director (External Director)	Kazuko Kimura	May 1, 1951	Apr. 1976 Safety and Environmental Health Bureau, Ministry of Health and Welfare (currently Ministry of Health, Labour and Welfare) Apr. 1979 Pharmaceutical Affairs Bureau, Ministry of Health and Welfare (currently Ministry of Hea Labour and Welfare) July 1996 Pharmaceutical Department of World Health Organization (on secondment) July 1999 Organization for Pharmaceutical Safety and Research (on secondment) Apr. 2000 Professor of International Medical Research Laboratory, Institute of Medical, Pharmaceutic and Health Sciences, Kanazawa University June 2013 Director (Outside Director) of Alfresa Holding Corporation Sept. 2013 Representative Director of Medicines Security Workshop (current position) Apr. 2017 Professor Emeritus of Kanazawa University Oct. 2017 Specially Appointed Professor of Graduate School of Medical Sciences, National University June 2019 Director of the Company (current position) June 2021 Outside Director of Mitsubishi Logistics Corporation (current position)	al (Note 3) s	
Director (External Director)	Noriomi Matsumura	July 10, 1971	 May 1998 Medical Staff with Department of Obstetrics an Gynecology at Hyogo Prefectural Amagasaki Hospital Apr. 2000 Medical Staff with Department of Obstetrics an Gynecology at Toyooka Public Hospital Sept. 2002 Medical Staff with Department of Obstetrics an Gynecology at Kyoto University Hospital Apr. 2007 Clinical Assistant Professor with Department of Obstetrics and Gynecology at National University Corporation Kyoto University Hospital Apr. 2008 Assistant Professor with Department of Obstet and Gynecology at National University Corporation Kyoto University Hospital Dec. 2012 Lecturer with Maternal and Perinatal Care Uni National University Corporation Kyoto University Hospital Aug. 2013 Associate Professor with Department of Gynecology and Obstetrics at National University Corporation Kyoto University Hospital Aug. 2017 Professor with Department of Gynecology of Faculty of Medicine at Kindai University (current position) June 2017 Vice Chairperson of Board Certification Committee of Japan Society of Obstetrics and Gynecology (current position) Dec. 2018 Director and TR Committee Member, Japaness Gynecologic Oncology Group (current position) June 2020 Director of the Company (current position) June 2020 Director of the Company (current position) 	nd f ity ics at (Note 3)	

Title and position	Name	Date of birth	Career summary		Term of office	Number of shares held (Hundreds of shares)
Audit & Supervisory Board Member	Akihiko Kita	September 10, 1959	Apr. 2014 Executive Officer General Manager of Functional Foods Department, General Manager of Kusunoki Plant June 2016 Audit & Supervisory Board Member (current		(Note 6)	16
Audit & Supervisory Board Member	Masahide Tamaki	February 28, 1960	Apr. 1983 Apr. 2005 Apr. 2007 June 2009 Apr. 2015 June 2016 June 2019	Apr. 2005 General Manager of Sales Department of the Company Apr. 2007 Executive Officer June 2009 Deputy General Manager of Genetic Engineering Research Business Unit Apr. 2015 General Manager of AgriBio Business Unit June 2016 Senior Executive Officer		60
Audit & Supervisory Board Member (External Audit & Supervisory Board Member)	Kunihiko Kamada	May 16, 1960	Apr. 1992 Registered as an attorney (Osaka Bar Association) Mar. 1993 Registered as a patent attorney Apr. 2007 Part-time Lecturer at Meijo University Jan. 2011 Employee of Daiichi Legal Professional Corporation (current position) June 2016 Audit & Supervisory Board Member of the Company (current position)		(Note 4)	_
Audit & Supervisory Board Member (External Audit & Supervisory Board Member)	Yasuo Himeiwa	November 5, 1953	Aug. 1994 Jan. 1996 Feb. 2001 Sept. 2003 July 2009 May 2015	Joined Pete Marwick Mitchell Accountants (currently KPMG) Registered as a Japanese Certified Public Accountant Director in charge of Europe of KPMG Project Japan Employee of Century Audit Corporation (currently Ernst & Young ShinNihon LLC) Representative Partner of Shin Nihon & Co. (currently Ernst & Young ShinNihon LLC) Partner of KPMG AZSA & Co. (currently KPMG AZSA LLC) General Manager of Osaka GJP (Global Japanese Practice) Office, KPMG AZSA & Co. (currently KPMG AZSA LLC) Chairman of National Partners Association of KPMG AZSA LLC President of Himeiwa Certified Public Accountant Office (current position) Audit & Supervisory Board Member of the Company (current position) Outside Member of the Board (Member of Audit & Supervisory Committee) of Sharp Corporation (current position) Outside director (auditing committee member) of IDEC CORPORATION Outside director (full-time auditing committee member) of IDEC CORPORATION (current position)	(Note 4)	

Title and position	Name	Date of birth	Career summary Term of office	Number of shares held (Hundreds of shares)
Audit & Supervisory Board Member (External Audit & Supervisory Board Member)	Masaaki Makikawa	January 1, 1952	Apr. 1996Professor with the Department of Robotics of the Faculty of Science and Engineering at Ritsumeikan UniversityApr. 2003Head of the Liaison Office of Biwako-Kusatsu Campus at Ritsumeikan UniversityApr. 2005Head of the Research Center for Sport and Health Science at Ritsumeikan UniversityApr. 2007Executive Director of the Institute of Science and Technology at Ritsumeikan UniversityApr. 2011Visiting Professor with the Graduate School of Medicine at Osaka University (current position)Apr. 2012Dean of the Research Division at Ritsumeikan UniversityApr. 2017Special Professor with the Faculty of Science and Engineering at Ritsumeikan UniversityJune 2017Audit & Supervisory Board Member of the Company (current position)July 2017Special Professor with the Faculty of Science and Engineering (Assistant Director) at Ritsumeikan UniversityApr. 2021President of Osaka Hatsushiba Trust (current position)Apr. 2021President of Cosaka Hatsushiba Trust (current position)Apr. 2021President of Research Organization of Science and Technology at Ritsumeikan UniversityApr. 2021President of Cosaka Hatsushiba Trust (current position)Apr. 2021President of Research Organization of Science and Technology at Ritsumeikan UniversityApr. 2021President of Cosaka Hatsushiba Trust (current position)Apr. 2021President of Cosaka Hatsushiba Trust (current position)Apr. 2021President of Cosaka Hatsushiba Trust (current position)Apr. 2022Assistant Director of Ritsumeikan University (
			Total	1,762

Notes: 1. Three Directors, Nobuko Kawashima, Kazuko Kimura, and Noriomi Matsumura, are external Directors.

- 2. Three Audit & Supervisory Board Members, Kunihiko Kamada, Yasuo Himeiwa, and Masaaki Makikawa, are external Audit & Supervisory Board Members.
- 3. From the close of the Annual General Meeting of Shareholders held on June 23, 2023 to the close of the Annual General Meeting of Shareholders to be held in June 2024.
- 4. From the close of the Annual General Meeting of Shareholders held on June 23, 2020, to the close of the Annual General Meeting of Shareholders to be held in June 2024.
- 5. From the close of the Annual General Meeting of Shareholders held June 24, 2021, to the close of the Annual General Meeting of Shareholders to be held in June 2025.
- 6. From the close of the Annual General Meeting of Shareholders held on June 23, 2023, to the close of the Annual General Meeting of Shareholders to be held in June 2027.
- 7. The Company has introduced an executive officer system to promote further activation of the Board of Directors and to improve management efficiency by separating the decision-making and business execution supervision functions of the Board of Directors from the business execution functions of each department. The Company has 14 Executive Officers, nine of whom, excluding the above five Directors who concurrently serve as Executive Officers, are as follows.

Senior Executive Officer	In charge of Quality Assurance Administration Departments 1 and 2, the Regulatory and Pharmacovigilance Department	Masanobu Kimura
Senior Executive Officer	In charge of SCM Department and Administration Department of Subsidiaries and Associates	Kyoko Nakajima
Senior Executive Officer	In charge of Sales Departments 1 and 2, Product Management Department	Akira Kodera
Executive Officer	In charge of General Affairs Department and General Manager of Human Resources Department	Noritaka Nishiwaki
Executive Officer	In charge of Quality Test Center 1-3, General Manager of QC Department	Nobuto Koyama
Executive Officer	In charge of Corporate Administration Department, Finance & Accounting Department, Business Support Department, and PR & IR Department	Takuya Kakemi

In charge of Intellectual Property Department, Project Management Department, Technology Development Center, and Product Development Center	Tatsuji Enoki
In charge of Genome Analysis Center 1, General Manager of Genome Analysis Center 2	Akiyuki Sato
Director & COO of Takara Bio USA, Inc., President & CEO of Takara Bio Europe S.A.S.	Hiroki Tomohisa
	 Project Management Department, Technology Development Center, and Product Development Center In charge of Genome Analysis Center 1, General Manager of Genome Analysis Center 2 Director & COO of Takara Bio USA, Inc.,

8. Takara Shuzo Co., Ltd. changed its name to Takara Holdings Inc. on April 1, 2002.

(ii) External officers

The Company has three external Directors and three external Audit & Supervisory Board Members.

Three external Directors, Nobuko Kawashima, Kazuko Kimura, and Noriomi Matsumura, and three external Audit & Supervisory Board Members, Kunihiko Kamada, Yasuo Himeiwa, and Masaaki Makikawa, have no personal, capital, or business relationship with the Company or any other relationship that could cause a conflict of interest with general shareholders, and we believe that they are independent from the Company.

External Director Nobuko Kawashima is, as of the date of submission of this report, a Professor at Doshisha University and an Outside Director of TOKAI Holdings Corporation, but there is no material relationship between these entities and the Company.

External Director Kazuko Kimura is, as of the date of submission of this report, a Representative Director of Medicines Security Workshop, and an Outside Director of Mitsubishi Logistics Corporation, but there is no material relationship between these entities and the Company.

External Director Noriomi Matsumura is a Professor of Department of Obstetrics and Gynecology of Faculty of Medicine at Kindai University, as of the date of submission of this report, but there is no material relationship between the said educational corporation and the Company.

External Audit & Supervisory Board Member Kunihiko Kamada is an employee of Daiichi Legal Professional Corporation as of the date of submission of this report, but there is no material relationship between the said law firm and the Company.

External Audit & Supervisory Board Member Yasuo Himeiwa is a President of Himeiwa Certified Public Accountant Office, an Outside Member of the Board (Member of Audit & Supervisory Committee) of Sharp Corporation, and an Outside director (full-time auditing committee member) of IDEC CORPORATION as of the date of submission, but there is no material relationship between these entities and the Company.

External Audit & Supervisory Board Member Masaaki Makikawa is an Assistant Director of Ritsumeikan University, a Visiting Professor of Research Organization of Science and Technology at Ritsumeikan University, and the President of Osaka Hatsushiba Trust as of the date of submission of this report, but there is no material relationship between these entities and the Company.

The Company has designated three external Directors, Nobuko Kawashima, Kazuko Kimura, and Noriomi Matsumura, and three external Audit & Supervisory Board Members, Kunihiko Kamada, Yasuo Himeiwa, and Masaaki Makikawa, as independent officers as stipulated by the Tokyo Stock Exchange, and has notified the exchange of such designation.

The Company has established criteria for independence from the Company to appoint external Directors and external Audit & Supervisory Board Members and the details on the criteria are as follows.

[Criteria for independence of external officers]

External officers who do not meet any of the following criteria are judged to be independent.

1) A person who is currently a director, auditor, manager, or other employee of the parent company of the Company

- 2) A person who has been a director, auditor, manager, or other employee of the parent company of the Company in the past
- 3) A person who is currently a director, auditor, manager, or other employee of a sister company of the Company
- 4) A person who has been a director, auditor, manager, or other employee of a sister company of the Company in the past
- 5) A person whose major business partner is the Company or its subsidiary (a person who has received from the Company or its subsidiary a payment of 2% or more of the person's annual consolidated gross sales for the most recent fiscal year) or a parent company or significant subsidiary of the person, or an executive director, executive officer, corporate officer, or manager or other employee of the relevant company if such person is a company.
- 6) A person whose major business partner has been the Company or its subsidiary (a person who has received from the Company or its subsidiary a payment of 2% or more of the person's annual consolidated gross sales for the most recent fiscal year) in any of the three fiscal years preceding the most recent fiscal year, or a parent company or significant subsidiary of the person, or an executive director, executive officer, corporate officer, or manager or other employee of the relevant company if such person is a company.
- 7) A person who is a major business partner of the Company (a person who has made payments to the Company of 2% or more of the Company's annual consolidated gross sales in the most recent fiscal year) or a parent company or significant subsidiary of the person, or an executive director, executive officer, corporate officer, or manager or other employee of the relevant company if such person is a company.
- 8) A person who has been a major business partner of the Company in any of the three fiscal years preceding the most recent fiscal year (a person who has made payments to the Company of 2% or more of the Company's annual consolidated gross sales in the most recent fiscal year of the subject fiscal year) or a parent company or significant subsidiary of the person, or an executive director, executive officer, corporate officer, or manager or other employee of the relevant company if such person is a company.
- 9) Directors (limited to those in charge of business execution) or other executives (an officer, employee or servant who executes the business of relevant organization) of organizations (for example, public interest incorporated foundation, public interest incorporated association, nonprofit corporation, etc.) that have received donations or grants from the Company or its subsidiaries averaging more than ¥10 million per year for the past three years
- 10) A person who was a director, auditor, accounting advisor, executive officer, or corporate officer of a company that accepts directors (whether full-time or part-time) from the Company or its subsidiaries, or its parent company or subsidiaries
- 11) A person who is a director, auditor, accounting advisor, executive officer, corporate officer, manager, or other employee of financial institutions or other major creditors (hereinafter, "major creditors, etc."), or their parent companies or material subsidiaries, that are essential to the Company's financing and on which the Company depends to the extent that there is no alternative
- 12) A person who has been a director, auditor, accounting advisor, executive officer, corporate officer, manager, or other employee of the Company's current major creditors, etc., or its parent company or material subsidiary in the past three years
- 13) A person who is currently a certified public accountant (or certified tax accountant) or a member, partner, or employee of an auditing firm (or certified tax accountant firm) that is an accounting auditor or accounting advisor of the Company or its subsidiary
- 14) A person who has been a certified public accountant (or certified tax accountant) or a member, partner or employee of an auditing firm (or certified tax accountant firm) that has been an accounting auditor or accounting advisor of the Company or its subsidiary in the past three years, and who has been actually in charge of auditing work (except for auxiliary involvement) for the Company or its subsidiary (including those who are currently retired or have left the institution)

- 15) Lawyers, certified public accountants, certified tax accountants, or other consultants who do not fall under 13) or 14) above and who have received, on average, annual monetary or other financial benefits of ¥10 million or more from the Company or its subsidiaries in the past three years, other than remuneration for officers
- 16) A person who is a member, partner, associate or employee of a law firm, auditing firm, tax accounting firm, consulting firm or other professional advisory firm that does not fall under 13) or 14) above and whose principal client is the Company or its subsidiaries (a firm that has received, on average, 2% or more of the firm's consolidated gross sales from the Company or that company in the past three fiscal years)
- 17) A person whose spouse or a relative within the second degree of kinship falls under any of the above categories 1) through 16)
- 18) A person who may permanently have a substantial conflict of interest with the Company's general shareholders as a whole due to circumstances other than those considered in 1) through 17) above
- (iii) Coordination between supervision or auditing by external Directors or external Audit & Supervisory Board Members and internal audits, audits by Audit & Supervisory Board Members and accounting audits, and relationship with divisions involved in internal control

When convening a meeting of the Board of Directors, external Directors and external Audit & Supervisory Board Members are provided with agenda items and other relevant materials in advance, and explanations are provided by the Director in charge, etc., as necessary.

External Directors receive reports on internal audits, audits by Audit & Supervisory Board Members, and accounting audits through the Board of Directors, and fulfill their function of management supervision of Directors from a standpoint independent of business execution.

External Audit & Supervisory Board Members receive reports on internal audits through the Board of Directors, conduct audits in cooperation with Audit & Supervisory Board Members, and directly receive reports on audit plans, audit status, and audit results from the Accounting Auditor, thereby fulfilling the function of auditing the execution of duties by the Directors from an objective and neutral standpoint.

- (3) Status of audits
 - (i) Status of audits by Audit & Supervisory Board Members

The Company's Audit & Supervisory Board consists of five Audit & Supervisory Board Members, three of whom are external Audit & Supervisory Board Members. The status of each Audit & Supervisory Board Member and the percentage of attendance at the Audit & Supervisory Board meetings held during the fiscal year under review are as follows.

Title and position	Name	Career summary, etc.	Number of meetings attended
Audit & Supervisory Board Member	Akihiko Kita	Akihiko Kita has experience in the development, manufacturing control, production, and quality assurance of the AgriBio business, and has been engaged in the overall management of overseas subsidiaries as the President of Takara Biotechnology (Dalian) Co., Ltd. and as a Director of Takara Biomedical Technology (Beijing) Co., Ltd.	13/13 (100%)
Audit & Supervisory Board Member	Masahide Tamaki	Masahide Tamaki is engaged in sales, logistics, and purchasing of products and services in the Bioindustry business, and has experience in overall management of subsidiaries in the AgriBio business.	13/13 (100%)
External Audit & Supervisory Board Member	Kunihiko Kamada	Kunihiko Kamada is qualified as an attorney-at-law and has considerable knowledge of corporate legal affairs.	13/13 (100%)
External Audit & Supervisory Board Member	Yasuo Himeiwa	Yasuo Himeiwa is qualified as a certified public accountant and has considerable knowledge of finance and accounting.	12/13 (92%)
External Audit & Supervisory Board Member	Masaaki Makikawa	Masaaki Makikawa has experience and expertise in the fields of medical engineering and bioengineering, having supervised research for national projects and undertaken many industry-academia collaborative projects such as commissioned research and joint research.	13/13 (100%)

The detailed matters shared and discussed by the Audit & Supervisory Board and a summary of auditing activities are as follows.

Detailed matters shared and discussed by the Audit & Supervisory Board

- · Audit policy, audit plan, audit method, and work assignment
- Evaluation of the Accounting Auditor
- Status of audit by the Audit & Supervisory Board Members
- Preparation of audit report

Table 1.	Summary	of audit	activities
----------	---------	----------	------------

(1) Director	Attendance at Board of Directors meetings		
	Periodic exchanges of opinions with the Representative Director		
	Hearing of important management matters		
(2) Business execution	Hearing of business execution from Directors and employees, etc., and attendance at other important meetings		
	Conducting audits of consolidated subsidiaries		
	Investigation of business and property conditions		
(3) Internal audits	Inspection and investigation of important documents (approval documents, company seal request forms, minutes of important meetings, contracts, etc.)		
	Attendance at audits and inspections by the Internal Audit Department		
	Daily exchange of opinions with the Internal Audit Department		
(4) Accounting	Hearing of audit plans, quarterly review reports, and audit result reports		
audits	Receipt of notices and exchange of opinions on the system for performing duties of the Accounting Auditor		
	Implementation of evaluation of the Accounting Auditor		

Audit & Supervisory Board Members conducted the audit activities listed in Table 1, and the contents of these activities were shared with the external Audit & Supervisory Board Members.

The external Audit & Supervisory Board Members attended meetings of the Board of Directors and other important meetings, and exchanged opinions with management and the Accounting Auditor. They also attended meetings of the Audit & Supervisory Board to receive reports from the Audit & Supervisory Board Members on the status of other important meetings, as well as on the status and

results of audits, and gathered necessary information and expressed their opinions as necessary by utilizing their professional knowledge and background.

(ii) Internal audits

Internal audits at the Company are conducted by the Internal Audit Department (4 members), which is independent from the business execution divisions and directly supervised by the President & CEO. The Internal Audit Department conducts internal audits on general operations of the Company and subsidiaries from the point of view of legality and legal compliance, in cooperation with Audit & Supervisory Board, and also works to enhance the internal control and internal checks and balances by evaluating the status of developing and operating internal control regarding financial reports, and regularly reports the results to the Company President, Board of Directors, Audit & Supervisory Board, etc. There has been a system to direct reported problems to the responsible department to ensure that appropriate improvements are made. Since fiscal 2023, the Internal Audit Department has ensured collaboration between the Internal Audit Department and Directors and Audit & Supervisory Board Members by reporting directly to the Board of Directors twice a year and the Audit & Supervisory Board on a regular basis.

- (iii) Accounting audits
 - 1) Name of auditing corporation

Deloitte Touche Tohmatsu LLC

2) Length of continuous auditing

Since 1968 (including the period of continuous auditing at Takara Shuzo Co., Ltd. prior to the establishment of the Company)

3) Certified public accountants who conducted audits

Takashi Iwabuchi, Designated Limited Partner, Certified Public Accountant

Yuya Minobe, Designated Limited Partner, Certified Public Accountant

4) Assistant accountants who participated in audits

Seven certified public accountants and 17 others

5) Policy and reason for selecting the audit corporation

In selecting an audit corporation, we make a comprehensive judgment based on the following main considerations, taking into account the nature and scale of our business.

- Continued adequacy of the quality control system
- High level of independence and expertise
- Reasonableness and appropriateness of audit fees
- The corporation has an audit system that can provide support on a global basis
- 6) Evaluation of audit corporation by Audit & Supervisory Board Members and Audit & Supervisory Board

In accordance with the Accounting Auditor Evaluation Standards, our Audit & Supervisory Board Members and the Audit & Supervisory Board evaluate the auditing corporation each fiscal year through reports from the Finance & Accounting Department on the status of audit implementation and through periodic exchanges of opinions with the auditing corporation and hearing confirmation items.

As a result, we have determined not to dismiss and to reappoint Deloitte Touche Tohmatsu LLC, our current auditing firm.

(iv) Details of audit fee, etc.

	Fiscal year ended	1 March 31, 2022	Fiscal year ended March 31, 2023		
Category	Fees for audit certification services (Millions of yen)	Fees for non-audit services (Millions of yen)	Fees for audit certification services (Millions of yen)	Fees for non-audit services (Millions of yen)	
Reporting company	51	5	51	2	
Consolidated subsidiaries	_	_	_	_	
Total	51	5	51	2	

Non-audit services for the Company include advice and guidance on compliance with climate-related financial disclosures.

2) Remuneration to the same network as independent auditors (excluding remuneration to Deloitte Tohmatsu Group (1))

	Fiscal year ended	March 31, 2022	Fiscal year ended March 31, 2023		
Category	Fees for audit certification services (Millions of yen)	Fees for non-audit services (Millions of yen)	Fees for audit certification services (Millions of yen)	Fees for non-audit services (Millions of yen)	
Reporting company	_	2	_	7	
Consolidated subsidiaries	120	32	139	32	
Total	120	35	139	39	

Non-audit services for the Company and its consolidated subsidiaries include tax advisory services, etc.

3) Details of other major remuneration for audit certification services

Not applicable.

4) Policy on determining audit fee

The Company does not have a clear policy for determining the audit fee for independent auditors. However, the Company receives an explanation of the details of the estimated amount of the audit fee presented by the auditing corporation, and determines the amount after discussion and with the consent of the Audit & Supervisory Board.

5) Reasons for approval of the Accounting Auditor remuneration by the Audit & Supervisory Board

The Audit & Supervisory Board, after receiving necessary materials and reports from the Directors, relevant internal departments, and the Accounting Auditor, and after reviewing the details of the audit plan of the Accounting Auditor, the performance of its duties during the previous fiscal year, and the basis for the calculation of the remuneration estimate, has decided to consent to the remuneration for the Accounting Auditor as stipulated in Article 399, paragraph 1 of the Companies Act.

- (4) Remuneration, etc. for officers
 - (i) Matters concerning the policy for determining the amount of remuneration, etc. for officers as well as the method of calculation thereof
 - 1) Basic policy

The Company's basic policy regarding remuneration for officers is an annual salary-based remuneration system designed to promote excellent human resources as managers, to motivate them more strongly to execute management strategies, and to further increase corporate value.

The amount of remuneration for officers is determined within the remuneration limits resolved at the Annual General Meeting of Shareholders, based on the method of performance

evaluation approved by the Board of Directors on December 16, 2019, taking into consideration their position and their contribution to the company's performance, and is paid at a certain time each month.

The amount of remuneration for Directors is determined by the President & CEO Koichi Nakao, who is authorized by the Board of Directors, with advice and recommendations from the Nomination and Compensation Committee, which is established voluntarily by the Company. This is because the Company has introduced a target management system for the evaluation of the divisional performance of its Executive Directors, and the targets in the divisional performance evaluation include not only division-specific quantitative targets but also qualitative targets, and the President & CEO implements the performance evaluation. The Board of Directors believes that this method will promote excellent human resources as managers and motivate them to execute management strategies more strongly and further increase corporate value.

2) Remuneration system

Remuneration for Executive Directors consists of a fixed salary and a variable salary linked to the company's performance and other factors to reflect their responsibilities as Directors and their contribution to corporate performance. The fixed salary is 50% of the amount of remuneration for the previous fiscal year, and the variable salary is determined based on the company-wide and divisional performance evaluations, using 50% of the amount of remuneration for the previous fiscal year as the basis for calculating the variable salary.

Remuneration for Directors and Audit & Supervisory Board Members who are independent of the execution of business operations is fixed salary only, within the limit of remuneration resolved at the Annual General Meeting of Shareholders.

3) Calculation method of variable salary

The calculation method of variable salary for Executive Directors is as follows.
--

Total variable salary (Ratio 50%)	Overall performance evaluation (Ratio 25%)	Divisional performance evaluation (Ratio 25%)
Calculation method	 (Previous year's annual salary × consolidated operating profit to budget ratio (%) × 10%) + (previous year's annual salary × non-consolidated operating profit to budget ratio (%) × 10%) + previous year's annual salary × non-consolidated operating profit to previous year ratio (%) × 5%) (Note) Figures (%) for ratio to the budget and previous year are handled as follows. If the figures are within 100% ±5% of the budget or the previous year's figures, they remain unchanged. If the figures are over 100% ±5% of the budget or the previous year's figures, the figures are added or subtracted by 1% in increments of 5% for the portion exceeding ±5% of the budget or the previous year's ratio. The lower limit of the ratio to the budget and previous year is 90%, and the upper limit is 110%. 	Previous year's annual salary × department performance evaluation coefficient (five-level evaluation: lower limit 80% to upper limit 120%) × 25% (Note) The department performance evaluation coefficient will fluctuate within the range of 80% to 120% based on the five-level evaluation according to the degree of achievement of targets under the target management system.
Reasons for selection of indicators, etc.	Operating profit is positioned as the Company's most important management indicator.	We have introduced a target management system to clarify the responsibility of the Executive Directors for the results of the divisions for which they are in charge. Targets in the evaluation of divisional performance include not only division-specific quantitative targets but also qualitative targets.
Results	Consolidated operating profit 110% of budget Non-consolidated operating profit 110% of budget, 110% of the previous year's level	The President & CEO made a comprehensive evaluation based on individual interviews between the Executive Directors and the President & CEO.

4) Resolution of the General Meeting of Shareholders regarding the remuneration for officers

The details of the resolution of the General Meeting of Shareholders regarding remuneration for officers are as follows.

a) Date of the resolution of the General Meeting of Shareholders

June 23, 2017

b) Director

Fixed remuneration amount

Up to ¥184.8 million per year (including up to ¥30 million for external Directors)

Performance-linked remuneration amount

Up to 5% of consolidated operating profit for the previous fiscal year per year

Number of Directors eligible for remuneration

8

c) Audit & Supervisory Board Members

Fixed remuneration amount

Up to ¥72 million per year

Number of Audit & Supervisory Board Members eligible for remuneration

- 5
- (ii) Total amount of remuneration, etc., total amount of remuneration, etc. by type and number of payees by category of officers

	Total amount of	Total amou	Number of			
Category of officers	remuneration, etc. (Millions of yen)	Fixed remuneration	Performance- linked remuneration	Retirement benefits	Of which, non- monetary remuneration, etc.	eligible officers
Directors (Excluding external Directors)	257	117	133	5	_	7
Audit & Supervisory Board Members (Excluding external Audit & Supervisory Board Members)	33	33	Ι	l	_	2
External Directors	21	21	_	_	-	3
External Audit & Supervisory Board Members	22	22	_	_	_	3

Note: The above includes one Director who retired at the conclusion of the 20th Annual General Meeting of Shareholders held on June 24, 2022.

(iii) Total amount of consolidated remuneration, etc. by officer

The total amount of consolidated remuneration, etc. by officer is not stated because there is no officer whose amount is \$100 million or more.

(iv) Significant employee salaries of officers who also serve as employees

The Company does not have any officers who concurrently serve as employees.

- (5) Share ownership
 - (i) Policy and concept of the classification of investment shares

The Company does not currently hold any cross-shareholdings for purposes other than pure investment, and it is the Company's basic policy not to hold such shares in the future.

- (ii) Investment shares whose purpose of holding is other than pure investment Not applicable.
- (iii) Investment shares whose purpose of holding is pure investment Not applicable.

V. Financial information

1. Preparation policy of the consolidated and non-consolidated financial statements

- (1) The consolidated financial statements of the Company are prepared in accordance with the Ordinance on Terminology, Forms and Preparation Methods of Consolidated Financial Statements (Ordinance of the Ministry of Finance No. 28 of 1976).
- (2) The non-consolidated financial statements of the Company are prepared in accordance with the Ordinance on Terminology, Forms and Preparation Methods of Financial Statements, etc. (Ordinance of the Ministry of Finance No. 59 of 1963; hereinafter the "Ordinance on Financial Statements, etc.").

The Company is qualified as a company submitting financial statements prepared in accordance with special provision and has prepared financial statements pursuant to the provisions of Article 127 of the Ordinance on Financial Statements, etc.

2. Audit certification

In accordance with the provisions of Article 193-2, paragraph 1 of the Financial Instruments and Exchange Act, the consolidated financial statements for the fiscal year under review (from April 1, 2022 to March 31, 2023) and the non-consolidated financial statements for the fiscal year under review (from April 1, 2022 to March 31, 2023) were audited by Deloitte Touche Tohmatsu LLC.

3. Special efforts to ensure the appropriateness of consolidated financial statements, etc.

The Company takes special measures to ensure the appropriateness of its consolidated financial statements, etc. Specifically, the Company is a member of the Financial Accounting Standards Foundation in order to grasp the content of accounting standards, etc., and to establish a system to appropriately respond to revisions of accounting standards, etc.

1. Consolidated financial statements, etc.

(1) Consolidated financial statements

(i) Consolidated balance sheet

(Millions of yen)

	As of March 31, 2022	As of March 31, 2023	
Assets			
Current assets			
Cash and deposits	23,633	51,847	
Notes receivable - trade	466	244	
Electronically recorded monetary claims - operating	1,231	984	
Accounts receivable - trade	16,147	11,338	
Merchandise and finished goods	18,966	6,248	
Work in process	1,361	1,125	
Raw materials and supplies	3,738	3,714	
Other	2,637	2,184	
Allowance for doubtful accounts	(40)	(118	
Total current assets	68,141	77,569	
Non-current assets			
Property, plant and equipment			
Buildings and structures	*1 23,553	*1 28,098	
Accumulated depreciation	(5,937)	(7,064	
Buildings and structures, net	17,615	21,034	
Machinery, equipment and vehicles	*1 7,626	*1 8,384	
Accumulated depreciation	(4,147)	(4,883	
Machinery, equipment and vehicles, net	3,479	3,500	
Tools, furniture and fixtures	*1 9,530	*1 10,569	
Accumulated depreciation	(5,516)	(6,229	
Tools, furniture and fixtures, net	4,014	4,340	
Land	8,413	8,654	
Leased assets	756	756	
Accumulated depreciation	(125)	(178	
Leased assets, net	631	578	
Construction in progress	1,519	2,102	
Other	885	2,102	
Accumulated depreciation	(161)	(246	
Other, net	723	745	
Total property, plant and equipment	36,395	40,956	
Intangible assets	(200	((74	
Goodwill	6,309	6,674	
Technology assets	1,523	1,011	
Other	*1 1,326	*1 1,360	
Total intangible assets	9,159	9,047	
Investments and other assets	1.520	1.0/7	
Deferred tax assets	1,539	1,067	
Retirement benefit asset	123	93	
Other	352	466	
Total investments and other assets	2,015	1,627	
Total non-current assets	47,571	51,632	
Total assets	115,712	129,202	

	As of March 31, 2022	As of March 31, 2023
Liabilities		
Current liabilities		
Notes and accounts payable - trade	1,959	2,323
Lease liabilities	137	151
Accounts payable - other	4,443	4,405
Income taxes payable	5,498	672
Provision for bonuses	923	1,065
Other	4,418	5,756
Total current liabilities	17,380	14,375
 Non-current liabilities		
Lease liabilities	910	821
Deferred tax liabilities	198	179
Retirement benefit liability	788	992
Other	370	378
Total non-current liabilities	2,266	2,372
Total liabilities	19,647	16,747
Net assets		
Shareholders' equity		
Share capital	14,965	14,965
Capital surplus	32,893	32,893
Retained earnings	45,009	57,047
Total shareholders' equity	92,868	104,906
Accumulated other comprehensive income		
Foreign currency translation adjustment	3,208	7,680
Remeasurements of defined benefit plans	(204)	(367)
Total accumulated other comprehensive income	3,004	7,312
Non-controlling interests	191	235
Total net assets	96,064	112,454
Total liabilities and net assets	115,712	129,202

(ii) Consolidated statements of profit or loss

Consolidated statement of income

	Fiscal year ended March 31, 2022	Fiscal year ended March 31, 2023	
Net sales	*1 67,699	*1 78,142	
Cost of sales	18,488	33,377	
	49,211	44,765	
Selling, general and administrative expenses			
Provision of allowance for doubtful accounts	20	79	
Employees' salaries and bonuses	5,327	5,877	
Provision for bonuses	528	574	
Retirement benefit expenses	230	249	
Research and development expenses	*2 6,109	*2 8,575	
Other	8,093	8,865	
Total selling, general and administrative expenses	20,309	24,224	
Dperating profit	28,902	20,541	
Non-operating income			
Interest income	122	142	
Rental income from real estate	141	158	
Other	94	62	
Total non-operating income	357	363	
Non-operating expenses			
Interest expenses	23	24	
Foreign exchange losses	706	120	
Rental expenses on real estate	61	70	
Other	8	6	
Total non-operating expenses	800	221	
Drdinary profit	28,459	20,682	
Extraordinary income	,		
Gain on sale of non-current assets	*3 6	*3 251	
Insurance claim income	_	*4 678	
National subsidies	*5 4,470	-	
Total extraordinary income	4,476	930	
Extraordinary losses			
Loss on sale and retirement of non-current assets	*6 174	*6 348	
Loss on tax purpose reduction entry of non-current	4.470		
assets	*5 4,470	-	
Loss on valuation of inventories	*7 589	-	
Impairment losses	*8 168	-	
Other	-	39	
Total extraordinary losses	5,403	388	
Profit before income taxes	27,532	21,224	
ncome taxes - current	7,901	4,679	
ncome taxes - deferred	(277)	496	
Fotal income taxes	7,624	5,176	
	19,908	16,047	
Profit attributable to non-controlling interests	58	35	
	50	55	

(iii) Consolidated statement of comprehensive income

		(Millions of yen)
	Fiscal year ended March 31, 2022	Fiscal year ended March 31, 2023
Profit	19,908	16,047
Other comprehensive income		
Foreign currency translation adjustment	3,751	4,478
Remeasurements of defined benefit plans, net of tax	29	(163)
Total other comprehensive income	*1 3,781	*1 4,315
Comprehensive income	23,689	20,363
Comprehensive income attributable to		
Comprehensive income attributable to owners of parent	23,617	20,319
Comprehensive income attributable to non-controlling interests	71	43

(iv) Consolidated statement of changes in equity

Fiscal year ended March	31,	2022
-------------------------	-----	------

								(N	(fillions of yen)
		Sharehold	ers' equity		Accumulated	other compreh	ensive income		
	Share capital	Capital surplus	Retained earnings	Total shareholders' equity	Foreign currency translation adjustment	Remeasure- ments of defined benefit plans	Total accumulated other comprehen- sive income	Non- controlling interests	Total net assets
Balance at beginning of period	14,965	32,893	27,085	74,945	(529)	(234)	(763)	120	74,302
Changes during period									
Dividends of surplus			(1,926)	(1,926)					(1,926)
Profit attributable to owners of parent			19,849	19,849					19,849
Net changes in items other than shareholders' equity					3,737	29	3,767	71	3,839
Total changes during period	_	_	17,923	17,923	3,737	29	3,767	71	21,762
Balance at end of period	14,965	32,893	45,009	92,868	3,208	(204)	3,004	191	96,064

Fiscal year ended March 31, 2023

								(N	fillions of yen	
		Sharehold	ers' equity	rs' equity Accumulated other comprehensive income		Accumulated other comprehensive income				
	Share capital	Capital surplus	Retained earnings	Total shareholders' equity	Foreign currency translation adjustment	Remeasure- ments of defined benefit plans	Total accumulated other comprehen- sive income	Non- controlling interests	Total net assets	
Balance at beginning of period	14,965	32,893	45,009	92,868	3,208	(204)	3,004	191	96,064	
Changes during period										
Dividends of surplus			(3,973)	(3,973)					(3,973)	
Profit attributable to owners of parent			16,012	16,012					16,012	
Net changes in items other than shareholders' equity					4,471	(163)	4,307	43	4,351	
Total changes during period	_	_	12,038	12,038	4,471	(163)	4,307	43	16,389	
Balance at end of period	14,965	32,893	57,047	104,906	7,680	(367)	7,312	235	112,454	

(v) Consolidated statement of cash flows

(Millions of yen)

	Fiscal year ended March 31, 2022	Fiscal year ended March 31, 2023
Cash flows from operating activities		
Profit before income taxes	27,532	21,224
Depreciation	3,554	4,050
Impairment losses	168	_
Depreciation and amortization on other	95	86
Amortization of goodwill	500	599
Increase (decrease) in allowance for doubtful accounts	(3)	56
Increase (decrease) in provision for bonuses	144	78
Increase (decrease) in retirement benefit liability	(12)	202
Interest income	(122)	(142)
Interest expenses	23	24
Insurance claim income	_	(678)
Loss (gain) on sale and retirement of non-current assets	168	97
Decrease (increase) in trade receivables	(4,812)	5,718
Decrease (increase) in inventories	(14,233)	13,510
Increase (decrease) in trade payables	(431)	139
Increase (decrease) in other current liabilities	81	899
Other, net	(526)	162
Subtotal	12,127	46,028
Interest and dividends received	133	116
Interest paid	(23)	(24)
Income taxes paid	(5,922)	(9,902)
Proceeds from insurance income	_	678
Subsidies received	*2 671	-
Net cash provided by (used in) operating activities	6,985	36,897
Cash flows from investing activities		· · · · · · · · · · · · · · · · · · ·
Payments into time deposits	(11,406)	(17,769)
Proceeds from withdrawal of time deposits	12,877	16,554
Purchase of property, plant and equipment and		
intangible assets	(12,403)	(5,747)
Proceeds from sale of property, plant and equipment and intangible assets	47	396
Purchase of other depreciable assets	(136)	(135)
Subsidies received	*2 3,960	-
Other, net	(10)	7
Net cash provided by (used in) investing activities	(7,071)	(6,693)
Cash flows from financing activities		
Dividends paid	(1,923)	(3,968)
Repayments of lease liabilities	(147)	(151)
Net cash provided by (used in) financing activities	(2,070)	(4,119)
Effect of exchange rate change on cash and cash	1,008	813
equivalents		26,897
Net increase (decrease) in cash and cash equivalents	(1,148)	
Cash and cash equivalents at beginning of period	23,308	22,160
Cash and cash equivalents at end of period	*1 22,160	*1 49,058

Notes to consolidated financial statements

Significant matters for preparing consolidated financial statements

1. Scope of consolidation

- (1) Consolidated subsidiaries
 - (i) Number of consolidated subsidiaries: Eight companies
 - (ii) Names of consolidated subsidiaries: Takara Bio Europe S.A.S. (France)

Takara Bio UK Ltd. (U.K.) Takara Biotechnology (Dalian) Co., Ltd. (China) Takara Biomedical Technology (Beijing) Co., Ltd. (China) Takara Korea Biomedical Inc. (Korea) DSS Takara Bio India Private Limited (India) Takara Bio USA Holdings Inc. (U.S.)

Takara Bio USA, Inc. (U.S.)

In the current fiscal year, Takara Bio Europe AB expired because of the absorption-type merger with Takara Bio Europe S.A.S., which is the consolidated subsidiary and the surviving Company, so it is omitted from the scope of consolidation.

(2) Non-consolidated subsidiaries

Not applicable.

2. Adoption of equity method

(1) Non-consolidated subsidiaries or affiliates adopting equity method

No equity method companies

(2) Non-consolidated subsidiaries or affiliates not adopting equity method

Not applicable.

3. Fiscal year of consolidated subsidiaries

The closing date of the fiscal year for consolidated subsidiaries is December 31, which differs from the closing date of the consolidated fiscal year.

Because the difference with the closing date of the fiscal year for the consolidated financial statements is three months or less, financial statements as of the closing date of the fiscal year for each company were used in the preparation of these consolidated financial statements. Necessary adjustments will be performed for important transactions that occur between the closing date of the fiscal year for each company and the closing date of the fiscal year for the consolidated financial statements.

4. Accounting policies

- (1) Valuation basis and methods for significant assets
 - (i) Securities
 - 1) Held-to-maturity securities

Amortized cost method (straight-line method)

2) Available-for-sale securities

Available-for-sale securities other than stocks, etc., without market value

Fair value method (unrealized gains and losses are recognized in a component of net assets, and costs of securities sold are determined by the moving average method)

Stocks, etc. without market value

Stated at cost determined by the moving-average method

(ii) Derivatives

Fair value method

(iii) Inventories

Primarily stated at cost determined by the weighted-average method (the carrying amounts in the balance sheet are calculated by the method in which carrying amounts are written down due to a decline in profitability of assets.)

- (2) Method of depreciation for important depreciated assets
 - (i) Property, plant and equipment (excludes leased assets)

Primarily uses straight-line method.

Major useful lives are as follows:

Buildings and structures: 6 to 60 years

Machinery, equipment and vehicles: 4 to 10 years

Tools, furniture and fixtures: 2 to 15 years

(ii) Intangible assets (excludes leased assets)

Straight-line method

Major useful lives are as follows:

Technology assets: 7 to 9 years (future profit capturable period used as basis for calculating price)

Customer-related assets: 9 years (same as above)

Company-used software: 5 years (usable period in company)

Trademarks: 10 years (trademarks booked by Takara Bio USA, Inc. are not amortized)

(iii) Leased assets

Leased assets in ownership-transferred finance lease transactions

Uses same method as depreciation method adopted for company-owned fixed assets.

Leased assets in non-ownership-transferred finance lease transactions

Uses straight-line method with settings of useful lives as lease period and residual value as zero.

- (3) Booking standards for important allowance
 - (i) Allowance for doubtful accounts

As a provision for losses arising from bad debts, allowance for doubtful accounts is provided at the amount expected to be uncollectible based on the historical rate of bad debt for general receivables and based on the collectability of the receivables for doubtful accounts.

(ii) Provision for bonuses

Provision for bonus payments to employees is provided at the amount of projected future bonus payment to be borne during the current fiscal year.

- (4) Accounting method for retirement benefits
 - (i) Method of attributing expected retirement benefits to periods

In calculation of retirement benefit obligations, the benefit formula basis is applied to attribute expected retirement benefits to periods up to the end of the fiscal year under review.

(ii) Amortization of actuarial gains or losses and past service cost

Past service cost is amortized on a straight-line basis from the fiscal year in which the cost occurred over a period equal to or less than the average remaining service period of eligible employees (10 years).

Actuarial gains and losses are amortized by the straight-line method over a period within the average remaining service years for employees (10 years) at the time of occurrence in each fiscal

year, and allocated proportionately from the fiscal year following the respective fiscal year of occurrence.

Unrecognized actuarial gains and losses and unrecognized past service cost are booked in remeasurements of defined benefit plans for accumulated other comprehensive income in net assets making adjustments for tax effects.

(5) Standards for booking important revenue and expenses

In terms of revenue generated from contracts between the Group and customers, the details of major performance obligations in major businesses and the standard timing of fulfilling performance obligations (and recognizing revenue) are as follows.

The Group receives the compensation of the transaction within one year of fulfilling performance obligations and significant financing components are not included.

(i) Reagents and Instruments

In the Reagents and Instruments business, the Group primarily manufactures and sells reagents and sells instruments. In terms of product sales to domestic customers, the period between shipping and delivery of the product to the customer is the standard period. Therefore, the Group recognizes revenue at the point of shipping the product to the customer. In terms of product sales to overseas customers, based on trade conditions established primarily in Incoterms, etc., the Group recognizes revenue at the point that the Group delivers the product to the transporting party and is aware the control of product is transferred to the customer.

(ii) CDMO

In the CDMO business, the Group is entrusted primarily with services related to regenerative medicine products, gene analysis, and examinations based on short-term contract services. Revenue is recognized at a point in time when control is transferred to customers, primarily over acceptance, receipt, or shipment, depending on the contract.

(6) Standards for converting important foreign currency-denominated assets and liabilities to Japanese yen

Foreign currency-denominated monetary receivables and liabilities are converted into yen at the spot exchange rate as of the closing date of the fiscal year, and the resulting exchange differences are accounted for as gains or losses. Further, the assets and liabilities of overseas subsidiaries, etc., are converted into yen at the spot exchange rate as of the closing date of each subsidiary. Revenue and expenses are converted into yen by the average exchange rate during the period. The resulting exchange differences are included in non-controlling interests and foreign currency translation adjustment in net assets.

- (7) Significant methods of hedge accounting
 - (i) Method of hedge accounting

Deferral hedge is adopted in hedge accounting. Appropriation processing is adopted for transactions that meet the requirements for that method in order to hedge foreign currency exchange risks.

(ii) Hedging instruments and hedged items

Hedging instruments: Forward exchange contracts

Hedged items: Foreign currency-denominated liabilities corresponding with royalty payments

(iii) Hedge policy

The currency fluctuation risk of a hedged item in the exchange market is hedged within a certain range based on accounting rules for the purpose of mitigating the effect of exchange fluctuations on foreign currency-denominated liabilities.

(iv) Method of assessing hedge effectiveness

An exchange contract, a hedging instrument, fixes the cash flows of a hedged item. Therefore, cash flow fluctuations are offset at the start of the hedging and thereafter. As such, the assessment of hedge effectiveness is omitted.

(8) Method and period for amortization of goodwill

Goodwill is amortized by straight-line method over a reasonable amortization period within 20 years.

(9) Scope of cash and cash equivalents in consolidated statements of cash flows

Cash on hand, demand deposits, and short-term investments with repayment terms of three months or less from the date of acquisition that are readily convertible to cash and subject to an insignificant risk of changes in value

Significant accounting estimates

Goodwill

The Group recorded goodwill for Takara Bio USA, Inc. when the Group acquired all the shares of Clontech Laboratories, Inc., Rubicon Genomics, Inc., and WaferGen Bio-systems, Inc.

(1) The amount recorded in the consolidated financial statements for the current fiscal year

		(Millions of yen)
	Fiscal year ended March 31, 2022	Fiscal year ended March 31, 2023
Goodwill	6,309	6,674

(2) Information related to significant accounting estimates for identified items

The Group determined Takara Bio USA, Inc. as a reporting unit including goodwill and took procedures to identify an indication of impairment. The recoverable amount of the reporting unit is measured at fair value. Fair value is mainly calculated by discounted current value of estimated future cash flow and uses hypothetical future growth rate, etc. for cash flow estimates.

Further, at the end of the current fiscal year, recoverable amount sufficiently exceeded carrying amounts. Therefore, the Group determined that the possibility of occurrence of impairment losses was low even if there were reasonable changes to the future growth rate used to calculate recoverable amount.

Changes in accounting policies

(Application of "Leases" ASC 842)

"Leases" ASC 842 is applied to some of overseas subsidiaries that apply U.S. Accounting Standards from the current fiscal year. For this, in principle, borrowers should book all leases as assets and liabilities on the balance sheet.

For applying the standard, the method to recognize the cumulative effect from the application of the standard at the application start date that is accepted as transitional measures is adopted.

As the result of this, as of the end of the current fiscal year, "Other" of investments and other assets increased by ¥45 million, "Other" of current liabilities by ¥41 million and "Other" of non-current liabilities by ¥4 million respectively. There is minor impact on the balance of the current fiscal year.

Consolidated balance sheet

*1 Tax purpose reduction entry

The total amount of tax purpose reduction entry that is directly subtracted from non-current assets acquired using national subsidies, etc. is as follows.

	Fiscal year ended March 31, 2022 (March 31, 2022)	Fiscal year ended March 31, 2023 (March 31, 2023)	
Buildings and structures	¥1,337 million	¥1,337 million	
Machinery, equipment and vehicles	3,124	3,124	
Tools, furniture and fixtures	524	524	
Intangible assets, others	1	1	
Total	4,987	4,987	

Consolidated statement of income

*1 Revenue from contracts with customers

Net sales are only the revenue generated from contracts with customers, and other forms of revenue are not included. Monetary revenue generated from contracts with customers is listed in the consolidated financial statement "Notes, Revenue recognition, 1. Information breakdown of revenue from contracts with customers."

*2 Total amount of research and development expenses included in general and administrative expenses and manufacturing expenses for the current fiscal year

	Fiscal year ended March 31, 2022 (April 1, 2021 to March 31, 2022)	Fiscal year ended March 31, 2023 (April 1, 2022 to March 31, 2023)	
Total research and development expenses	¥6,109 million	¥8,575 million	
Major expenses of these expenses	s are as follows.		
Employees' salaries and bonuses	¥1,538 million	¥2,292 million	
Provision for bonuses	152	262	
Retirement benefit expenses	54	81	
Depreciation	1,032	1,481	
Royalties	44	35	
Supplies expenses	933	1,233	
Remuneration/contracting fees	716	807	

*3 Breakdown of gain on sale of non-current assets

	Fiscal year ended March 31, 2022 (April 1, 2021 to March 31, 2022)	Fiscal year ended March 31, 2023 (April 1, 2022 to March 31, 2023)
Buildings and structures	¥– million	¥0 million
Machinery, equipment and vehicles	0	0
Tools, furniture and fixtures	5	0
Land	_	250
Intangible assets, others	_	0
Total	6	251

*4 Insurance claim income

Fiscal year ended March 31, 2023

Low-quality products due to bad weather during the transfer from overseas occurred in the fiscal year ended March 31, 2022. The amount of insurance for this damage is booked as "Insurance claim income" in extraordinary income in the fiscal year ended March 31, 2023.

*5 National subsidies and loss on tax purpose reduction entry of non-current assets

Fiscal year ended March 31, 2022

The amount of subsidies received is booked as "National subsidies" in extraordinary income. The reduced value entry of non-current assets related to these subsidies, etc. is booked as "Loss on tax purpose reduction entry of non-current assets" in extraordinary losses.

*6 Breakdown of loss on sale and retirement of non-current assets

	Fiscal year ended March 31, 2022 (April 1, 2021 to March 31, 2022)	Fiscal year ended March 31, 2023 (April 1, 2022 to March 31, 2023)
Buildings and structures	¥25 million	¥9 million
Machinery, equipment and vehicles	42	8
Tools, furniture and fixtures	18	224
Intangible assets, others	35	0
Demolition and disposal expenses, etc.	52	105
Total	174	348

*7 Loss on valuation of inventories

Fiscal year ended March 31, 2022

Low-quality products due to bad weather during the transfer from overseas were scheduled to be disposed of. The resulting incurred losses are recorded as "Loss on valuation of inventories" in extraordinary losses. Also, the Company is insured for damages. However, the amount of insurance compensation received has not been booked because it has not been determined.

*8 Impairment losses

Fiscal year ended March 31, 2022

Description is omitted as immaterial.

Consolidated statement of comprehensive income

*1 Reclassification adjustments and tax effects in other comprehensive income

	Fiscal year ended March 31, 2022 (April 1, 2021 to March 31, 2022)	Fiscal year ended March 31, 2023 (April 1, 2022 to March 31, 2023)
Foreign currency translation adjustment:		
Amount arising	¥3,751 million	¥4,478 million
Remeasurements of defined benefit plans:		
Amount arising	(24)	(296)
Reclassification adjustments	67	62
Before tax effect adjustment	42	(233)
Tax effects	(12)	70
Remeasurements of defined benefit plans	29	(163)
Total other comprehensive income	3,781	4,315

Consolidated statement of changes in equity

Fiscal year ended March 31, 2022

1. Class and total amount of issued shares, as well as class and total number of treasury shares

	Number of shares at the beginning of the fiscal year ended March 31, 2022 (Shares)	Number of shares increased during the fiscal year ended March 31, 2022 (Shares)	Number of shares decreased during the fiscal year ended March 31, 2022 (Shares)	Number of shares at the end of the fiscal year ended March 31, 2022 (Shares)
Issued shares				
Common shares	120,415,600	_	_	120,415,600
Total	120,415,600	-	-	120,415,600
Treasury shares				
Common shares	-	-	-	-
Total	_	_	-	_

2. Share acquisition rights and treasury share acquisition rights

Not applicable.

- 3. Dividends
- (1) Cash dividends paid

Resolutions	Share class	Total amount of dividends (Millions of yen)	Source of dividend	Dividends per share (Yen)	Record date	Effective date
June 24, 2021 Annual General Meeting of Shareholders	Common shares	1,926	Retained earnings	16.00	March 31, 2021	June 25, 2021

(2) Dividends for which the record date is in the current fiscal year with the effective date in the following fiscal year

Resolutions	Share class	Total amount of dividends (Millions of yen)	Source of dividend	Dividends per share (Yen)	Record date	Effective date
June 24, 2022 Annual General Meeting of Shareholders	Common shares	3,973	Retained earnings	33.00	March 31, 2022	June 27, 2022

Fiscal year ended March 31, 2023

1. Class and total amount of issued shares, as well as class and total number of treasury shares

	Number of shares at the beginning of the fiscal year ended March 31, 2023 (Shares)	Number of shares increased during the fiscal year ended March 31, 2023 (Shares)	Number of shares decreased during the fiscal year ended March 31, 2023 (Shares)	Number of shares at the end of the fiscal year ended March 31, 2023 (Shares)
Issued shares				
Common shares	120,415,600	_	_	120,415,600
Total	120,415,600	_	_	120,415,600
Treasury shares				
Common shares	_	_	_	_
Total		_	_	_

2. Share acquisition rights and treasury share acquisition rights

Not applicable.

- 3. Dividends
- (1) Cash dividends paid

Resolutions	Share class	Total amount of dividends (Millions of yen)	Source of dividend	Dividends per share (Yen)	Record date	Effective date
June 24, 2022 Annual General Meeting of Shareholders	Common shares	3,973	Retained earnings	33.00	March 31, 2022	June 27, 2022

(2) Dividends for which the record date is in the current fiscal year with the effective date in the following fiscal year

Resolutions	Share class	Total amount of dividends (Millions of yen)	Source of dividend	Dividends per share (Yen)	Record date	Effective date
June 23, 2023 Annual General Meeting of Shareholders	Common shares	5,057	Retained earnings	42.00	March 31, 2023	June 26, 2023

Consolidated statement of cash flows

*1 Relationship between cash and cash equivalents at end of period and the amount written in the consolidated balance sheet

	Fiscal year ended March 31, 2022 (April 1, 2021 to March 31, 2022)	Fiscal year ended March 31, 2023 (April 1, 2022 to March 31, 2023)
Cash and deposits	¥23,633 million	¥51,847 million
Time deposits with maturity exceeding three months	(1,472)	(2,789)
Cash and cash equivalents	22,160	49,058

*2 Subsidies received

Fiscal year ended March 31, 2022

Of subsidies received as national subsidies, etc., \$1,769 million of which is planned to be returned from the following fiscal year in accordance with the rules of the national subsidy, etc.

3. Significant non-financial transactions

Amount of assets and liabilities related to finance lease transactions

	2022	Fiscal year ended March 31, 2023 (April 1, 2022 to March 31, 2023)
Assets related to finance lease transactions	¥631 million	¥578 million
Liabilities related to finance lease transactions	718	669

Lease transaction

- 1. Finance lease transaction (the Group as a lessee)
 - (1) Ownership-transferred finance lease transactions
 - (i) Leased assets

Equipment related to gas engine cogeneration (machinery, equipment and vehicles)

(ii) Depreciation method for leased assets

Written in "4. Accounting policies (2) Method of depreciation for important depreciated assets" in important items that are the basis of preparing consolidated financial statements.

(2) Non-ownership-transferred finance lease transactions

Description is omitted as immaterial.

2. Operating lease transactions

Future lease payments for non-cancellable operating lease transactions

		(Millions of yen)
	Fiscal year ended March 31, 2022 (March 31, 2022)	Fiscal year ended March 31, 2023 (March 31, 2023)
Within one year	15	_
Over one year	19	-
Total	34	_

Note: Because "Leases" ASC 842 is applied to some of overseas subsidiaries which apply the U.S. Accounting Standards from fiscal year ended March 31, 2023, operating lease transactions of the overseas subsidiaries are included only in the amount of the fiscal year ended March 31, 2022.

- 3. Lease transactions based on the International Financial Reporting Standards (IFRS)
 - (1) Right-of-use assets

Primarily rental of offices and transportation vehicles

(2) Depreciation method for right-of-use assets

Straight-line method

Financial instruments

- 1. Items related to status of financial instruments
 - (1) Initiative policy for financial instruments

The Group manages surplus funds, limited to only highly safe financial assets. Derivative transactions are aimed to mitigate the impact of future foreign currency exchange fluctuations on foreign currency-denominated receivables and liabilities, not as a speculation.

(2) Details and risks of financial instruments

Notes receivable - trade, electronically recorded monetary claims - operating, and accounts receivable - trade, which are trade receivables, are exposed to the credit risk of customers. Foreign currency-denominated trade receivables arising from the overseas business operations are exposed to foreign currency exchange fluctuation risks.

Securities are held-to-maturity securities exposed to the credit risks of the issuers of bonds.

Notes and accounts payable - trade, which are operating liabilities, usually have a maturity date of three months or less. Some of them are foreign currency-denominated due to the importing of products, etc., being exposed to foreign currency exchange fluctuation risks. In principle, futures exchange contracts are used to hedge net positions of the same foreign currency-denominated trade receivables.

Derivative transactions entail futures exchange contracts, spot forward exchange contracts, and currency option contracts aimed at mitigating the effect of future foreign currency exchange fluctuations on foreign currency-denominated trade receivables and liabilities. For hedging instruments, hedged items, hedging policies, and methods of evaluating hedge effectiveness concerning hedge accounting, please

refer to the aforementioned "Significant matters for preparing consolidated financial statements, 4. Accounting policies, (7) Significant methods of hedge accounting" above.

- (3) Risk management system for financial instruments
 - Management of credit risks (risk of contract default, etc. by partner) (i)

Based on the operating management rules and the credit management rules, the Group manages payment due date and manage the outstanding balance of each business partner. Monitoring the credit status of the major business partners allows the Group to quickly grasp and reduce doubtful accounts. In addition, consolidated subsidiaries apply the same risk management approach.

Securities are, based on accounting rules, limited to products with the highest ratings. Therefore, credit risk is not significant.

Derivative transactions are limited to financial institutions with high ratings that the Company has a business relationship with. Therefore, credit risk is not significant.

Management of market risks (fluctuation risks for currency exchange rates and interest rates, etc.) (ii)

For foreign currency-denominated trade receivables and liabilities, the Company, in principle, uses futures exchange contracts to hedge against fluctuation risks for the exchange rates of each currency.

In accordance with the accounting rules, the responsible department executes and manages derivative transactions upon receiving the authorization of a person in charge of the settlement.

(iii) Management of liquidity risks in financing (risk of not making payments on due date)

Based on reports of each department, a responsible department in the Company prepares and updates financing plans, as well as manages liquidity risks by maintaining liquidity on hand. In addition, consolidated subsidiaries apply the same risk management approach.

2. The fair value of financial instruments, etc.

Amount booked on consolidated balance sheet, fair value, and the difference are as follows. For the previous consolidated fiscal year, items for which it was extremely difficult to determine the fair value are not included in the following table.

Fiscal year ended March 31, 2022

			(Millions of yen)
	Carrying amount on consolidated balance sheet	Fair value	Difference
(1) Lease liabilities (Current liabilities)	137	136	(0)
(2) Lease liabilities (Non-current liabilities)	910	882	(27)
Total liabilities	1,047	1,018	(28)
(3) Derivative transactions (*2)	[80]	[80]	-

(*1) For cash and deposits, notes receivable - trade, electronically recorded monetary claims - operating, accounts receivable - trade, notes and accounts payable - trade, accounts payable - other, and income taxes payable, market value resembles carrying amounts because they are settled in a short period. Therefore, they have been omitted.

(*2) Net receivables and liabilities that occur due to derivative transactions are displayed as net value. Items that are net liabilities as total are displayed by [].

Fiscal year ended March 31, 2023

				(Millions of yen)
		Carrying amount on consolidated balance sheet	Fair value	Difference
(1)	Lease liabilities (Current liabilities)	151	149	(2)
(2)	Lease liabilities (Non-current liabilities)	821	774	(47)
Tota	l liabilities	972	923	(49)
(3)	Derivative transactions (*2)	[7]	[7]	-

- (*1) For cash and deposits, notes receivable trade, electronically recorded monetary claims operating, accounts receivable trade, notes and accounts payable trade, accounts payable other, and income taxes payable, market value resembles carrying amounts because they are settled in a short period. Therefore, they have been omitted.
- (*2) Net receivables and liabilities that occur due to derivative transactions are displayed as net value. Items that are net liabilities as total are displayed by [].

Notes: 1. Planned return amount of lease liabilities after the closing date of the consolidated fiscal year

Fiscal year ended March 31, 2022

(Millions of ven)

	Within one year	Over one year and within two years	Over two years and within three years	Over three years and within four years	Over four years and within five years	Over five years
Lease liabilities	137	133	108	76	77	513

Fiscal year ended March 31, 2023

						(Millions of yen)
	Within one year	Over one year and within two years	Over two years and within three years	Over three years and within four years	Over four years and within five years	Over five years
Lease liabilities	151	129	90	82	81	437

2. Breakdown of the levels of the fair value of financial instruments

The fair value of financial instruments is categorized into the following three levels based on the observability and materiality of inputs concerning the measurement of fair value.

- Level 1 Fair value: Among inputs related to the measurement of observable fair value, the fair value measured based on the quoted market prices of assets or liabilities subject to the measurement of said fair value formulated in active markets
- Level 2 Fair value: Among inputs related to the measurement of observable fair value, the fair value measured using inputs related to the measurement of fair value other than Level 1 inputs
- Level 3 Fair value: Fair value measured using inputs related to the measurement of fair value that is unobservable

When multiple inputs that have a significant effect on the measurement of fair value are used, the fair value is categorized to the level with the lowest priority in the measurement of fair value among the respective levels to which such inputs belong.

(1) Financial instruments recorded in the consolidated balance sheet at fair value

Fiscal year ended March 31, 2022

(Millions of yen)

Category	Fair value					
Category	Level 1	Level 2	Level 3	Total		
Derivative transactions	—	80	-	80		
Total liabilities	—	80	_	80		

Fiscal year ended March 31, 2023

				(Millions of yen)		
Category	Fair value					
	Level 1	Level 2	Level 3	Total		
Derivative transactions	-	7	-	7		
Total liabilities	-	7	_	7		

(2) Financial instruments other than those recorded at fair value in the consolidated balance sheet

Fiscal year ended March 31, 2022

				(Millions of yen)
		Fa	ir value	
Category	Level 1	Level 2	Level 3	Total
Lease liabilities (Current liabilities)	_	136	_	136
Lease liabilities (Non- current liabilities)	_	882	_	882
Total liabilities	-	1,018	-	1,018

Fiscal year ended March 31, 2023

				(Millions of yen)			
Cotocom		Fair value					
Category	Level 1	Level 2	Level 3	Total			
Lease liabilities (Current liabilities)	_	149	_	149			
Lease liabilities (Non- current liabilities)	_	774	_	774			
Total liabilities	_	923	-	923			

Explanation of valuation method applied and input related to the measurement of fair value Note:

Derivative transactions

These fair values are measured using the discounted present value method (DCF method: discounted cash flow method) with observable inputs, such as interest rate and currency exchange rate. They are categorized as the Level 2 Fair value.

Lease liabilities (current liabilities) and lease liabilities (non-current liabilities)

These fair values are measured using the discounted present value method (DCF method: discounted cash flow method), whereby the total of principal and interests are discounted by interest rate factoring in credit risk, as well as the remaining period of such liabilities. They are categorized as the Level 2 fair value.

Derivative transactions

1. Derivative transactions to which hedge accounting is not applied

Currency-related

Fiscal year ended March 31, 2022

		-			(Millions of yen)
Category	Transaction type	Contract amount, etc.	Contract amount, etc. exceeding one year	Fair value	Unrealized gain or loss
	Exchange contract				
	transactions				
	Long position				
	USD	138	—	7	7
	RMB	451	-	26	26
Transactions other	Short position				
than market	USD	664		(61)	(61)
transactions	EUR	65	—	(2)	(2)
	RMB	1,822	-	(48)	(48)
	Spot exchange forwards				
	transactions				
	Short position				
	KRW	39	-	(1)	(1)
	Total	3,182	_	(80)	(80)

Fiscal year ended March 31, 2023

					(Millions of yen)
Category	Transaction type	Contract amount, etc.	Contract amount, etc. exceeding one year	Fair value	Unrealized gain or loss
	Exchange contract transactions				
	Long position				
Transactions other	USD	236	_	1	1
than market transactions	RMB	675	_	(0)	(0)
transactions	Short position				
	EUR	141	_	(2)	(2)
	RMB	1,285	_	(6)	(6)
	Total	2,338		(7)	(7)

2. Derivative transactions to which hedge accounting is applied

Currency-related

Fiscal year ended March 31, 2022

Not applicable.

Fiscal year ended March 31, 2023

Not applicable.

Retirement benefit

1. Outline of retirement benefit plans

The Company and some consolidated subsidiaries adopt funded-type and non-funded-type defined benefit plans, as well as defined contribution pension plans in order to provide for the retirement benefits of employees.

The defined benefit corporate pension plans (all plans are funded-type plans) pay benefits either in the form of a lump sum or an annual income according to salary and service period.

The lump-sum retirement plans (all plans are non-funded-type plans) pay benefits in the form of a lump sum based on salary and service period.

Some subsidiaries calculate retirement benefit liability and retirement benefit expenses using simplified method.

2. Defined benefit plans

(1) Reconciliation of the beginning and ending balances of retirement benefit obligation

	Fiscal year ended March 31, 2022 (April 1, 2021 to March 31, 2022)	Fiscal year ended March 31, 2023 (April 1, 2022 to March 31, 2023)
Beginning balance of retirement benefit obligation	¥1,554 million	¥1,545 million
Service cost	138	140
Interest cost	5	5
Actuarial gains and losses	7	240
Retirement benefits paid	(164)	(160)
Other	3	10
Ending balance of retirement benefit obligation	1,545	1,783

(2) Reconciliation of the beginning and ending balances of pension assets

	Fiscal year ended March 31, 2022 (April 1, 2021 to March 31, 2022)	Fiscal year ended March 31, 2023 (April 1, 2022 to March 31, 2023)
Beginning balance of pension assets	¥868 million	¥880 million
Expected return	15	16
Actuarial gains and losses	(16)	(55)
Contributions by the employer	84	103
Retirement benefits paid	(74)	(70)
Other	3	9
Ending balance of pension assets	880	884

(3) Reconciliation of the ending balance of retirement benefit obligation and pension assets and retirement benefit liability and retirement benefit asset recorded in the consolidated balance sheet

	Fiscal year ended March 31, 2022 (March 31, 2022)	Fiscal year ended March 31, 2023 (March 31, 2023)
Retirement benefit obligation (funded-type plans)	¥758 million	¥792 million
Pension assets	(880)	(884)
	(121)	(91)
Retirement benefit obligation (non-funded-type plans)	786	990
Net amount of liabilities and assets on consolidated balance sheet	664	899
Defined benefit liability	788	992
Defined benefit asset	(123)	(93)
Net amount of liabilities and assets on consolidated balance sheet	664	899

(4) Retirement benefit expenses and the breakdown amount thereof

	Fiscal year ended March 31, 2022 (April 1, 2021 to March 31, 2022)	Fiscal year ended March 31, 2023 (April 1, 2022 to March 31, 2023)
Service cost	¥138 million	¥140 million
Interest cost	5	5
Expected return	(15)	(16)
Amortization of actuarial gains and losses	67	62
Retirement benefit expenses for defined benefit plans	196	191

(5) Remeasurements of defined benefit plans

A breakdown of items recorded as remeasurements of defined benefit plans, (before tax effect deduction) is as follows.

	Fiscal year ended March 31, 2022 (April 1, 2021 to March 31, 2022)	Fiscal year ended March 31, 2023 (April 1, 2022 to March 31, 2023)
Actuarial gains and losses	¥42 million	¥(233) million
Total	42	(233)

(6) Accumulated remeasurements of defined benefit plans

A breakdown of items recorded as accumulated remeasurements of defined benefit plans (before tax effect deduction) is as follows.

	Fiscal year ended March 31, 2022 (March 31, 2022)	Fiscal year ended March 31, 2023 (March 31, 2023)
Unrecognized actuarial gains and losses	¥(291) million	¥(525) million
Total	(291)	(525)

(7) Pension assets

(i) Breakdown of major pension assets

The percentage of major categories comprising the total pension assets is as follows.

	Fiscal year ended March 31, 2022 (March 31, 2022)	Fiscal year ended March 31, 2023 (March 31, 2023)
Bonds	55%	57%
Life insurance general accounts	26	25
Stocks	14	13
Cash and deposits	2	3
Other	3	2
Total	100	100

(ii) Method of setting long-term expected return rate

To determine the long-term expected return rate of pension assets, the Company has taken into account the current and forecast distribution of pension assets and the current and expected future long-term return rate of diverse assets that comprise pension assets.

(8) Basis for calculating actuarial gains and losses

Basis for the calculation of significant actuarial gains and losses (presented in weighted average)

	Fiscal year ended March 31, 2022 (March 31, 2022)	Fiscal year ended March 31, 2023 (March 31, 2023)	
Discount rate			
Defined benefit corporate pension	0.377%	0.377%	
A lump sum	0.382	0.382	
Long-term expected return rate	2.000	2.000	
Average salary increase rate	3.600	3.700	

3. Defined contribution plans

The contribution amount for defined contribution plans of the Company and some consolidated subsidiaries was ¥158 million for the previous fiscal year and ¥220 million for the current fiscal year.

Stock option, etc.

Not applicable.

Tax effect accounting

1. Breakdown of deferred tax assets and deferred tax liabilities by major cause

	Fiscal year ended March 31, 2022 (March 31, 2022)	Fiscal year ended March 31, 2023 (March 31, 2023)
Deferred tax assets		
Unused tax losses (*1)	¥581 million	¥568 million
Loss on valuation of inventories	497	449
Impairment losses	212	9
Unrealized profit on inventories	542	597
Remeasurements of defined benefit plans	87	157
Provision for bonuses	199	240
Retirement benefit liability	178	183
Depreciation	102	54
Expenses related to subsidiary acquisition	208	240
Experimentation and research expenses	100	565
Tax credits on experimentation and research expenses, etc.	101	21
Accrued business tax	287	78
Other	354	461
Deferred tax assets subtotal	3,455	3,627
Valuation allowances for unused tax losses	(236)	(325)
Valuation allowances for total deductible temporary difference	(279)	(249)
Valuation allowances subtotal	(516)	(574)
Deferred tax assets total	2,939	3,053
Deferred tax liabilities		
Fair value of intangible assets	(533)	(422)
Retained surplus of overseas subsidiaries	(358)	(405)
Other	(706)	(1,338)
Deferred tax liabilities total	(1,597)	(2,165)
Net deferred tax assets	1,341	887

(*1) Amount of unused tax losses and deferred tax assets by carry forward period

Fiscal year ended March 31, 2022

	Within one year	Over one year and within two years	Over two years and within three years	Over three years and within four years	Over four years and within five years	Over five years	Total
Unused tax losses (a)	_	_	_	_	_	581	¥581 million
Valuation allowance	_	_	_	_	-	(236)	(236)
Deferred tax assets	_	_	_	_	_	344	(b) 344

- (a) Unused tax losses are the amount multiplied by the effective statutory tax rate.
- (b) ¥344 million in deferred tax assets related to unused tax losses is a portion of the ¥398 million (amount multiplied by effective statutory tax rate) of unused tax losses incurred in the acquisition of a U.S. subsidiary in the fiscal year ended March 31, 2018. The Group does not recognize a valuation allowance, as it determined that it would be recoverable based on future taxable income forecasts.

Fiscal year ended March 31, 2023

	Within one year	Over one year and within two years	Over two years and within three years	Over three years and within four years	Over four years and within five years	Over five years	Total
Unused tax losses (a)	-	-	_		-	568	¥568 million
Valuation allowance	-	-	_	=	-	(325)	(325)
Deferred tax assets	_	_	_	_	_	243	(b) 243

- (a) Unused tax losses are the amount multiplied by the effective statutory tax rate.
- (b) ¥243 million in deferred tax assets related to unused tax losses is a portion of the ¥298 million (amount multiplied by effective statutory tax rate) of unused tax losses incurred in the acquisition of a U.S. subsidiary in the fiscal year ended March 31, 2018. The Group does not recognize a valuation allowance, as it determined that it would be recoverable based on future taxable income forecasts.
- 2. Breakdown of major items that cause significant differences between the effective statutory tax rate and income tax rate after applying tax effect accounting

	Fiscal year ended March 31, 2022 (March 31, 2022)	Fiscal year ended March 31, 2023 (March 31, 2023)
Effective statutory tax rate	30.0%	30.0%
(Adjustments)		
Entertainment and other permanently non-deductible expenses	0.2	0.3
Tax credits on experimentation and research expenses, etc.	(2.8)	(6.6)
Changes in valuation allowance	(0.7)	0.1
Difference in subsidiary tax rate	(1.2)	(1.4)
Elimination of unrealized profit for inventories	0.1	(0.2)
Amortization of goodwill	0.5	0.8
Foreign tax	1.3	1.4
Retained surplus of overseas subsidiaries	(0.3)	0.2
Other	0.6	(0.2)
Income tax rate after applying tax effect accounting	27.7	24.4

Revenue recognition

- 1. Information breakdown of revenue from contracts with customers
 - (1) Breakdown of goods and services by type

		(Millions of yen)
Category	Fiscal year ended March 31, 2022 (April 1, 2021 to March 31, 2022)	Fiscal year ended March 31, 2023 (April 1, 2022 to March 31, 2023)
Reagents	52,479	65,925
Instruments	1,518	1,375
CDMO	11,426	8,200
Gene therapy	2,275	2,640
Total	67,699	78,142

Changes in presentation

As a result of review of management segments, reagents and the like at the GMP grade (for production of regenerative medicine products), which were included in "Reagents" previously, are included and listed in "Gene therapy" from the current fiscal year. As a result, the amount of ¥2,126 million, which was included in "Reagents" for the previous fiscal year, has been moved to "Gene therapy."

(2) Breakdown by region

		(Millions of yen)
Region	Fiscal year ended March 31, 2022 (April 1, 2021 to March 31, 2022)	Fiscal year ended March 31, 2023 (April 1, 2022 to March 31, 2023)
Japan	34,076	45,667
U.S.	10,186	12,886
China	11,908	10,799
Asia besides Japan/China	6,614	3,546
Europe	4,668	4,949
Other	244	293
Total	67,699	78,142

2. Information that is the basis for understanding revenue from contracts with customers

Information that is the basis for understanding revenue from contracts with customers is as written in "Significant matters for preparing consolidated financial statements, 4. Accounting policies, (5) Standards for booking important revenue and expenses."

- 3. Relationship with fulfillment of performance obligations based on contracts with customers and cash flow generated from said contracts, as well as information related to revenue amount and period expected to be recognized from following fiscal year from contracts with customers existing at the end of the current fiscal year
 - (1) Balance, etc., of contract assets and contract liabilities

Contract assets and liabilities of the Company and consolidated subsidiaries have been omitted because they are not significant to the balance and no major changes have occurred. Also, there is no significant revenue from performance obligations fulfilled (or partially fulfilled) in past fiscal years that is recognized in the current fiscal year.

Due to a lack of monetary significance, contract assets are included in "Accounts receivable - trade" and contract liabilities are included in "Other" in "Current liabilities" on the consolidated balance sheet.

(2) Transaction price allocated to the remaining performance obligations

The Company and its consolidated subsidiaries apply a practical expedient for notes on transaction price allocated to the remaining performance obligations. Contracts with one year or less contract period initially forecast are not included in the notes.

Unsatisfied (or partially unsatisfied) performance obligations are ¥1,926 million at the end of the previous fiscal year. Such performance obligations are entrusted, and the Company expects approximately 80% to be recognized as revenue within one year of the closing date and approximately the remaining 20% to be recognized as revenue subsequently thereafter.

Unsatisfied (or partially unsatisfied) performance obligations are ± 770 million at the end of the current fiscal year. Such performance obligations are entrusted, and the Company expects approximately 70% to be recognized as revenue within one year of the closing date and approximately the remaining 30% to be recognized as revenue subsequently thereafter.

Segment information, etc.

Segment information

The Group has omitted this entry because it is a single segment.

Related information

Fiscal year ended March 31, 2022 (April 1, 2021 to March 31, 2022)

1. Information for products and services

The Group has omitted this entry because it is a single segment.

- 2. Information by region
 - (1) Net sales

(Millions of yen)

Japan	U.S.	China	Asia besides Japan/China	Europe	Other	Total
34,076	10,186	11,908	6,614	4,668	244	67,699

(2) Property, plant and equipment

				(Millions of yen)
Japan	U.S.	China	Asia besides Japan/China	Europe	Total
23,246	10,013	2,681	208	246	36,395

3. Information about each major customer

Of revenue from external customers, net sales from a specific customer does not account for 10% or more of net sales on consolidated statement of income.

Fiscal year ended March 31, 2023 (April 1, 2022 to March 31, 2023)

1. Information for products and services

The Group has omitted this entry because it is a single segment.

- 2. Information by region
 - (1) Net sales

|--|

						(initiation of je
Japan	U.S.	China	Asia besides Japan/China	Europe	Other	Total
45,667	12,886	10,799	3,546	4,949	293	78,142

(2) Property, plant and equipment

				((Millions of yen)
Japan	U.S.	China	Asia besides Japan/China	Europe	Total
26,175	11,409	2,893	203	274	40,956

3. Information about each major customer

	(Millions of yen)
Customer name or Name	Net sales
Ministry of Health, Labour and Welfare	15,001

Note: The related segment name has been omitted because the Group is a single segment.

Impairment losses of non-current assets for each reporting segment

The Group has omitted this entry because it is a single segment.

Amortization of goodwill and unamortized balance for each reporting segment

The Group has omitted this entry because it is a single segment.

Gains on negative goodwill for each reporting segment

Not applicable.

Related parties

1. Transactions with related parties

Transactions between company submitting consolidated financial statement and related parties

Fiscal year ended March 31, 2022

Not applicable.

Fiscal year ended March 31, 2023

Not applicable.

2. Notes related to parent company or important affiliates

The parent company of the Company is Takara Holdings Inc. (Prime Market, TSE).

Per share information

		Fiscal year ended March 31, 2023 (April 1, 2022 to March 31, 2023)
Net assets per share	¥796.18	¥931.93
Earnings per share	¥164.84	¥132.97

Notes: 1. Information on diluted earnings per share is omitted due to an absence of dilutive shares.
 2. Basis for calculating earnings per share is as follows.

	Fiscal year ended March 31, 2022 (April 1, 2021 to March 31, 2022)	Fiscal year ended March 31, 2023 (April 1, 2022 to March 31, 2023)
Earnings per share		
Profit attributable to owners of parent (Millions of yen)	19,849	16,012
Amount not attributable to common shareholders (Millions of yen)	_	_
Profit attributable to owners of parent for common shares (Millions of yen)	19,849	16,012
Average number of common shares during the year (Thousands of shares)	120,415	120,415

Significant subsequent events

Not applicable.

(vi) Consolidated supplementary schedule

Bonds payable schedule

Not applicable.

Borrowings schedule

Category	Balance at beginning of period (Millions of yen)	Balance at end of period (Millions of yen)	Average interest rate (%)	Due
Lease liabilities due within one year	137	151	3.5	_
Lease liabilities (excluding those due within one year)	910	821	3.5	2024-2035
Total	1,047	972	_	_

Notes: 1. Average interest rate is the average rate for the outstanding balances at the end of the period that exclude lease liabilities recorded at the amount before deducting amount equivalent to interests included in the total lease amount.

2. The planned return of lease liabilities (excluding those due within one year) for the five years after the final closing day of the consolidated fiscal year is as follows.

	Over one year and	Over two years and	Over three years and	Over four years and
	within two years	within three years	within four years	within five years
	(Millions of yen)	(Millions of yen)	(Millions of yen)	(Millions of yen)
Lease liabilities	129	90	82	81

Asset retirement obligations schedule

The amount of asset retirement obligations as of the beginning and end of the current fiscal year is less than 1/100 of the total amount of liabilities and net assets as of the beginning and end of the current fiscal year, hence the description is omitted in accordance with Article 92-2 of the Ordinance on Terminology, Forms, and Preparation Methods of Consolidated Financial Statements.

(2) Other

(i) Quarterly information for the fiscal year ended March 31, 2023

(Cumulative period)	Q1	Q2	Q3	FY2023
Net sales (Millions of yen)	14,102	32,587	60,206	78,142
Profit before income taxes (Millions of yen)	5,479	11,831	20,318	21,224
Profit attributable to owners of parent (Millions of yen)	3,907	8,538	14,595	16,012
Earnings per share (Yen)	32.45	70.91	121.21	132.97

(Accounting period)	Q1	Q2	Q3	Q4
Earnings per share (Yen)	32.45	38.45	50.30	11.77

(ii) Status after closing date

Not applicable.

(iii) Legal action

As of the submission date of the Annual Securities Report, there is no significant legal action against the Group.

2. Non-consolidated financial statements, etc.

(1) Non-consolidated financial statements

(i) Non-consolidated balance sheet

(Millions of yen)

	As of March 31, 2022	As of March 31, 2023
ssets		
Current assets		
Cash and deposits	11,573	38,592
Notes receivable - trade	466	244
Electronically recorded monetary claims - operating	1,231	984
Accounts receivable - trade	14,373	8,439
Merchandise and finished goods	16,965	3,139
Work in process	998	733
Raw materials and supplies	1,649	1,479
Prepaid expenses	240	209
Short-term loans receivable from subsidiaries and associates	734	-
Other	1,627	907
Allowance for doubtful accounts	(1)	(0
Total current assets	49,859	54,729
Non-current assets	,	
Property, plant and equipment		
Buildings	*2 9,297	*2 11.431
Structures	590	900
Machinery and equipment	*2 2,374	*2 2,148
Vehicles	*2 0	*2 0
Tools, furniture and fixtures	*2 3,350	*2 3,600
Land	5,687	5,512
Leased assets	631	578
Construction in progress	1,313	2,003
Total property, plant and equipment	23,246	26,175
Intangible assets		
Software	*2 465	*2 402
Other	5	9
Total intangible assets	471	411
Investments and other assets		
Shares of subsidiaries and associates	22,509	22,509
Investments in capital of subsidiaries and associates	3,704	3,704
Deferred tax assets	1,211	699
Other	384	377
Total investments and other assets	27,810	27,290
Total non-current assets	51,527	53,878
Total assets	101,386	108,607

	As of March 31, 2022	As of March 31, 2023
Liabilities		
Current liabilities		
Accounts payable - trade	1,422	1,265
Lease liabilities	48	50
Accounts payable - other	3,496	3,912
Accrued expenses	747	823
Income taxes payable	5,137	315
Advances received	408	1
Deposits received	1,366	1,378
Unearned revenue	44	2
Provision for bonuses	420	476
Other	611	2,395
Total current liabilities	13,703	10,621
Non-current liabilities		
Lease liabilities	669	619
Provision for retirement benefits	575	597
Asset retirement obligations	177	178
Other	56	46
Total non-current liabilities	1,479	1,442
Total liabilities	15,182	12,063
Net assets		
Shareholders' equity		
Share capital	14,965	14,965
Capital surplus		
Legal capital surplus	32,893	32,893
Total capital surplus	32,893	32,893
Retained earnings		
Other retained earnings		
Retained earnings brought forward	38,344	48,684
Total retained earnings	38,344	48,684
Total shareholders' equity	86,204	96,544
Total net assets	86,204	96,544
Total liabilities and net assets	101,386	108,607

(ii) Non-consolidated statements of income

(Millions of yen)

	Fiscal year ended March 31, 2022	Fiscal year ended March 31, 2023
Net sales	50,398	57,280
Cost of sales	16,520	28,686
Gross profit	33,878	28,593
Selling, general and administrative expenses	*2 11,946	*2 14,040
Operating profit	21,931	14,553
Non-operating income	· · · · · · · · · · · · · · · · · · ·	· · · · · · · · · · · · · · · · · · ·
Interest and dividend income	3,761	2,956
Rental income from real estate	48	50
Other	79	38
Total non-operating income	3,888	3,044
Non-operating expenses		
Interest expenses	23	22
Foreign exchange losses	702	105
Rental expenses on real estate	23	25
Other	7	1
Total non-operating expenses	757	154
 Ordinary profit	25,063	17,444
Extraordinary income		
Gain on sale of non-current assets	3	250
Insurance claim income	_	*3 678
National subsidies	*4 4,470	-
Total extraordinary income	4,473	929
Extraordinary losses		
Loss on sale and retirement of non-current assets	151	337
Loss on tax purpose reduction entry of non-current assets	*4 4,470	-
Loss on valuation of inventories	*5 589	-
Other	-	39
Total extraordinary losses	5,211	377
Profit before income taxes	24,326	17,995
Income taxes - current	6,476	3,169
Income taxes - deferred	(635)	512
Total income taxes	5,840	3,681
 Profit	18,485	14,313

Manufacturing cost statements

			Fiscal year ended March 31, 2022 (April 1, 2021 to March 31, 2022)		Fiscal year ended March 31, 2023 (April 1, 2022 to March 31, 2023)	
	Category	Notes number	Amount (Millions of yen)	Composition ratio (%)	Amount (Millions of yen)	Composition ratio (%)
I.	Materials costs		4,579	57.8	2,958	44.9
II.	Labor costs		1,387	17.5	1,409	21.4
III.	Expenses	*1	1,956	24.7	2,227	33.8
	Total manufacturing costs for the period		7,923	100.0	6,595	100.0
	Work in process at beginning of the period		1,027		998	
	Total		8,951		7,593	
	Work in process at end of the period		998		733	
	Transfer to other account		56		(56)	
	Cost of products manufactured		7,896		6,916	

Cost calculation method

The method of cost calculation applies the appropriate cost calculation method based on manufacturing method of product, such as total annual cost amount by process based on actual costs.

Note: *1. Breakdown of major items are as follows.	ows.
--	------

		(Millions of yen)
Items	Fiscal year ended March 31, 2022 (April 1, 2021 to March 31, 2022)	Fiscal year ended March 31, 2023 (April 1, 2022 to March 31, 2023)
Depreciation	988	700
Repair expenses	525	368
Outsourcing fees	192	174
Taxes	53	42

(iii) Non-consolidated statements of changes in shareholders' equity

Fiscal year ended March 31, 2022

					(Millions of yen)
		Sharehold	lers' equity		
		Capital surplus	Retained earnings		
	Share capital	Legal capital surplus	Other retained earnings Retained earnings brought forward	Total shareholders' equity	Total net assets
Balance at beginning of period	14,965	32,893	21,786	69,645	69,645
Changes during period					
Dividends of surplus			(1,926)	(1,926)	(1,926)
Profit			18,485	18,485	18,485
Net changes in items other than shareholders' equity					_
Total changes during period	_	-	16,558	16,558	16,558
Balance at end of period	14,965	32,893	38,344	86,204	86,204

Fiscal year ended March 31, 2023

					(Millions of yen)
		Shareholders' equity			
		Capital surplus	Retained earnings		
	Share capital	Legal capital surplus	Other retained earnings Retained earnings brought forward	Total shareholders' equity	Total net assets
Balance at beginning of period	14,965	32,893	38,344	86,204	86,204
Changes during period					
Dividends of surplus			(3,973)	(3,973)	(3,973)
Profit			14,313	14,313	14,313
Net changes in items other than shareholders' equity					_
Total changes during period	-	-	10,340	10,340	10,340
Balance at end of period	14,965	32,893	48,684	96,544	96,544

Notes to non-consolidated financial statements

Significant accounting policies

1. Valuation basis and methods for assets

(1) Securities

Shares of subsidiaries and associates

Stated at cost determined by the moving-average method

Held-to-maturity securities

Amortized cost method (straight-line method)

Available-for-sale securities

Available-for-sale securities other than stocks, etc., without market value

Fair value method (unrealized gains and losses are recognized in a component of net assets, and costs of securities sold are determined by the moving average method)

Stocks, etc. without market value

Stated at cost determined by the moving-average method

(2) Derivatives

Fair value method

(3) Inventories

Stated at cost determined by the weighted-average method (the carrying amounts in the balance sheet are calculated by the method in which carrying amounts are written down due to a decline in profitability of assets)

2. Depreciation methods for non-current assets

(1) Property, plant and equipment (excludes leased assets)

Straight-line method

(2) Intangible assets (excludes leased assets)

Straight-line method

(3) Leased assets

Leased assets in ownership-transferred finance lease transactions

Uses same method as depreciation method adopted for company-owned fixed assets.

Leased assets in non-ownership-transferred finance lease transactions

Uses straight-line method with settings of useful lives as lease period and residual value as zero.

3. Recognition of reserves

(1) Allowance for doubtful accounts

As a provision for losses arising from bad debts, allowance for doubtful accounts is provided at the amount expected to be uncollectible based on the historical rate of bad debt for general receivables and based on the collectability of the receivables for doubtful accounts.

(2) Provision for bonuses

Provision for bonus payments to employees is provided at the amount of projected future bonus payment to be borne during the current fiscal year.

(3) Provision for retirement benefits

To prepare for payment of retirement benefits to employees, provision for retirement benefits is provided based on the estimated amounts of retirement benefit obligations and plan assets at the end of the fiscal year under review.

In calculation of retirement benefit obligations, the benefit formula basis is applied to attribute expected retirement benefits to periods up to the end of the fiscal year under review.

Past service cost is amortized on a straight-line basis over a period equal to or less than the average remaining service period of eligible employees (10 years) at the time of occurrence.

Actuarial gains or losses are amortized by the straight-line method from the fiscal year following the fiscal year in which the gains or losses occurred over a period equal to or less than the average remaining service period of eligible employees (10 years) at the time of occurrence in each fiscal year.

4. Standard for booking revenue and expenses

In terms of revenue generated from contracts between the Company and customers, the details of major performance obligations in major businesses and the standard timing of fulfilling performance obligations (and recognizing revenue) are as follows.

The Company will receive the compensation of the transaction within one year of fulfilling performance obligations and significant financing components are not included.

(1) Reagents and Instruments

In the Reagents and Instruments business, the Group primarily manufactures and sells reagents and sells instruments. In terms of product sales to domestic customers, the period between shipping and delivery of the product to the customer is the standard period. Therefore, the Group recognizes revenue at the point of shipping the product to the customer. In terms of product sales to overseas customers, based on trade conditions established primarily in Incoterms, etc., the Group recognizes revenue at the point that the Group delivers the product to the transporting party and is aware the control of product is transferred to the customer.

(2) CDMO

In the CDMO business, the Group is entrusted primarily with services related to regenerative medicine products, gene analysis, and examinations based on short-term contract services. Revenue is recognized at a point in time when control is transferred to customers, primarily over acceptance, receipt, or shipment, depending on the contract.

5. Other significant matters for preparing financial statements

(1) Accounting for retirement benefits

Accounting treatment for unrecognized actuarial gains or losses and unrecognized past service cost for retirement benefits are different from accounting treatment for them in the consolidated financial statements.

(2) Method of hedge accounting

Deferral hedge is adopted in hedge accounting. Appropriation processing is adopted for transactions that meet the requirements for that method in order to hedge foreign currency exchange risks.

Hedging instruments and hedged items

Hedging instrument:	Forward exchange contracts
Hedged items:	Foreign currency-denominated liabilities, corresponding with royalty payments, etc.

Hedge policy

The currency fluctuation risk of a hedged item in the exchange market is hedged within a certain range based on accounting rules for the purpose of mitigating the effect of exchange fluctuations on foreign currency-denominated liabilities.

Method of assessing hedge effectiveness

An exchange contract, a hedging instrument, fixes the cash flows of a hedged item. Therefore, cash flow fluctuations are offset at the start of the hedging and thereafter. As such, the assessment of hedge effectiveness is omitted.

Non-consolidated balance sheet

1 Monetary receivables and monetary liabilities of subsidiaries and affiliates (excluding those presented as separate line items)

	Fiscal year ended March 31, 2022 (March 31, 2022)	Fiscal year ended March 31, 2023 (March 31, 2023)
Short-term monetary receivables	¥1,740 million	¥1,003 million
Short-term monetary liabilities	781	651

*2 Tax purpose reduction entry

The total amount of tax purpose reduction entry that is directly subtracted from non-current assets acquired using national subsidies, etc. is as follows.

	Fiscal year ended March 31, 2022 (March 31, 2022)	Fiscal year ended March 31, 2023 (March 31, 2023)
Buildings	¥1,337 million	¥1,337 million
Machinery and equipment	3,122	3,122
Vehicles	1	1
Tools, furniture and fixtures	524	524
Software	1	1
Total	4,987	4,987

Non-consolidated statements of income

1. Transaction amount with subsidiaries and affiliates

	Fiscal year ended March 31, 2022 (April 1, 2021 to March 31, 2022)Fiscal year ended March 31, 202 (April 1, 2022 to March 31, 2023)	
Net sales	¥16,242 million	¥11,609 million
Purchase of goods	6,140	6,043
Transaction besides operating transactions	188	99

*2 Selling expenses comprised 8% in the previous fiscal year and 5% in the current fiscal year while general and administrative expenses made up 92% in the previous fiscal year and 95% in the current fiscal year.

Major expenses and monetary amount of SG&A expenses

	-	
	Fiscal year ended March 31, 2022 (April 1, 2021 to March 31, 2022)	Fiscal year ended March 31, 2023 (April 1, 2022 to March 31, 2023)
Promotion expenses	¥403 million	¥328 million
Provision of allowance for doubtful accounts	0	(0)
Employees' salaries and bonuses	2,668	2,885
Provision for bonuses	198	217
Retirement benefit expenses	151	154
Depreciation	365	438
Research and development expenses	4,554	6,214
Remuneration/contracting fees	347	508

*3 Insurance claim income

Fiscal year ended March 31, 2023

Low-quality products due to bad weather during the transfer from overseas occurred in the previous fiscal year. The amount of insurance for this damage is booked as "Insurance claim income" in extraordinary income in fiscal year ended March 31, 2023.

*4 National subsidies and loss on tax purpose reduction entry of non-current assets

Fiscal year ended March 31, 2022

The amount of subsidies received is booked as "National subsidies" in extraordinary income. The reduced value entry of non-current assets related to these subsidies, etc. is booked as "Loss on tax purpose reduction entry of non-current assets" in extraordinary losses.

*5 Loss on valuation of inventories

Fiscal year ended March 31, 2022

Low-quality products due to bad weather during the transfer from overseas were scheduled to be disposed of. The resulting incurred losses are recorded as "Loss on valuation of inventories" in extraordinary losses. Also, the Company is insured for damages. However, the amount of insurance compensation received has not been booked because it has not been determined.

Securities

Fiscal year ended March 31, 2022

Fair value of shares of subsidiaries and affiliates are not included because the shares have no market prices.

The amount of the shares of subsidiaries and affiliate without market prices are recorded in the balance sheet as follows.

	(Millions of yen)
Category	Fiscal year ended March 31, 2022
Shares of subsidiaries and associates	22,509
Investments in capital of subsidiaries and associates	3,704

Fiscal year ended March 31, 2023

Fair value of shares of subsidiaries and affiliates are not included because the shares have no market prices.

The amount of the shares of subsidiaries and affiliate without market prices are recorded in the balance sheet as follows.

	(Millions of yen)
Category	Fiscal year ended March 31, 2023
Shares of subsidiaries and associates	22,509
Investments in capital of subsidiaries and associates	3,704

Tax effect accounting

1. Breakdown of deferred tax assets and deferred tax liabilities by major cause

	Fiscal year ended March 31, 2022 (March 31, 2022)	Fiscal year ended March 31, 2023 (March 31, 2023)
Deferred tax assets		
Impairment losses	¥212 million	¥9 million
Provision for bonuses	109	124
Provision for retirement benefits	172	179
Accrued business tax	287	78
Depreciation	101	53
Asset retirement obligations	53	53
Loss on valuation of inventories	275	214
Other	171	99
Deferred tax assets subtotal	1,384	812
Valuation allowance	(70)	(9)
Deferred tax assets total	1,314	802
Deferred tax liabilities	(102)	(103)
Net deferred tax assets (liabilities)	1,211	699

2. Breakdown of major items that cause significant differences between the effective statutory tax rate and income tax rate after applying tax effect accounting

	Fiscal year ended March 31, 2022 (March 31, 2022)	Fiscal year ended March 31, 2023 (March 31, 2023)
Effective statutory tax rate	30.0%	30.0%
(Adjustments)		
Entertainment and other permanently non-deductible expenses	0.0	0.0
Dividend and other permanently non-taxable income	(4.4)	(4.7)
Local tax on per capita basis	0.0	0.0
Foreign tax	1.5	1.7
Changes in valuation allowance	(0.8)	(0.3)
Tax credits on experimentation and research expenses, etc.	(2.8)	(6.6)
Other	0.5	0.3
Income tax rate after applying tax effect accounting	24.0	20.5

Revenue recognition

Information that is the basis for understanding revenue from contracts with customers is omitted here because it is the same as the information in "Significant accounting policies, 4. Standard for booking revenue and expenses."

Significant subsequent events

Not applicable.

(iv) Supplementary statements

Detailed schedule of property, plant and equipment and others

						(N	Aillions of yen)
Category	Type of assets	Balance at beginning of period	Increase during the period	Decrease during the period	Depreciation during the period	Balance at end of period	Accumulated depreciation
	Buildings	9,297	(Note 1) 2,768	7	627	11,431	3,700
	Structures	590	(Note 1) 374	1	63	900	375
	Machinery and equipment	2,374	256	0	483	2,148	2,733
	Vehicles	0	-	0	0	0	3
Property, plant and equipment	Tools, furniture and fixtures	3,350	(Note 1) 1,566	225	1,090	3,600	5,433
	Land	5,687	-	174	-	5,512	-
	Leased assets	631	-	-	52	578	178
	Construction in progress	1,313	(Note 2) 1,509	(Note 3) 819	_	2,003	_
	Total	23,246	(Notes 1 and 2) 6,476	1,228	2,318	26,175	12,424
	Software	465	89	_	152	402	-
Intangible assets	Other	5	5		1	9	_
	Total	471	94	-	154	411	-

Notes: 1. It is ¥2,282 million mainly for administration building.

2. The increase during the period for construction in progress is mainly due to ¥1,022 million for introduction of plant for mass production of vector for gene therapies.

3. The decrease during the period for construction in progress is mainly due to the reclassification of ¥728 million to the administration building account from the construction in progress.

Detailed schedule of allowances

				(Millions of yen)
Category	Balance at beginning of period	Increase during the period	Decrease during the period	Balance at end of period
Allowance for doubtful accounts	1	0	1	0
Provision for bonuses	420	476	420	476
Provision for retirement benefits	575	111	89	597

(2) Components of major assets and liabilities

This information has been omitted, as the consolidated financial statements have been prepared.

- (3) Other
 - (i) Status after closing date

Not applicable.

(ii) Legal action

As of the submission of the Annual Securities Report, there is no significant legal action against the Company.

Fiscal year	From April 1 to March 31
Annual General Meeting of Shareholders	June
Record date	March 31
Record dates for dividends of surplus	September 30 March 31
Number of shares per share unit	100 shares
Purchase of shares less than one unit Office for handling business	 (Handling of shares less than one unit recorded at special account) 1-3-3 Marunouchi, Chiyoda-ku, Tokyo Securities Agent Department, Head Office, Mizuho Trust & Banking Co., Ltd. (Handling of shares less than one unit recorded at transfer account other than special account) Account management institution that opened transfer account (Securities company, etc.)
Shareholder register administrator	(Shareholder register administrator and special account management institution) 1-3-3 Marunouchi, Chiyoda-ku, Tokyo Mizuho Trust & Banking Co., Ltd.
Handling charge for purchase	No charge
Method of public notice	Electronic public notice will be made. However, if it is impossible to publish public notices electronically because of an accident or other unavoidable circumstances, the public notices shall be made by publication in the Nihon Keizai Shimbun. Electronic posting location: https://www.takara-bio.co.jp (Company homepage)
Special benefits for shareholders	Not applicable.

VI. Overview of operational procedures for shares of the reporting company

VII. Reference information for reporting company

1. Information on parent company of reporting company

The Company has no parent company, etc. as stipulated by Article 24-7, paragraph 1 of the Financial Instruments and Exchange Act.

2. Other reference information

The Company has submitted the following documents between the beginning of the current fiscal year and the date of submission of the Annual Securities Report.

(1) Annual Securities Report, attached documents, and confirmation documents

Submitted for the 20th fiscal year (April 1, 2021 to March 31, 2022) to the Director-General of the Kanto Local Finance Bureau on June 29, 2022.

(2) Internal controls report and attached documents

Submitted to the Director-General of the Kanto Local Finance Bureau on June 29, 2022.

(3) Quarterly reports and confirmation documents

(Q1 of 21st fiscal year) (April 1, 2022 to June 30, 2022) Submitted to the Director-General of the Kanto Local Finance Bureau on August 10, 2022.

(Q2 of 21st fiscal year) (July 1, 2022 to September 30, 2022) Submitted to the Director-General of the Kanto Local Finance Bureau on November 11, 2022.

(Q3 of 21st fiscal year) (October 1, 2022 to December 31, 2022) Submitted to the Director-General of the Kanto Local Finance Bureau on February 10, 2023.

(4) Temporary reports

Submitted to the Director-General of the Kanto Local Finance Bureau on June 30, 2022.

Temporary reports are based on Article 19, paragraph 2, No. 9-2 (Results of exercising voting rights in General Meeting of Shareholders) of the Cabinet Office Order on Disclosure of Corporate Affairs.

(5) Revision report of Annual Securities Report and confirmation report

Submitted for the 19th fiscal year (April 1, 2020 to March 31, 2021) to the Director-General of the Kanto Local Finance Bureau on June 15, 2022.

Submitted for the 19th fiscal year (April 1, 2020 to March 31, 2021) to the Director-General of the Kanto Local Finance Bureau on September 16, 2022.

Submitted for the 20th fiscal year (April 1, 2021 to March 31, 2022) to the Director-General of the Kanto Local Finance Bureau on September 16, 2022.

Part II. Information on insurance company, etc. of reporting company

Not applicable.